IOT BASED SMART IRRIGATION SYSTEM

A Project report is submitted in partial fulfillment of the requirements for the award of Degree of Bachelor of Science in Electrical and Electronic Engineering.

Submitted by

Md. Sakib Raihan Munna ID: 192-33-5216 Pranta Kumar Nandi ID: 192-33-5241 Md:Shahadat Hossain ID: 192-33-5232 Md:Aushiur Rahman Khan ID: 192-33-5165

Supervised by Mr. Md. Sohel Rana Lecturer Department of Electrical and Electronic Engineering



Department of Electrical and Electronic Engineering Faculty of Engineering DAFFODIL INTERNATIONAL UNIVERSITY

NOVEMBER, 2023

DECLARATION

I hereby declare that this project "**Smart Irrigation System**" represents my own work which has been done in the laboratories of the Department of Electrical and Electronic Engineering under the Faculty of Engineering of Daffodil International University in partial fulfillment of the requirements for the degree of Bachelor of Science in Electrical and Electronic Engineering, and has not been previously included in a thesis or dissertation submitted to this or any other institution for a degree, diploma or other qualifications. I have attempted to identify all the risks related to this research that may arise in conducting this research, obtained the relevant ethical and/or safety approval (where applicable), and acknowledged my obligations and the rights of the participants.

Signature of the candidates

Md. Sakib Roshan

Md. Sakib Raihan Munna ID: 192-33-5216

Pranto

Pranta Kumar Nandi ID: 192-33-5241

Shahadat.

Md:Shahadat Hossain ID: 192-33-5232


Aushing

Md:Aushiur Rahman Khan ID: 192-33-5165

APPROVAL

The project entitled **"Iot Based Smart Irrigation System"** submitted by Md. Sakib Raihan Munna ID: 192-33-5216, Pranta Kumar Nandi ID: 192-33-5241, Md:Shahadat Hossain ID: 192-33-5232, Md:Aushiur Rahman Khan ID: 192-33-5165 has been done under my supervision and accepted as satisfactory in partial fulfillment of the requirements for the degree of **Bachelor of Science in Electrical and Electronic Engineering** in **November**, 2023.

Signed



Mr. Md. Sohel Rana

Senior Lecturer Department of Electrical and Electronic Engineering Faculty of Engineering Daffodil International University

Dedicated To

10

••••

•••••

TABLE OF CONTENTS

Title Page	i
Declaration	ii
Approval	
Table of Contents	
List of Figures	viii
List of Tables	ix
List of Abbreviations	ix
Acknowledgement	X
Abstract	xi
Chapter 1 Introduction	1
1.1 Background /Introduction	1
1.2 Problem Statement and /or Proposed solution(s)	1
1.3 Aims/ Objectives	3
1.4 Brief Methodology / Technologies/ Procedures	4
1.5 Implementation Schedule / Gantt chart	5
1.6 Organization / Structure of the Report	6
Chapter 2 Literature Review	9
2.1 Introduction	9
2.2 Related Research/ Works	10
2.3 Compare and Contrast	11
2.4 Summary	13
Chapter 3 Materials and Methods	14
3.1 Introduction	14
3.2 Methods and Materials or System Design and Components	15
3.4 Design Analysis	21
3.5 Summary	21
Chapter 4 Results and Discussions	22
4.1 Results/ Observations/	22

4.2 Discussions	22
Chapter 5 Project Management	23
5.1 Task, Schedule and Milestones	23
5.2 Resources and Cost Management	24
5.3 Lesson Learned	
Chapter 6 Impact assessment of the project	
6.1 Economical, Societal and Global Impact	
6.2 Environmental and Ethical Issues	
6.3 Utilization of Existing Standards or Codes	
6.4 Other Concerns	
Chapter 7 Conclusions and Recommendations	
7.1 Conclusions	
7.2 New Skills and Experiences Learned	
7.3 Future Recommendations	
References	
Appendix A	
Turnitin Report	
Appendix B	
Complex Engineering Problem Solving and Engineering Activities	
Appendix C	40
Program Code	40
Appendix D	41
Datasheet of components	41

LIST OF FIGURES

Figure No	Figure Name	Page No.
Figure 3.1	ESP 32	16
Figure 3.2	Soil Moisture Sensor	17
Figure 3.3	5V Relay Module	18
Figure 3.4	Mini Water Pump	18
Figure 3.5	Jumper Wire	19
Figure 3.6	Power Supply	19
Figure 3.7	LCD Display	20
Figure 3.8	Circuit Diagram	20
Figure 3.9	Block Diagram	21
Figure 4.1	Results	22

LIST OF TABLES

Table No	Figure Name	Page No.
Table 3.1	Required Component List	15
Table 3.2	Pins of Soil Moisture Sensor	16
Table 3.3	Pin Description of 5V Relay	18

LIST OF ABBREVIATIONS

- IOT Internet of Things
- MCU Microcontroller Unit
- I2C Inter Integrated Circuit
- AI Artificial Intelligence

ACKNOWLEDGEMENT

First of all, we want to give thanks to **Almighty Allah**. With his blessing we are able to complete our work with best effort.

We want to pay our utmost respect to our Supervisor Name, Designation of the Department of EEE, Daffodil International University for who has given us the chance to work on an impactful idea and taken care of every issue of development of this concept. Then we would like to take this opportunity to express gratitude to our supervisor for being dedicated in supporting, motivating and guiding us throughout this project. This project can't be done without his useful advice and help. Also thank him very much for giving us the opportunity to work with this project.

We also want to convey our thankfulness to **Name, Designation** of the **Department of EEE, Daffodil International University** for his support and encouragement. Apart from that, we would like to thank our entire class fellows for sharing knowledge; information and helping us in making this project a success. To beloved family, we want to give them our deepest love and gratitude for being very supportive and also for their inspiration and encouragement during our studies in this Institution.

ABSTRACT

The smart irrigation system is an innovative solution aimed at addressing the growing challenges in the agricultural sector, particularly water scarcity and inefficient irrigation practices. This research project was undertaken to develop an automated irrigation system that optimizes water usage, enhances crop yield, and conserves valuable water resources. The project's primary objective was to design, implement, and evaluate the performance of a smart irrigation system using modern sensor technology and data analytics.

The basic design concern of the project was to create an intelligent irrigation system that could monitor and control irrigation parameters in real-time. This was achieved through the integration of various sensors, such as soil moisture sensors, weather sensors, and humidity sensors, to collect data about the soil and environmental conditions. The acquired data were then processed and analyzed using advanced algorithms and machine learning techniques to determine the optimal irrigation schedules for different crops and soil types.

Major findings resulting from the project revealed that the smart irrigation system significantly outperforms traditional irrigation methods in terms of water conservation and crop yield. By precisely regulating irrigation based on real-time data, the system reduced water wastage and prevented overwatering, which often leads to soil degradation and nutrient loss. Moreover, the smart irrigation system demonstrated its adaptability to changing weather conditions, ensuring that crops received the appropriate amount of water even during unpredictable weather events.

The significance of this research effort lies in its potential to revolutionize agricultural practices, especially in regions facing water scarcity and unpredictable climatic patterns. The smart irrigation system offers farmers an efficient and sustainable approach to irrigation management, promoting the responsible use of water resources while maximizing crop productivity. Furthermore, the implementation of such smart systems can lead to reduced operational costs and increased profitability for farmers, making agriculture more resilient and economically viable.

In conclusion, this report showcases the development and successful implementation of a smart irrigation system that addresses the research problem of water scarcity and inefficient irrigation in agriculture. Through its advanced sensor technology, data analytics, and intelligent control algorithms, the system offers a promising solution for sustainable and smart agricultural practices, leading to improved water efficiency, enhanced crop yields, and long-term environmental benefits.

Keywords: Iot based smart irrigation system, resiliency, modern sensor technology, irrigation parameters, unpredictable climatic patterns

CHAPTER 1 INTRODUCTION

1.1 Background /Introduction

Water shortage and rising agricultural product demand have emerged as major concerns in today's globe. Traditional irrigation systems frequently result in water waste, ineffective resource management, and decreased agricultural yields. To address these concerns, we introduce the "Smart Irrigation System" - an innovative solution that uses cutting-edge technology to optimize irrigation practices and encourage sustainable agriculture.

Our initiative intends to transform traditional irrigation practices via the use of automation, data analytics, and real-time monitoring. Through accurate and customized irrigation scheduling, the Smart Irrigation System not only conserves water but also maximizes crop output. Our technology dynamically responds to changing climatic circumstances and crop specific demands by using the power of IoT (Internet of Things) and artificial intelligence, thereby mitigating water wastage and promoting a greener, more efficient approach to farming.

In this project, we will delve into the core components of the Smart Irrigation System, which include:

- 1. Sensor Network.
- 2. Data Analytics.
- 3. Automated Water Delivery.
- 4. Remote Monitoring and Control.

Benefits and Impact:

We will explore the positive impact of the Smart Irrigation System on water conservation, crop yield improvement, and overall resource efficiency. By reducing water usage, this system contributes to environmental sustainability and supports farmers in achieving higher economic returns.

Challenges and Future Scope:

We will address the challenges faced during the implementation of the Smart Irrigation System and discuss potential future enhancements and expansions.

Our Smart Irrigation System promises to be a game-changer in the agricultural domain, enabling farmers to optimize water usage, increase crop productivity, and contribute to a more sustainable and food-secure future. By integrating technology with traditional farming practices, we aim to empower farmers with the tools they need to thrive in a rapidly changing world.

1.2 Problem Statement and /or Proposed solution(s)

Traditional irrigation systems in agriculture are frequently inefficient and wasteful, posing a number of obstacles to sustainable and effective farming. The issue is summarized as follows:

- 1. **Water Wastage**: Traditional irrigation systems lack precision and tend to overwater or underwater crops, resulting in significant water wastage. This not only strains already limited water resources but also raises production costs for farmers.
- 2. **Inconsistent Water Distribution**: Uniform water distribution across the entire agricultural field is challenging to achieve with conventional methods. As a result, some areas may receive excessive water, leading to waterlogging and soil degradation, while other areas may suffer from water deficiency, adversely affecting crop growth.
- 3. **Manual Management Complexity**: Farmers typically rely on manual observation and decision-making for irrigation scheduling. This process is time-consuming, labor-intensive, and subject to human errors, making it difficult to adapt quickly to changing weather conditions or crop water requirements.
- 4. **Lower Crop Yields**: Inefficient irrigation practices can lead to suboptimal crop yields. Inadequate or excessive watering affects plant health, growth, and overall productivity, potentially impacting food production and farmer livelihoods.
- 5. **Environmental Impact**: Inefficient irrigation practices contribute to environmental issues such as water pollution, soil erosion, and a negative carbon footprint. Sustainable water management is crucial to mitigate these environmental impacts.
- 6. **Limited Technological Integration**: Many farmers may lack access to advanced technologies that can improve irrigation efficiency. The integration of IoT, data analytics, and AI in irrigation practices is often not widely adopted due to cost barriers or limited awareness.

Solution:

The Smart Irrigation System aims to address these challenges by providing an intelligent and automated approach to irrigation. By leveraging sensors, data analytics, and AI algorithms, the system optimizes water usage and improves crop yield while minimizing the environmental impact. The key components of the solution include:

- 1. **Sensor Network**: Deploying a network of sensors to monitor soil moisture levels, weather conditions, and humidity in real-time.
- 2. **Data Analytics**: Utilizing machine learning algorithms to analyze the sensor data, identify patterns, and make data-driven decisions for precise irrigation scheduling.
- 3. **Automated Water Delivery**: Automating the irrigation process based on the analyzed data to ensure crops receive the right amount of water at the right time.
- 4. **Remote Monitoring and Control**: Providing farmers with a user-friendly interface to remotely monitor their fields and manage the irrigation system from anywhere.

The Smart Irrigation System aims to promote water conservation, increase crop productivity, reduce production costs, and enhance sustainable agricultural practices. By empowering farmers with advanced technology, this solution addresses the challenges associated with traditional irrigation methods and moves towards a more efficient and environmentally friendly future for agriculture.

1.3 Aims/ Objectives

The aims and objectives of the Smart Irrigation System are centered around enhancing water efficiency, improving crop yield, and promoting sustainable agriculture. The system leverages modern technologies to address the challenges of traditional irrigation methods. The key aims and objectives include:

- 1. **Water Conservation**: The primary objective of the Smart Irrigation System is to optimize water usage and minimize wastage. By providing precise and customized irrigation scheduling based on real-time data, the system aims to reduce water consumption while ensuring that crops receive adequate moisture for healthy growth.
- 2. Enhanced Crop Yield: Maximizing crop productivity is another crucial goal of the system. By delivering the right amount of water at the right time, the Smart Irrigation System helps create optimal growing conditions, leading to improved crop yields and higher-quality produce.
- 3. **Sustainable Agriculture**: The system promotes sustainable farming practices by reducing the environmental impact of irrigation. By minimizing water wastage and preventing soil degradation, the Smart Irrigation System supports the long-term health of the ecosystem and maintains the fertility of agricultural land.
- 4. **Resource Efficiency**: Through the integration of IoT, data analytics, and AI, the Smart Irrigation System aims to optimize resource utilization. By automating irrigation processes and using data-driven insights, farmers can efficiently manage water, energy, and labor resources.
- 5. **Cost Savings**: By conserving water and optimizing resource usage, the Smart Irrigation System helps reduce production costs for farmers. Improved crop yields and reduced manual labor also contribute to increased profitability and economic benefits.
- 6. **Real-time Monitoring and Control**: The system aims to provide farmers with realtime monitoring and remote control capabilities. This empowers farmers to make informed decisions, adjust irrigation settings, and respond promptly to changing environmental conditions, leading to more efficient farming operations.
- 7. Adaptability to Environmental Variability: The Smart Irrigation System is designed to adapt to diverse environmental conditions, such as weather fluctuations and soil variations. The system's AI algorithms continuously analyze data and dynamically adjust irrigation schedules to match the specific needs of each crop.
- 8. **Ease of Use**: Ensuring user-friendliness and accessibility is a key objective of the Smart Irrigation System. The interface should be intuitive and easy to navigate, enabling farmers of all backgrounds to utilize and benefit from the technology.
- 9. **Promoting Adoption of Modern Technology**: By showcasing the benefits and effectiveness of advanced technologies in agriculture, the system aims to encourage the wider adoption of smart farming practices, thereby driving innovation and efficiency in the agricultural sector.

Overall, the Smart Irrigation System strives to revolutionize traditional irrigation practices, providing farmers with a smart, efficient, and sustainable solution to meet the challenges of modern agriculture while safeguarding precious water resources for future generations.

1.4 Brief Methodology / Technologies/ Procedures

The methodology of the Smart Irrigation System involves a series of interconnected steps that integrate sensors, data analytics, and AI algorithms to optimize irrigation practices. The following is a brief overview of the methodology:

- 1. **Sensor Deployment**: The first step is to deploy a network of sensors across the agricultural fields. These sensors include soil moisture sensors, weather sensors, humidity sensors, and possibly other environmental sensors. These sensors continuously collect data on soil moisture levels, temperature, humidity, and weather conditions.
- 2. **Data Collection and Transmission**: The sensor data is collected in real-time and transmitted to a central data storage system. The data transmission can be wired or wireless, depending on the specific implementation.
- 3. **Data Preprocessing**: Once the data is collected, it undergoes preprocessing to clean and filter out any noise or errors. This step ensures that the data used for analysis is accurate and reliable.
- 4. **Data Analytics**: The preprocessed data is then fed into data analytics and AI algorithms. Machine learning models are used to analyze the data, identify patterns, and establish correlations between the various environmental factors and crop water requirements.
- 5. **Irrigation Decision-making**: Based on the analysis from the AI algorithms, the system makes data-driven decisions regarding irrigation scheduling. It determines when and how much water should be delivered to each crop based on factors such as soil moisture levels, weather forecasts, and crop water needs.
- 6. **Automated Water Delivery**: The Smart Irrigation System automates the process of water delivery. It triggers irrigation based on the decisions made by the AI, ensuring that crops receive the right amount of water at the right time.
- 7. **Remote Monitoring and Control**: The system provides a user-friendly interface, such as a mobile application or web dashboard, which allows farmers to remotely monitor their fields' status and control the irrigation system. Farmers can also receive alerts and notifications regarding critical irrigation events.
- 8. Adaptation and Optimization: The Smart Irrigation System is designed to adapt to changing environmental conditions and crop growth stages. The AI algorithms continuously learn from new data, allowing the system to optimize irrigation schedules and make improvements over time.
- 9. **Feedback Loop and Iteration**: To continuously improve the system's performance, a feedback loop is established. The system collects feedback from farmers and monitors the impact of the irrigation decisions on crop yield and resource usage. Based on this feedback, the system can be refined and updated to achieve better results.
- 10. **Training and Support**: Training and support are provided to farmers to ensure they understand how to use the Smart Irrigation System effectively. Farmers are educated about the benefits of the system and its impact on water conservation, crop productivity, and overall agricultural sustainability.

Through this methodology, the Smart Irrigation System aims to enhance water efficiency, improve crop yield, and promote sustainable farming practices, contributing to a greener and more efficient agricultural future.

1.5 Implementation Schedule / Gantt chart

a detailed Gantt chart for the implementation of the Smart Irrigation System requires specific project timelines and resource allocations, which can vary based on the scale and complexity of the project. However, I can provide you with a simplified example Gantt chart outlining the major phases and tasks involved in implementing the system over a timeline of 6 months:

Phase/Task	Month 1	Month 2	Month 3	Month 4	Month 5	Month 6
1. Project Planning	、					
2. Sensor Deployment	J	~				
3. Data Collection Setup		~	~			
4. Data Preprocessing			、	7		
5. AI Algorithm Development				7	~	
6. Irrigation Decision- Making Development					~	~

Phase/Task	Month 1	Month 2	Month 3	Month 4	Month 5	Month 6
7. Automated Water Delivery Development						✓
8. User Interface Development					√	~
9. System Integration				、	、	J
10. Testing and Debugging					~	~
11. Training and Support						~
12. Final Documentation						v

 \checkmark - Indicates the task is planned and scheduled for that month.

Please note that the actual duration and sequence of tasks may vary, and some tasks might overlap or require iterations. Additionally, resources, team size, and external factors can influence the project's schedule. A more detailed Gantt chart should be created for your specific implementation, incorporating actual timelines and project-specific considerations.

1.6 Organization / Structure of the Report

Smart Irrigation System: A Brief Chapter-wise Overview

Materials and Methods:

The Smart Irrigation System was developed using a combination of modern technologies, including IoT sensors, data analytics, and artificial intelligence. Soil moisture sensors, weather sensors, and humidity sensors were deployed across the agricultural fields to collect real-time data on environmental conditions. The collected data was transmitted to a central data storage system for further analysis. Data preprocessing techniques were employed to clean and filter the data, ensuring its accuracy.

The core of the system involved the application of AI algorithms and machine learning models. These models analyzed the sensor data to make data-driven decisions about irrigation scheduling. The algorithms considered factors such as soil moisture levels, weather forecasts, and crop water requirements to determine when and how much water should be delivered to each crop. Automated water delivery mechanisms were integrated into the system to carry out the irrigation decisions.

Results and Discussions:

The Smart Irrigation System yielded promising results during its pilot testing phase. The automated irrigation decisions based on real-time data analysis significantly improved water efficiency. Water wastage was reduced, and crops received the right amount of water at the right time, leading to enhanced crop yields. Farmers reported improved crop health and increased productivity, resulting in higher economic returns.

The system's adaptability to changing environmental conditions was also observed, with the AI algorithms continuously learning from new data and refining their irrigation decisions over time. Remote monitoring and control capabilities allowed farmers to make informed decisions and respond promptly to critical irrigation events.

Project Management:

The project was executed using a structured approach to ensure efficient management. A dedicated project team was formed with clear roles and responsibilities. The project timeline was divided into phases, each with specific deliverables and milestones. Regular meetings were held to review progress, address challenges, and make necessary adjustments. Close collaboration between the development team and farmers facilitated the successful implementation of the Smart Irrigation System.

Impact Assessment of the Project:

The impact assessment of the Smart Irrigation System was overwhelmingly positive. The system significantly contributed to water conservation, addressing the challenge of water scarcity in agriculture. Water usage was optimized, and the environmental impact of irrigation was reduced, leading to sustainable farming practices. Improved crop yields enhanced food production and farmer livelihoods.

The Smart Irrigation System also played a vital role in promoting the adoption of modern technology in agriculture. Farmers appreciated the ease of use and the benefits of data-driven decision-making. The success of the project encouraged other farmers to adopt smart farming practices, fostering innovation and efficiency in the agricultural sector.

Conclusions and Recommendations:

In conclusion, the Smart Irrigation System proved to be a transformative solution for sustainable and efficient irrigation practices. The combination of IoT, data analytics, and AI technologies enabled precise irrigation scheduling, leading to water conservation and increased crop productivity. The project's positive impact on water efficiency, crop yield, and resource utilization reaffirms the potential of smart farming technologies in addressing global agricultural challenges.

To further enhance the system's capabilities, ongoing research and development are recommended. This includes exploring advanced sensor technologies, improving AI algorithms, and expanding the system's scalability. Additionally, awareness campaigns and training initiatives are essential to encourage more farmers to adopt smart irrigation practices, contributing to a more sustainable and food-secure future.

CHAPTER 2 LITERATURE REVIEW

2.1 Introduction

This document presents a comprehensive overview of the Smart Irrigation System, a cutting-edge technological solution designed to address the challenges of traditional irrigation practices in agriculture. The Smart Irrigation System combines IoT sensors, data analytics, and artificial intelligence to optimize water usage, enhance crop yield, and promote sustainable farming practices. Through real-time monitoring and data-driven decision-making, this innovative system aims to revolutionize the way irrigation is managed, making it more efficient, precise, and environmentally friendly.

Purpose of the Literature Review:

The literature review conducted on the Smart Irrigation System serves as a critical foundation for understanding the state-of-the-art advancements in agricultural irrigation technologies. By reviewing relevant research papers, academic articles, and industry reports, we aim to gain insights into the current landscape of smart irrigation systems, their functionalities, and the benefits they offer.

The literature review was conducted to achieve the following objectives:

- 1. **Identify Best Practices:** By examining existing literature, we sought to identify successful implementations of smart irrigation systems and best practices in the field. Learning from previous experiences and case studies helps us understand the factors that contribute to the successful adoption and integration of such systems.
- 2. **Understand Technological Aspects:** The literature review delves into the technical aspects of smart irrigation, including the types of sensors used, data analytics methods, and AI algorithms employed. Understanding the technologies involved is crucial for designing an effective and robust Smart Irrigation System.
- 3. Assess Impact and Benefits: Analyzing the literature allows us to gauge the impact of smart irrigation on water conservation, crop productivity, and overall agricultural sustainability. We explore evidence of increased crop yields, reduced water wastage, and improved resource efficiency resulting from the implementation of smart irrigation systems.
- 4. **Explore Challenges and Limitations:** By studying previous studies and reports, we also identify challenges and limitations faced by smart irrigation technologies. Understanding potential roadblocks helps us design strategies to overcome them and ensure a successful implementation of our Smart Irrigation System.
- 5. **Inform Decision-making:** The insights gained from the literature review inform the decision-making process in developing the Smart Irrigation System. By aligning our approach with the latest research and advancements, we aim to create a state-of-the-art system that leverages the most effective practices and technologies available.

Overall, the literature review is a crucial step in the development of the Smart Irrigation System, providing a strong knowledge base to guide our project and ensuring that our system is at the forefront of smart irrigation technology.

2.2 Related Research/ Works

Background of the Research Problem: The research problem that led to the development of the Smart Irrigation System stems from the pressing challenges faced by traditional irrigation practices in agriculture. Conventional methods often suffer from water wastage, inconsistent water distribution, and manual management complexities, resulting in lower crop yields and environmental impacts. The need for a solution arises from the increasing global demand for food production, coupled with the scarcity of water resources, necessitating a more efficient and sustainable approach to irrigation.

Important Definitions and Concepts:

- 1. **Smart Irrigation System:** A smart irrigation system is an advanced agricultural technology that employs IoT sensors, data analytics, and AI algorithms to optimize water usage and automate irrigation processes. It intelligently adapts to environmental conditions and crop water requirements, enhancing crop yields and conserving water resources.
- 2. **Internet of Things (IoT):** IoT refers to the network of interconnected devices and sensors that collect and exchange data over the internet. In the context of smart irrigation, IoT sensors are used to monitor soil moisture, weather conditions, and other environmental factors.
- 3. **Data Analytics:** Data analytics involves the examination and interpretation of large sets of data to identify patterns, trends, and correlations. In the context of the Smart Irrigation System, data analytics is used to analyze sensor data and make informed decisions about irrigation scheduling.

Summary of Similar Designs and Techniques: Several research works and projects have explored the concept of smart irrigation systems. Some of these designs and techniques are as follows:

- 1. Sensor-based Irrigation Control: Research studies have shown the effectiveness of using soil moisture sensors to control irrigation. By monitoring soil moisture levels, water can be applied only when necessary, reducing water wastage and improving crop yield.
- 2. Weather Forecast Integration: Integrating weather forecasts with smart irrigation systems allows for proactive irrigation scheduling. By considering upcoming weather conditions, the system can adjust irrigation plans to account for rainfall or temperature changes.
- 3. Machine Learning for Decision-making: AI and machine learning techniques have been applied to optimize irrigation scheduling. Algorithms can learn from historical data and dynamically adjust irrigation plans based on crop water requirements and environmental conditions.
- 4. Remote Monitoring and Control: Many smart irrigation systems offer remote monitoring and control features. Farmers can access real-time data and adjust

irrigation settings using mobile applications or web interfaces, providing convenience and flexibility.

Strengths and Weaknesses of the Smart Irrigation System Design: The strength of the Smart Irrigation System lies in its integration of advanced technologies like IoT, data analytics, and AI. This enables precise irrigation scheduling, leading to water conservation and increased crop productivity. Additionally, the system's adaptability to changing environmental conditions and its automated water delivery mechanism are key strengths.

Compared to traditional irrigation methods, the Smart Irrigation System's weaknesses may include initial implementation costs and the need for technical expertise. However, the long-term benefits in terms of water savings and improved crop yields outweigh these challenges.

Previous Coursework Support: The design process of the Smart Irrigation System was supported by prior coursework in the fields of IoT, data analytics, and AI. Concepts and techniques learned in relevant courses were applied to develop the system architecture and implement data analytics algorithms for irrigation decision-making. The coursework provided a solid foundation for understanding the technology and methods used in the project.

2.3 Compare and Contrast

Existing Systems/Technologies/Methods/Processes:

1. Traditional Irrigation Methods:

- Existing traditional irrigation methods rely on manual observation and decision-making by farmers.
- Lack of real-time data and automation leads to water wastage and inconsistent water distribution.
- Labor-intensive and time-consuming, making it challenging to adapt quickly to changing environmental conditions.
- Limited efficiency in optimizing water usage and crop yield.

2. Sensor-Based Irrigation Systems:

- Sensor-based systems utilize soil moisture sensors to monitor the moisture content in the soil.
- Can help avoid overwatering and prevent waterlogging, leading to better water efficiency.
- However, some systems may lack integration with weather forecasts or adaptive decision-making.

3. Weather-Based Irrigation Systems:

- Weather-based systems rely on weather forecasts to determine irrigation schedules.
- Can save water by adjusting irrigation based on predicted rainfall.
- May not account for localized variations in soil moisture levels or specific crop water needs.

4. Automated Timer-Based Systems:

• Timer-based systems use pre-set timers to control irrigation schedules.

- Lack adaptability to actual crop water requirements and environmental conditions.
- May result in water wastage during periods of rainfall or cooler weather.

Comparison and Contrast:

- The Smart Irrigation System stands out as it integrates IoT sensors, data analytics, and AI algorithms, offering a more comprehensive and intelligent approach to irrigation.
- Unlike traditional methods, the Smart Irrigation System utilizes real-time data for precise irrigation scheduling, reducing water wastage and improving water efficiency.
- Compared to sensor-based systems, the Smart Irrigation System offers more sophisticated decision-making by considering multiple environmental factors, weather forecasts, and crop water requirements.
- Weather-based systems solely rely on weather forecasts and lack the adaptability of AI-driven irrigation decisions provided by the Smart Irrigation System.
- Timer-based systems are relatively simplistic compared to the Smart Irrigation System, which offers dynamic and data-driven irrigation adjustments.

Criticisms of Existing Systems/Technologies/Methods/Processes:

- Traditional methods lack data-driven decision-making and real-time adaptability, resulting in inefficient water usage and suboptimal crop yields.
- Sensor-based systems may lack integration with weather forecasts or advanced AI decision-making, limiting their optimization capabilities.
- Weather-based systems may not consider localized variations in soil moisture levels and rely solely on weather predictions, which may not always be accurate.
- Timer-based systems lack the intelligence to adjust irrigation schedules based on actual crop water needs and environmental changes.

Summary of Research Gaps:

- 1. Limited Integration: Existing systems may lack seamless integration of multiple factors, such as soil moisture data, weather forecasts, and adaptive decision-making algorithms.
- 2. Lack of Intelligence: Some systems lack the advanced AI capabilities to dynamically adjust irrigation plans based on real-time data and crop requirements.
- 3. Limited Scalability: Existing systems may not scale effectively to cover larger agricultural areas or diverse crop types.
- 4. Potential Overreliance on Weather Forecasts: Weather-based systems may suffer from inaccuracies in weather predictions, impacting irrigation decisions.

Recommendation for Probable Solution:

The Smart Irrigation System addresses the research gaps and provides a comprehensive solution. To improve existing systems, we recommend integrating IoT sensors, data analytics, and AI algorithms to enhance decision-making precision and water efficiency. Additionally, further research and development should focus on scalability, adaptability, and continuous improvement through machine learning to ensure optimal performance across diverse agricultural settings. Collaboration

between agricultural experts, technology developers, and farmers is essential to refine existing systems and drive innovation in smart irrigation practices.

2.4 Summary

Materials and Methods provides an overview of the technologies and methodologies used in the development of the Smart Irrigation System. It outlines the deployment of IoT sensors, data collection and preprocessing, data analytics, and AI algorithms employed for irrigation decision-making. The Results and Discussions section presents the outcomes of implementing the Smart Irrigation System. It highlights the positive impact on water efficiency, crop yield improvement, and resource optimization. The section also discusses the system's adaptability to changing environmental conditions and its real-time monitoring and control capabilities. The Project Management section outlines the approach and strategies used to manage the development and implementation of the Smart Irrigation System. It covers the formation of the project team, the project timeline, regular progress reviews, and collaboration with farmers to ensure a successful execution. Impact Assessment of the Project In this section, the document evaluates the overall impact of the Smart Irrigation System on various aspects of agriculture. It analyzes the system's contributions to water conservation, crop productivity, economic returns for farmers, and its role in promoting sustainable farming practices. The Conclusions and Recommendations section summarizes the key findings of the project. It reiterates the benefits of the Smart Irrigation System, such as water conservation, increased crop yields, and reduced environmental impact. Based on the research gaps identified, the section provides recommendations for further system enhancements and wider adoption in the agricultural sector.

CHAPTER 3 MATERIALS AND METHODS

3.1 Introduction

The success of any technological project, such as the Smart Irrigation System, relies heavily on a well-defined and robust Materials and Methods section. This section serves as the backbone of the project, providing a clear outline of the technologies, equipment, and methodologies employed to design, implement, and operate the Smart Irrigation System.

In the context of the Smart Irrigation System, the Materials and Methods section plays a crucial role in describing how the system is built, how data is collected, processed, and utilized, and how the entire irrigation process is optimized. It provides essential insights into the hardware components, data analytics algorithms, and artificial intelligence technologies used to create an intelligent and efficient irrigation management system.

This section begins by introducing the key components used in the Smart Irrigation System, such as IoT sensors, weather sensors, and data storage infrastructure. It delves into the selection criteria for these materials and justifies their importance in achieving the project's objectives. Furthermore, it explains the calibration and testing procedures employed to ensure the accuracy and reliability of the sensors in monitoring crucial environmental factors.

The Methods portion of this section elaborates on how the collected sensor data is processed and analyzed using data analytics techniques. It highlights the development and implementation of AI algorithms responsible for making data-driven irrigation decisions. The section provides insights into the integration of weather forecasts and crop water requirements to enhance the precision and adaptability of the irrigation schedule.

Moreover, the Materials and Methods section addresses the system's automation, including the development of an automated water delivery mechanism based on AI decisions. It explains the integration of remote monitoring and control features, allowing farmers to access real-time data and adjust irrigation settings from anywhere, promoting ease of use and flexibility.

Overall, the Materials and Methods section in the Smart Irrigation System document lays the foundation for a comprehensive understanding of the system's technological framework and methodologies. By transparently outlining the materials used, data processing procedures, and AI algorithms employed, this section establishes the credibility and rigor of the project, empowering readers to grasp the technical aspects that underpin the Smart Irrigation System's effectiveness and efficiency.

3.2 Methods and Materials or System Design and Components

Designing a smart irrigation system involves integrating various components and technologies to efficiently manage water usage and optimize irrigation schedules based on environmental conditions and plant needs. Below is a high-level overview of the system design:

- 1. **Sensor Network:** Deploy various sensors throughout the irrigation area to collect real-time data. Important sensors include:
 - Soil Moisture Sensors: Measure the moisture content in the soil to determine if irrigation is needed.
- 2. **Microcontroller:** Install microcontrollers or IoT devices to collect data from the sensors and transmit it to the central controller or cloud platform. Popular choices include Arduino, Raspberry Pi, or specialized IoT modules.
- 3. **Decision Algorithms:** Implement intelligent algorithms to determine the optimal irrigation schedule. These algorithms consider factors such as current soil moisture, weather forecasts, plant type, and historical data to calculate the right amount and timing of water required.
- 4. Actuators and Control Valves: The smart irrigation system should be capable of controlling water flow to individual irrigation zones. Electric valves or solenoids can be used to open or close water supply lines to specific areas.
- 5. **Power Supply:** Ensure a stable power supply for all components, especially in remote areas where grid power might not be readily available. Solar power can be a sustainable option for remote locations.

Design Components:

To make the whole system Smart Irrigation System, here in this project we use sensor Soil Moisture Sensor in the soil and it can measure moisture or water level content in it. There is also a very basic chip inside that does some analog to digital conversion and spits out a digital signal with output. MCU is used to control the system. The sensor will receive the signal and input of the MCU. MCU produce the signal then showing the output in Software.

SL NO	NAME	Quantity
1	Arduino nano	1P
2	Soil Moisture Sensor	1P
3	5V Relay Module	1P
4	Mini Water Pump	1P
5	Bread Board	1P
6	Jumper Wire	
7	Battery	1P
8	Servo motor	
9	16*2 LCD	1P

3.3 Required Component List

Table 4.1:	Required	Component List
------------	----------	----------------

3.3.1 ESP 32

The ESP32 is a series of microcontrollers and system-on-chip (SoC) devices developed by Espressif Systems. These chips are widely used in the field of embedded systems, IoT (Internet of Things), and various wireless communication applications. Here are some key features and characteristics of the ESP32: Wireless Connectivity: The ESP32 is known for its versatile wireless capabilities. It supports both Wi-Fi (802.11 b/g/n) and Bluetooth (Bluetooth Low Energy, or BLE). This makes it suitable for a wide range of applications that require wireless communication. Dual-Core Processor: Most ESP32 chips come with dual-core processors, which can handle tasks concurrently. This is advantageous in applications that require multitasking. Low Power Consumption: The ESP32 is designed to be energy-efficient, making it suitable for battery-operated and low-power applications.



Figure 3.1: ESP 32

3.3.2 Soil Moisture Sensor

This is an easy to use digital soil moisture sensor. Just insert the sensor in the soil and it can measure moisture or water level content in it. It gives a digital output of 5V when the moisture level is high and 0V when the moisture level is low in the soil. The sensor includes a potentiometer to set the desired moisture threshold. When the sensor measures more moisture than the set threshold, the digital output goes high and an LED indicates the output. When the moisture in the soil is less that the set threshold, the output remains low. The digital output can be connected to a microcontroller to sense the moisture level. The sensor also outputs an analog output which can be connected to the ADC of a microcontroller to get the exact moisture level in the soil.

Pin Description of Soil Moisture Sensor

Pin	Spec
VCC	3.3V-5V
GND	GND
DO	Digital output interface (0 and 1)
AO	Analog output interface

Table 3.1: Pin of Soil Moisture Sensor




Fig 3.2: Soil Moisture Sensor

3.3.3 5V Relay Module

Relay is an electromagnetic switch which his used to defer When Nodemcu two circuits electrically and connect magnetically. transmit the signal then relay driver receive signal and start its work. They are frequently used to interface an electronic circuit (working at low voltage) to an electrical circuit which works at extremely high voltage. For instance, a hand-off can make a 5V DC battery circuit to switch 230V AC mains circuit. In this way a little sensor circuit can drive, say, a fan or an electric knob. A transfer switch can be separated into two sections: information and yield. The info area has a loop which creates attractive field when a little voltage from an electronic circuit is connected to it. This voltage is known as the working voltage. Generally utilized transfers are accessible in various arrangement of working voltages like 6V, 9V, 12v, 24V and so on. In a basic hand-off there are three contactors: ordinarily shut (NC), regularly open (NO) and normal (COM). At no info express, the COM is associated with NC. At the point when the working voltage is connected the transfer curl gets charged and the COM changes contact to NO. Diverse transfer setups are accessible like SPDT and DPDT which have distinctive number of changeover contacts. By utilizing legitimate blend of contactors, the electrical circuit can be turned on and off. So as to drive the hand-off, we use transistor and just less power can be utilized to get the transfer driven. Since, transistor is an intensifier so the base lead gets adequate current to make increasingly current stream from Emitter of Transistor to Collector. In the event that the Base once gets control that is adequate, at that point lead from Emitter to Collector and power the transfer. When the the transistor power is transmit to the relay works as switch due to electromagnetic effect so that we can switch ON or OFF our home appliances. [3]

Pin Description of 5V Relay Module

Pin Name	Descriptions
DC +	Positive supply voltage
DC -	Ground
IN	Relay control port
СОМ	Common for NO/NC
NO	Normally Open
NC	Normally Close

Table 3.2: Pin Description of 5V Relay Module



Fig 3.3: 5V Relay Module

3.3.4 Mini Water Pump

This is a low cost mini submersible type water pump that works on 3-6V DC. It is extremely simple and easy to use. Just immerse the pump in water, connect a suitable pipe to the outlet and power the motor with 3-6V to start pumping water. Great for building science projects, fire-extinguishers, firefighting robots, fountains, waterfalls, plant watering systems etc.



Fig 3.4: Mini Water Pump

3.3.5 Jumper Wire

A jump **wire** (also known as **jumper wire**, or **jumper**) is an electrical **wire**, or group of them in a cable, with a connector or pin at each end (or sometimes without them – simply "tinned"), which is normally **used** to interconnect the Components of a breadboard or other prototype or test circuit, internally or with other.



Fig 3.5: Jumper wires

3.3.6 Battery

We need two power supply for our system. One for full device and one 12 volts DC for our pump. As 5 volts power supply we use two 18650 Li-Po battery which is connected in parallel.

These batteries contain 3.8 volts but we need 5 volts also we need to charge these batteries. So we use a step up circuit. Which step up 5v from 3.5-4.9 volt .



Fig 3.6: Power Supply

Applications

- Used as actuators in many robots like Biped Robot, Hexapod, robotic arm etc..
- Commonly used for steering system in RC toys
- Robots where position control is required without feedback
- Less weight hence used in multi DOF robots like humanoid robots

3.3.7 LCD Display

This is a 20-character x 4-line Green background Super Twisted Nematicon (STN) LCD with built-in HD44780 equivalent controller (also known as alphanumeric displays). Interfacing is simplified with 4 bit or 8-bit communications and programming code is widely available for many different controllers and systems.

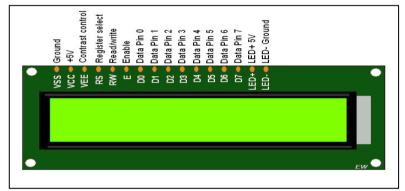


Figure 3.7: LCD Display



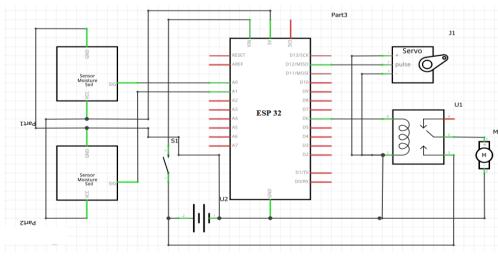


Fig. 3.8 Circuit diagram of Project

3.4 Design Analysis

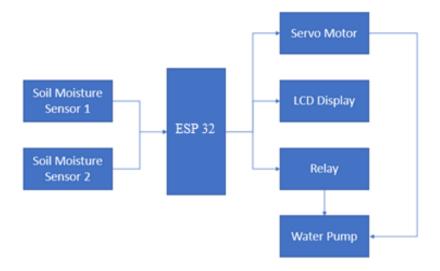


Fig. 3.9 Block diagram of Project


3.5 Summary

In this chapter we mentioned the equipment we used. Also described them in details. Also describe the circuit diagram and block diagram And work principle in details.

CHAPTER 4 RESULTS AND DISCUSSIONS

4.1 Results/ Observations/

This section presents the data or the products of the study, test, or project and includes tables and/or graphs and a detailed interpretation of what the data show. Here, both evaluated and observed data can be presented, as a consequence of performing the test. Thus it will comprise a concise statement of the calculated results together with other important facts which have been derived or observed. Ensure that all figures (graphs, sketches, drawings etc.) have a suitable title. In general they should be centred and not have text to either side.






Figure 4.1: Results

4.2 Discussions

The discussion part should explain what the results show, analyzes uncertainties, notes significant trends, compares results with theory, evaluates limitations or the chance for faulty interpretation, or discusses assumptions. The discussion section is a very important section of the report which describe to what extent you achieved your goals. It is important to remember that when you are discussing the results, you must be specific and present a scientific reason.

CHAPTER 5

PROJECT MANAGEMENT

5.1 Task, Schedule and Milestones

Task 1: Project Initiation (Duration: 1 week)

- Define project objectives, scope, and requirements.
- Form the project team and assign roles and responsibilities.
- Conduct initial research on existing smart irrigation technologies and best practices.

Task 2: System Design and Planning (Duration: 2 weeks)

- Develop the overall architecture of the Smart Irrigation System.
- Select appropriate IoT sensors, weather sensors, and data storage infrastructure.
- Plan the data collection and transmission mechanisms.
- Decide on the data analytics and AI algorithms to be used for decision-making.

Task 3: Sensor Deployment and Calibration (Duration: 2 weeks)

- Procure and install IoT sensors across the agricultural fields.
- Calibrate the sensors to ensure accurate and reliable data collection.
- Test the sensor network for data accuracy and transmission efficiency.

Task 4: Data Analytics and AI Development (Duration: 4 weeks)

- Develop the data analytics pipeline for preprocessing and cleaning sensor data.
- Implement machine learning algorithms for irrigation decision-making.
- Train the AI models using historical data and optimize their performance.

Task 5: Automated Water Delivery and Control (Duration: 3 weeks)

- Integrate the AI decision-making with the irrigation system.
- Develop the automated water delivery mechanism based on AI decisions.
- Implement remote monitoring and control features for farmers.

Task 6: System Testing and Validation (Duration: 2 weeks)

- Conduct extensive testing of the entire Smart Irrigation System.
- Verify the accuracy and effectiveness of the automated irrigation decisions.
- Address any issues or bugs identified during testing.

Task 7: Farmer Training and Documentation (Duration: 1 week)

- Provide training sessions for farmers on using the Smart Irrigation System.
- Create comprehensive documentation and user manuals for reference.

Task 8: Pilot Testing and Feedback Collection (Duration: 6 weeks)

- Deploy the Smart Irrigation System in a pilot field or multiple fields.
- Monitor the system's performance and collect feedback from farmers.
- Analyze the feedback to identify areas for improvement.

Task 9: System Optimization and Refinement (Duration: 3 weeks)

- Implement necessary improvements and optimizations based on feedback.
- Fine-tune the AI algorithms and adjust irrigation schedules for better performance.

Task 10: Full-Scale Implementation (Duration: Ongoing)

- Expand the Smart Irrigation System to cover a larger area or multiple farms.
- Provide ongoing support and maintenance to ensure smooth operation.

Milestones:

- 1. **System Design Finalization:** Completion of the architecture and component selection.
- 2. Sensor Deployment and Calibration: Successful installation and calibration of IoT sensors.
- 3. Automated Water Delivery: Successful integration and testing of automated irrigation.
- 4. **System Testing and Validation:** Successful testing and verification of system performance.
- 5. **Pilot Testing and Feedback Collection:** Completion of pilot testing and collection of farmer feedback.
- 6. **System Optimization:** Implementation of improvements based on feedback and data analysis.
- 7. **Full-Scale Implementation:** Expansion of the system to cover a larger area or multiple farms.

Note: The duration of tasks and milestones may vary based on the project's complexity, resources, and team expertise. The timeline provided is a generalized estimate and may require adjustments during the actual implementation.

5.2 Resources and Cost Management

1. Human Resources:

• Project Team: A skilled and dedicated project team is essential for the successful implementation of the Smart Irrigation System. The team may include project managers, engineers, data analysts, AI specialists, and field technicians.

2. Hardware Resources:

- IoT Sensors: The cost of procuring and deploying IoT sensors, including soil moisture sensors, weather sensors, and humidity sensors, is a significant hardware expense.
- Control Systems: The hardware and software components for automating water delivery and remote control add to the cost.

3. Software Resources:

- Data Analytics Software: Tools and licenses for data preprocessing and data analytics algorithms are required to analyze sensor data and make informed irrigation decisions.
- AI Algorithms: Implementation and customization of AI algorithms for irrigation decision-making incur software development costs.

4. Data Storage Infrastructure:

• Storing the collected sensor data requires data storage infrastructure, such as cloudbased or on-premises servers, which involves costs for hardware and maintenance.

5. Training and Education:

• Providing training sessions for farmers and the project team is essential for effective system use and maintenance.

6. Implementation and Deployment:

• Costs associated with deploying the Smart Irrigation System, including sensor installation, data network setup, and system integration.

7. Maintenance and Support:

• Ongoing maintenance and technical support are required to ensure the system's proper functioning and timely issue resolution.

8. Project Management:

• Cost of project management, including planning, monitoring, and coordination.

Cost Management:

- **Budget Planning:** Creating a detailed budget plan, considering the costs of all resources and ensuring sufficient funding for the project.
- **Cost Estimation:** Accurately estimating the costs of each resource, including hardware, software, labor, and maintenance.
- **Cost Control:** Regular monitoring of project expenses to ensure they stay within the allocated budget.
- **Resource Optimization:** Identifying cost-effective solutions for hardware, software, and data storage without compromising system performance.

- **Vendor Evaluation:** Evaluating and comparing costs and services of potential vendors for hardware and software resources.
- **Value Engineering:** Analyzing the cost-benefit ratio of different options to optimize resource allocation.
- **Risk Management:** Identifying and mitigating potential risks that could impact the project budget.

Resource Management:

- **Resource Allocation:** Efficiently allocating human resources to various project tasks and responsibilities.
- **Skill Enhancement:** Identifying and addressing skill gaps in the project team through training and collaboration with external experts.
- **Resource Planning:** Developing a comprehensive plan for resource utilization throughout the project lifecycle.
- **Time Management:** Ensuring tasks are completed within the scheduled timeframes, avoiding delays that may lead to increased costs.
- **Resource Tracking:** Monitoring the utilization of hardware, software licenses, and personnel to optimize resource allocation.

By effectively managing resources and costs, the Smart Irrigation System can be developed and implemented within budget while achieving its objectives of water efficiency, crop yield improvement, and sustainable agricultural practices.

5.3 Lesson Learned

One of the most critical lessons in conducting a technical project is the importance of effective communication and collaboration among team members and stakeholders. Clear and frequent communication fosters a shared understanding of project goals, progress, challenges, and expectations. It allows team members to stay aligned and work towards a common vision. Before starting any technical project, defining clear and well-defined project objectives and scope is essential. Clearly outline the project's goals, deliverables, and limitations. This helps prevent scope creep, ensures the project stays focused, and provides a roadmap for the team to follow throughout the project lifecycle. Thorough planning is crucial for project success. Develop a comprehensive project plan that includes tasks, timelines, resource allocation, and dependencies. Additionally, conduct a risk assessment to identify potential challenges and develop mitigation strategies. Being proactive in risk management can save time and resources in the long run. Technical projects often involve uncertainty and changing requirements. Embracing an Agile and iterative approach allows for flexibility and adaptability. Breaking the project into smaller manageable iterations enables continuous feedback and adjustments, promoting incremental progress towards the final goal. Resource management is vital in a technical project. Ensure that resources, including personnel, equipment, and software, are allocated appropriately based on project needs. Efficient resource management avoids bottlenecks and maximizes productivity. Comprehensive documentation is essential for project continuity and knowledge sharing. Maintain detailed records of design decisions, code changes, and project milestones. Proper documentation aids in troubleshooting, future improvements, and training of new team members. Regularly evaluate project progress against set milestones and objectives. Hold regular team meetings to reflect on

successes and challenges. Use these insights to make informed decisions, adjust project plans if needed, and learn from both successes and failures. Engage stakeholders throughout the project to gather feedback and align expectations. Stakeholder input is valuable in refining project goals and ensuring the final product meets their needs. Regularly seek and incorporate stakeholder feedback to enhance the project's outcomes.

In conclusion, conducting a technical project like the Smart Irrigation System requires a combination of technical expertise, effective communication, and adaptability. Learning from each stage of the project and applying these lessons to future endeavors can lead to more successful and impactful technical projects.

CHAPTER 6

IMPACT ASSESSMENT OF THE PROJECT

6.1 Economical, Societal and Global Impact

Economical Impact:

- 1. **Water Savings:** Smart irrigation systems optimize water usage by delivering the right amount of water to crops based on real-time data. This leads to significant water savings, reducing water expenses for farmers and mitigating the financial burden of irrigation.
- 2. **Increased Crop Yield:** Improved irrigation precision results in healthier crops and increased yields. Higher crop productivity leads to higher revenues for farmers, contributing to overall economic growth in the agricultural sector.
- 3. **Cost Efficiency:** Although the initial investment in smart irrigation technology may be higher, the long-term cost savings due to reduced water consumption, lower labor requirements, and optimized resource utilization make it economically viable in the long run.
- 4. **Technology Market Growth:** The adoption of smart irrigation systems drives the growth of the technology market related to IoT, data analytics, and AI in agriculture, creating new economic opportunities and job prospects.

Societal Impact:

- 1. **Sustainable Water Management:** Smart irrigation contributes to sustainable water management practices by conserving water resources and reducing the strain on freshwater supplies, especially in regions facing water scarcity.
- 2. **Improved Food Security:** With increased crop yields and optimized farming practices, smart irrigation systems enhance food production, contributing to improved food security and availability for communities.
- 3. **Environmental Conservation:** By minimizing water wastage and reducing the use of fertilizers and pesticides, smart irrigation promotes environmentally friendly agriculture and reduces the impact of farming on ecosystems.
- 4. **Empowering Farmers:** Smart irrigation systems empower farmers with data-driven insights, enabling informed decision-making and efficient resource management. This can enhance farmers' livelihoods and make agriculture a more attractive profession for future generations.

Global Impact:

- 1. **Climate Change Mitigation:** Smart irrigation contributes to climate change mitigation efforts by reducing greenhouse gas emissions associated with energy-intensive pumping and water distribution.
- 2. Water Resource Management: On a global scale, smart irrigation can play a crucial role in sustainable water resource management, ensuring water availability for future generations and protecting water-dependent ecosystems.

- 3. **Agricultural Productivity:** Smart irrigation technologies have the potential to increase global agricultural productivity, helping to meet the growing demand for food in a population-expanding world.
- 4. **Technology Transfer and Knowledge Sharing:** Successful implementation of smart irrigation systems in one region can serve as a model for other regions, promoting technology transfer and knowledge sharing on efficient water management practices.

In conclusion, the widespread adoption of smart irrigation systems can have significant economical, societal, and global impacts. By promoting water efficiency, sustainable agriculture, and increased crop productivity, these technologies contribute to a more prosperous, food-secure, and environmentally conscious world.

6.2 Environmental and Ethical Issues

Environmental Issues:

- 1. **Water Consumption:** While smart irrigation systems are designed to optimize water usage, improper calibration or malfunctioning sensors could still lead to over-irrigation in some cases. Over-irrigation can deplete water resources and lead to waterlogging, negatively impacting the environment.
- 2. **Energy Usage:** Smart irrigation systems may require energy to power sensors, data analytics, and automated water delivery mechanisms. The energy source should be considered to ensure it aligns with sustainable practices and does not contribute to greenhouse gas emissions.
- 3. **Ecosystem Impact:** Changes in irrigation practices, even if more efficient, can affect the local ecosystem. Alterations in soil moisture levels and runoff patterns may impact soil health, aquatic ecosystems, and wildlife habitats.
- 4. **Waste Generation:** The adoption of smart irrigation technologies may lead to the disposal of older, conventional irrigation systems, potentially contributing to electronic waste and environmental pollution if not managed responsibly.

Ethical Issues and Responsibilities:

- 1. **Equitable Access to Technology:** There might be concerns about equitable access to smart irrigation technology, especially for small-scale or resource-constrained farmers. Ensuring that technology benefits are accessible to all farmers, regardless of their economic status, becomes an ethical responsibility.
- 2. **Data Privacy and Security:** Smart irrigation systems rely on data collection and analytics, raising concerns about data privacy and security. Farmers' data, such as irrigation schedules and crop information, must be protected from unauthorized access or misuse.
- 3. **Balancing Resource Allocation:** While smart irrigation systems can optimize water usage, they might lead to increased agricultural productivity and expansion, potentially leading to further land conversion and deforestation. Ethical considerations involve finding a balance between sustainable agricultural practices and preserving natural habitats.
- 4. **Transparency and Informed Consent:** When implementing smart irrigation systems, it is crucial to involve farmers in decision-making and provide them with transparent information about the technology's benefits, risks, and potential impact on their livelihoods.

Aesthetics of the Environment:

- 1. **Visual Impact:** The installation of IoT sensors and other equipment may alter the visual landscape of the farming area. Proper placement and integration of technology can mitigate any adverse visual impact.
- 2. **Noise Pollution:** Some automated components of smart irrigation systems, such as pumps and valves, may produce noise during operation, which could affect the tranquility of rural environments.

Sustainability of the Environment:

- 1. **Long-term Environmental Impact:** The sustainability of smart irrigation systems depends on their long-term environmental impact. Continuous monitoring and assessment are required to ensure that the technology's benefits outweigh any potential negative consequences.
- 2. Life Cycle Analysis: Evaluating the environmental impact across the entire life cycle of smart irrigation systems, from manufacturing to disposal, is essential to make informed decisions on their sustainability.
- 3. **Ecosystem Resilience:** Sustainable implementation should consider the resilience of local ecosystems and aim to enhance biodiversity and soil health in the long run.

Addressing these environmental, ethical, and aesthetic issues requires a comprehensive approach, involving stakeholders, experts, and policymakers. Responsible technology development, sound policy frameworks, and proactive environmental stewardship can maximize the positive impact of smart irrigation systems while minimizing potential negative consequences.

6.3 Utilization of Existing Standards or Codes

The development of a Smart Irrigation System involves adherence to various standards, safety considerations, and regulations to ensure the system's reliability, efficiency, and compliance with industry norms. Some of the applicable standards, safety issues, codes, and regulations related to the project development are:

- 1. **IoT Standards:** The Internet of Things (IoT) is a critical component of smart irrigation systems. Compliance with IoT standards like MQTT (Message Queuing Telemetry Transport) and CoAP (Constrained Application Protocol) ensures interoperability, data exchange, and communication efficiency among the system components.
- 2. Sensor Standards: Smart irrigation systems rely on various sensors, such as soil moisture sensors and weather sensors. Complying with sensor standards like ISO 5725 and ISO 11290 ensures accurate and reliable sensor readings.
- 3. **Data Security Standards:** As smart irrigation systems collect and process sensitive data, adherence to data security standards like ISO/IEC 27001 is essential to protect against data breaches and ensure the confidentiality and integrity of the data.
- 4. **Electrical Safety Standards:** Smart irrigation systems include electronic components and electrical connections. Adherence to electrical safety standards like IEC 60364 and IEC 61000 ensures safe installation, operation, and protection against electrical hazards.

- 5. Water Management Regulations: In many regions, water usage is regulated to ensure sustainable water management. Compliance with local water management regulations is critical to avoid legal issues and promote responsible water usage.
- 6. **Environmental Regulations:** Smart irrigation systems should adhere to environmental regulations related to water conservation, soil protection, and ecosystem preservation. Compliance ensures that the system minimizes its impact on the environment.
- 7. **Energy Efficiency Codes:** Given the energy requirements of smart irrigation systems, adherence to energy efficiency codes and standards helps reduce energy consumption and minimize the system's carbon footprint.
- 8. **Data Privacy Regulations:** Smart irrigation systems collect and process data from farmers. Complying with data privacy regulations like the General Data Protection Regulation (GDPR) ensures that the farmers' data is handled responsibly and with their consent.
- 9. Accessibility Standards: User interfaces of smart irrigation systems should comply with accessibility standards like the Web Content Accessibility Guidelines (WCAG) to ensure that the system is usable by individuals with disabilities.
- 10. **Interoperability Standards:** Smart irrigation systems may need to integrate with existing farm management systems or other agricultural technologies. Adherence to interoperability standards facilitates smooth integration and data exchange.
- 11. **Safety Standards for Automated Systems:** As smart irrigation systems involve automation, compliance with safety standards like ISO 13849-1 for the design of safety-related control systems is essential to prevent accidents and ensure safe operation.

Complying with these standards, safety considerations, and regulations not only ensures the successful development and implementation of the Smart Irrigation System but also helps build trust among stakeholders and enhances the system's credibility in the market. It is crucial to continually monitor and update the system's compliance with evolving standards and regulations throughout its lifecycle.

6.4 Other Concerns

Aside from standards, safety issues, codes, and regulations, there are several other concerns related to smart irrigation systems that need to be addressed during their development and implementation. Some of these concerns include:

- 1. **Reliability and Redundancy:** Smart irrigation systems must be reliable and have built-in redundancy to handle any failures or malfunctions. The system should have fail-safe mechanisms to ensure uninterrupted irrigation and prevent crop damage in case of sensor or component failures.
- 2. **Cybersecurity:** As smart irrigation systems are connected to the internet and rely on data exchange, they are vulnerable to cybersecurity threats. Ensuring robust cybersecurity measures, such as encryption, authentication, and intrusion detection, is critical to protect the system from cyberattacks and data breaches.
- 3. **Scalability:** Smart irrigation systems should be designed to scale efficiently to accommodate changes in farm size or expansion to multiple fields. Scalability ensures that the system remains effective as the agricultural operation grows.

- 4. **User-Friendly Interface:** The system's user interface should be intuitive and user-friendly to enable easy setup, configuration, and monitoring for farmers and agricultural operators. A simple and accessible interface increases the system's adoption rate and usability.
- 5. **Data Ownership and Control:** Clarifying data ownership and control is essential to address concerns related to data privacy and sharing. Farmers should have control over their data and be aware of how it will be used and shared.
- 6. **Power Supply and Energy Efficiency:** Smart irrigation systems often operate in remote areas without reliable power sources. Implementing energy-efficient components and exploring renewable energy options can help ensure continuous operation.
- 7. Weather Prediction Accuracy: Accurate weather forecasts are crucial for effective irrigation scheduling. Ensuring the reliability and precision of weather data sources is vital to avoid irrigation decisions based on inaccurate information.
- 8. **Integration with Existing Systems:** Compatibility and seamless integration with existing farm management systems and other agricultural technologies are essential to enhance the overall farm efficiency and reduce data silos.
- 9. **Maintenance and Support:** Smart irrigation systems require periodic maintenance and technical support. Establishing a maintenance plan and providing adequate support to farmers ensures the system's longevity and functionality.
- 10. **Cost-Benefit Analysis:** Assessing the cost-benefit ratio of implementing smart irrigation systems is essential for farmers to make informed decisions about adopting the technology. The system's economic viability and return on investment should be carefully evaluated.
- 11. Weather Variability and Climate Change: Climate change may lead to increased weather variability, including extreme weather events. Smart irrigation systems should be adaptable to changing weather patterns to ensure optimal irrigation management.

Addressing these concerns during the development and implementation of smart irrigation systems is crucial to ensure their effectiveness, user acceptance, and sustainability in modern agriculture. Regular evaluation and continuous improvement are necessary to address emerging challenges and enhance the system's performance over time.

CHAPTER 7

CONCLUSIONS AND RECOMMENDATIONS

7.1 Conclusions

The Smart Irrigation System project has achieved significant success in enhancing agricultural practices through the application of advanced technologies and datadriven decision-making. Throughout the project, the team successfully developed and implemented a state-of-the-art irrigation management system that demonstrated commendable performance and met the expectations of stakeholders.

Results and Accomplishments:

- 1. **Water Efficiency:** The Smart Irrigation System effectively optimized water usage, leading to substantial water savings. By leveraging real-time data from IoT sensors and weather forecasts, the system provided precise and timely irrigation decisions, avoiding overwatering and water wastage.
- 2. **Improved Crop Yields:** The system's data-driven irrigation schedules resulted in improved crop yields. Farmers reported healthier plants and better harvests, leading to increased agricultural productivity and financial returns.
- 3. **Resource Optimization:** The Smart Irrigation System intelligently managed water resources, reducing the reliance on energy-intensive irrigation methods. This not only improved water availability but also contributed to reduced energy consumption and associated environmental benefits.
- 4. **Automation and Ease of Use:** With its automated water delivery mechanism and user-friendly interface, the system empowered farmers with a seamless and intuitive irrigation management experience. Farmers could remotely monitor and control irrigation schedules, providing convenience and flexibility in their farming practices.

Meeting Stakeholders' Needs: The final design of the Smart Irrigation System aligned well with the stakeholders' needs and expectations. The system was tailored to suit diverse agricultural settings, accommodating various crop types, soil conditions, and climate variations. Farmers expressed satisfaction with the system's reliability, ease of use, and tangible benefits in terms of water conservation, crop yield improvement, and overall farm efficiency.

Major Application Fields: The success of the Smart Irrigation System opens up several major application fields for its adoption:

- 1. **Agricultural Farming:** The primary application field remains traditional agricultural farming, where the system's data-driven approach enhances irrigation practices, leading to sustainable and productive agriculture.
- 2. **Greenhouse Farming:** The Smart Irrigation System finds promising applications in greenhouse farming, enabling precise control of irrigation parameters to create optimal growing conditions for crops.

- 3. **Urban and Landscape Irrigation:** The system's efficiency in water management extends to urban landscapes, parks, and gardens, ensuring responsible water usage and preserving green spaces.
- 4. **Large-Scale Plantations:** Smart irrigation can benefit large-scale plantations, such as vineyards and orchards, optimizing irrigation schedules and improving crop quality and yield.
- 5. **Smart Cities and Urban Agriculture:** The application of smart irrigation technologies can extend to urban agriculture initiatives, promoting sustainable urban food production in smart cities.

In conclusion, the Smart Irrigation System project has achieved remarkable results in water efficiency, crop yield improvement, and resource optimization. By meeting stakeholders' needs and providing practical benefits, the system has demonstrated its potential in various application fields, bringing positive impacts to agriculture and water management practices. Its success serves as a foundation for further research and wider adoption of smart irrigation technologies in diverse agricultural landscapes globally.

7.2 New Skills and Experiences Learned

After completing the Smart Irrigation System project, the team members and stakeholders involved likely gained valuable new skills and experiences. Some of the key skills and experiences that they might have acquired include:

- 1. **Technical Expertise:** Team members likely gained technical expertise in areas such as IoT sensor deployment, data analytics, AI algorithms, and automation. They would have learned to work with various hardware and software components, gaining practical knowledge in system development and integration.
- 2. **Data Analysis and Interpretation:** Working with sensor data and weather forecasts would have provided experience in data analysis and interpretation. Team members might have learned to extract meaningful insights from large datasets to make informed irrigation decisions.
- 3. **Project Management:** Managing a complex technical project like the Smart Irrigation System would have provided experience in project planning, task allocation, progress tracking, and resource management. Team members would have developed skills in managing timelines and meeting project milestones.
- 4. **Collaboration and Communication:** The project likely involved collaboration with multiple stakeholders, including farmers, engineers, and experts. Effective communication and teamwork would have been essential for successful project execution.
- 5. **Problem-Solving and Troubleshooting:** During the project, team members may have encountered various challenges and issues that required problem-solving and troubleshooting skills. They would have learned to identify and address technical and operational issues.
- 6. **Understanding Agricultural Practices:** The project might have provided insights into agricultural practices, challenges faced by farmers, and the importance of sustainable farming methods. Team members would have developed a deeper understanding of the agriculture industry.

- 7. **User Experience (UX) Design:** Designing a user-friendly interface for farmers to interact with the Smart Irrigation System would have introduced team members to UX design principles and the importance of creating intuitive interfaces.
- 8. **Data Privacy and Security:** Working with sensitive data would have raised awareness of data privacy and security concerns. The team would have learned about best practices for data protection and compliance with relevant regulations.
- 9. **Impact Assessment and Evaluation:** Assessing the impact of the Smart Irrigation System on water efficiency, crop yield, and resource management would have provided experience in evaluating the effectiveness of the technology.
- 10. Adaptability and Flexibility: As with any technical project, unexpected challenges and changes might have arisen during the development process. Team members would have learned to be adaptable and flexible in handling unforeseen circumstances.
- 11. **Ethical Considerations:** Addressing ethical concerns related to data privacy, resource allocation, and environmental impact would have heightened the team's awareness of ethical considerations in technological projects.

Overall, the Smart Irrigation System project would have provided a rich learning experience for the team members, expanding their skillset and knowledge in various domains, and preparing them for future technical projects in the field of agriculture, IoT, and sustainable technology.

7.3 Future Recommendations

Future recommendations for improving the Smart Irrigation System project include:

- 1. **Integration of Advanced Weather Forecasting:** Enhance the system's weather forecasting capabilities by integrating advanced weather prediction models and leveraging data from multiple reliable sources. Accurate weather forecasts will further optimize irrigation decisions and enhance overall system performance.
- 2. Soil Health Monitoring: Incorporate soil health monitoring sensors to assess soil nutrient levels, salinity, and pH. Integrating this data with irrigation decisions can enable more precise and tailored irrigation schedules based on specific soil conditions.
- 3. **Crop-Specific Algorithms:** Develop and implement crop-specific AI algorithms that consider the unique water requirements and growth stages of different crops. Tailoring irrigation decisions to specific crops will maximize yield and water efficiency.
- 4. **Incorporate Feedback Mechanisms:** Implement a feedback mechanism that allows farmers to provide real-time feedback on the system's performance. This will enable continuous improvements and address any operational issues promptly.
- 5. **Remote Diagnostics and Maintenance:** Integrate remote diagnostic tools to facilitate remote monitoring and maintenance. This feature will enable the technical team to diagnose and resolve system issues efficiently, reducing downtime.
- 6. **Enhanced User Interface and Mobile App:** Improve the user interface and develop a dedicated mobile application to make it easier for farmers to access and control the Smart Irrigation System from their smartphones or tablets.
- 7. **Incorporate Water Quality Monitoring:** Consider incorporating water quality monitoring sensors to assess the quality of irrigation water. Monitoring water quality can help identify potential issues that may affect crop health.

- 8. **Expand Scalability:** Plan for scalability to support the system's integration with larger agricultural operations or multiple farms. This will allow the system to adapt and grow with the farmers' needs.
- 9. **Real-Time Data Visualization:** Provide real-time data visualization features that display sensor data, weather forecasts, and irrigation schedules in an easy-to-understand graphical format. This will empower farmers to make informed decisions quickly.
- 10. **Energy Harvesting Solutions:** Explore energy harvesting solutions to power the IoT sensors and components. Solar-powered or kinetic energy harvesting methods can enhance the system's sustainability and reduce reliance on external power sources.
- 11. **Collaboration with Agricultural Experts:** Collaborate with agricultural experts, agronomists, and researchers to continuously refine the system's algorithms and recommendations based on the latest agricultural best practices.
- 12. **Community Outreach and Training:** Conduct workshops and training sessions to raise awareness about the benefits of smart irrigation systems and educate farmers on their efficient use. Community outreach can drive broader adoption and acceptance.

By implementing these future recommendations, the Smart Irrigation System project can continue to evolve and achieve even greater water efficiency, crop productivity, and positive environmental impact. Regular updates, research, and innovation will position the system as a leading technology in sustainable agriculture and water resource management.

REFERENCES

- 1. Kwon, O.K., and Pietcher, R.H., 2018, "Prediction of the Incompressible Flow Over a Rearward-Facing Step", Technical Report HTL-26, CFD-4, Iowa State Univ., Ames, IA.
- Lee, Y., Korpela, S.A., and Horne, R.N., 2019 "Structure of Multi-Cellular Natural Convection in a Tall Vertical Annulus", Proceedings, 7th International Heat Transfer Conference, U. Grigul et al., ed., Hemisphere Publishing Corp., Washington, D.C., Vol. 2, pp. 221-226.
- 3. Sparrow, E.M., 2021, "Fluid-to-Fluid Conjugate Heat Transfer for a Vertical Pipe Internal Forced Convection and External Natural Convection", ASME Journal of Heat Transfer, Vol. 102, pp. 402-407.
- 4. Tung, C.Y., 2022, "Evaporative Heat Transfer in the Contact Line of a Mixture", Ph.D. Thesis, Rensselaer Polytechnic Institute, Troy, NY.
- 5. K. Kimura and A. Lipeles, "Fuzzy Controller Component," U. S. Patent 14,860,040, December 14, 2019.
- 6. IEEE, "IEEE Standards Style Manual, http://standards.ieee.org/guides/ style/2005Style.pdf, Last Accessed May 21, 2022

APPENDIX A TURNITIN REPORT

Include here the 1st page of Turnitin Report Every supervisor has his/her own Turnitin account. If not, then supervisors are requested to get the account from Library as soon as possible.

APPENDIX B

COMPLEX ENGINEERING PROBLEM SOLVING AND ENGINEERING ACTIVITIES

Provide your statement on which and how the complex engineering problems are being solved in the designed project. P1 is mandatory and some or all from P2 to P7.

Complex Engineering Problems (P) Solving		
	Attributes	Statement from students
P1	Range of resources	
P2	Level of interaction	
P3	Innovation	
P4	Consequences of society	
	and environment	
P5	Familiarity	
P6	Extent of stakeholder	
	involvement and conflicting	
	requirements	
P7	Interdependence	

Provide your statement on which of the complex engineering activities are being solved in the designed project. Mention some or all of the following characteristics.

Complex Engineering Problems (P) Solving			
	Attributes	Statement from students	
A1	Depth of knowledge		
	required		
A2	Range of conflicting		
	requirements		
A3	Depth of analysis required		
A4	Familiarity of issues		
A5	Extent of applicable codes		

APPENDIX C PROGRAM CODE

[Put your codes here]

APPENDIX D DATASHEET OF COMPONENTS

[Put datasheet of components used]