PERFORMANCE INVESTIGATION AND ANALYSIS OF MANET ROUTING PROTOCOLS IN EMERGENCY SITUATION

BY

NAHIDUJJAMAN 151-19-1707 SABUJ MISTRY 151-19-1672 MD. AMINUL ISLAM ROMAN 151-19-1640

This Report Presented in Partial Fulfillment of the Requirements for the Degree of Bachelor of Science in Electronics and Telecommunication Engineering.

Supervised By

Md. Taslim Arefin Associate Professor & Head Department of ICE Daffodil International University



DAFFODIL INTERNATIONAL UNIVERSITY DHAKA, BANGLADESH DECEMBER 2018

@Daffodil International University

APPROVAL

This Project titled "Performance Investigation and Analysis of MANET Routing Protocols in emergency situation", submitted by Nahidujjaman, Sabuj Mistry and Md. Aminul Islam Roman to the Department of Electronics and Telecommunication Engineering, Daffodil International University, has been accepted as satisfactory for the partial fulfillment of the requirements for the degree of B.Sc. in Electronics and Telecommunication Engineering and approved as to its style and contents. The presentation was held on December, 2018.

BOARD OF EXAMINERS

(Md. Taslim Arefin) Associate Professor &Head Department of ICE Faculty of Engineering Daffodil International University

(Prof. Dr. A.K.M. Fazlul Haque) Associate Dean Faculty of Engineering Daffodil International University

amor

(Professor Dr. Mohammad Quamruzzamaman) Professor Department of ICE Faculty of Engineering Daffodil International University

S.K. Aditya

(Dr. Subrata Kumar Aditya) Professor Department EEE University of Dhaka Chairman

Internal Examiner

External Examiner

Internal Examiner

i

DECLARATION

We hereby declare that this project has been done by us under the supervision of **Md. Taslim Arefin, Associate Professor & Head, Department of ETE** Daffodil International University. We also declare that neither this project nor any part of this project has been submitted elsewhere for the award of any degree or diploma.

Supervised by:

Md. Taslim Arefin Associate Professor & Head Department of ETE Daffodil International University

Submitted by:

Nahidujjaman ID: 151-19-1707 Department of ETE Daffodil International University

Sabur

Sabuj Mistry ID: 151-19-1672 Department of ETE Daffodil International University

Md. Aminul Islam Roman ID: 151-19-1640 Department of ETE Daffodil International University

ii

ACKNOWLEDGEMENT

First, we express our heartiest thanks and gratefulness to almighty Allah for His divine blessing makes us possible to complete this project successfully.

We fell grateful to and wish our profound our indebtedness to **Md. Taslim Arefin**, **Associate Professor & Head**, Department of ETE Daffodil International University, Dhaka. Deep Knowledge & keen interest of our supervisor in the field of wire1ess network influenced us to carry out this project. His endless patience, scholarly guidance, continual encouragement, constant and energetic supervision, constructive criticism, valuable advice, reading many inferior drafts and correcting them at all stage have made it possible to complete this project.

We would like to express our heartiest gratitude to Prof. Dr. A.K.M. Fazlul Haque, Mrs. Shahina Haque, and Head, Department of ETE, for his kind help to finish our project and also to other faculty member and the staff of ETE department of Daffodil International University.

We would like to thank our entire course mate at Daffodil International University, who took part in this discuss while completing the course work.

Finally, we must acknowledge with due respect the constant support and patients of our parents.

iii

ABSTRACT

Mobile Ad-Hoc Network (MANET) is categorized by mobile hosts, vibrant topology, multi-hop wireless connectivity and substructure less ad hoc situation.

Wireless networking is an emerging technology that will allow users to access information and services regardless of their geographic position. In contrast to infrastructure based networks, in wireless ad hoc networks, all nodes are mobile and can be connected dynamically in an arbitrary manner. All nodes of these networks behave as routers and take part in discovery and maintenance of routes to other nodes in the network. This feature presents a great challenge to the design of a routing scheme since link bandwidth is very limited and the network topology changes as users roam. This thesis investigates the behavior of existing traditional routing algorithms and proposes and rigging a new routing approach for ad hoc wireless networks: Fisheye Routing. Fisheye Routing is similar to Link State routing, but uses a fisheye technique to reduce the consumption of bandwidth by control overhead.

When all kind of network and all of the equipment will be destroyed, in this situation we can use Mobile Ad-Hoc network (MANET). MANET has a dynamic topology also there is not any center point for control the network. There has different type of routing protocol in MANET like as AODV, DSDV, DSR, TORA routing protocol.

TABLE OF CONTENTS

CONTENTS	PAGE
Approval	i
Declaration	ii
Acknowledgements	iii
Abstract	iv

1	INTR	ODUCTION	(11-13)
	1.1	Background	1
	1.2	Problem Description	2
	1.3	Related Work	2
	1.4	Disposition	3
	1.5	Abbreviations	3

2 GENERAL CONCEPTS	(4-
--------------------	-----

7)

2.1	Wireless Ad-Hoc Networks	
2.1.1	General	
2.1.2	Usage	5-6
2.1.3	Characteristics	6
2.1.4	Routing	

3 A	D-HO	C ROUTING PROTOCOL (8-	21)
	3.1	DESIRABLE PROPERTIES	8-9
	3.2	MANET	9-10

3.3	DESTINATION SEQUENCED DISTANCE VECTOR-DSDV	10
3.3.1	Description	
3.3.2	Properties	11
3.4	AD-HOC ON DEMAND DISTANCE VECTOR-AODV	
3.4.1	Description	12-14
3.4.2	Properties	14-15
3.5	DYNAMIC SOURCE ROUTING-DSR	15
3.5.1	Description	
3.5.2	Properties	16-17
3.6	Temporally-Ordered Routing Algorithm-TORA	
3.6.1	1 Description	17-19
3.6.2	2 Properties	19
3.7 0	Comparison	
4 SIMU	JLATION ENVIRONMENT	(22-48)
4.1	NETWORK SIMULATOR	22-23
4.2	MOBILITY EXTENSION	
4.2.1	Shared media	
4.2.2	Mobile node	
4.3	SIMULATION OVERVIEW	27-28
4.4	MODIFICATIONS	
4.4.1	AODV	29-35
4.4.2	DSR	
4.4.3	DSDV	
4.4.4	Delay over all routing protocol	
5 SIMU	LATION STUDY	

5.3	CLAS	SSI FICATION	
5.4	Size	of Networks	
5.5	Im	provement	
6 IMPI	LEMEN	NTATION STUDY	(55-59)
6.1	D	esign	55-56
	6.1.1	Main	
	6.1.2	Event Queue	
	6.1.3	Route Table	
	6.1.4	Neighbors/Senders	
	6.1.5	Request Buffer	
	6.1.6	Message	
6.2	Testin	g	57
	6.2.1 Per	formance	
6.3	Prob	lems/Limitations	
6.4	Impr	ovements	59
6.5	Impl	ementation Conclusion	
7 CON	ICLUS	ION	(60-62)
7.1			
		ults	
7.2	2 Fur	ther Studies	
8 REFI	ERENC	CES	(63-64)

LIST OF FIGURES

- Figure 1: Example of a simple ad-hoc network with three participating nodes. 4
- Figure 2: Block diagram of a mobile node acting both as hosts and as router. 5
- Figure 3: Directed acyclic graph rooted at destination.8
- Figure 4: Network simulator 2. 22
- Figure 5: Shared media model. 25
- Figure 6: A mobile node. 27
- Figure 7: Simulation overview 28
- Figure 8: NAM file of AODV(50 Nodes) 31
- Figure 9: Position at Time t2=17.191662 ms(50 Nodes) 32
- Figure 10: Simulation End2End delays in seconds (50 Nodes) 32
- Figure 11: Throughput of receiving bits vs. average simulation delay(50 Nodes) 33
- Figure 12: Throughput of sending bits vs. average simulation delay(50 Nodes) 33
- Figure 13: Throughput of receiving bits vs. average simulation processing time (50 Nodes) 34
- Figure 14: Throughput of sending bits vs. average simulation processing time (50 Nodes) 34
- Figure 15: Jilter of all the generated packets 35
- Figure 16: Simulation End2End delays in seconds(50 Nodes) 37
- Figure 17: Position at Time t2=1.3 ms(50 Nodes) 37
- Figure 18: NAM file of DSR(50 Nodes) 38
- Figure 19: Throughput of sending bits vs. average jitter (50 Nodes) 39
- Figure 20: Throughput of receiving bits vs. average jitter (50 Nodes) 39
- Figure 21: Throughput of sending bits vs. average simulation End2End delays (50 Nodes) 40
- Figure 22: Throughput of receiving bits vs. average simulation End2End delays (50 Nodes) 40
- Figure 23: Simulation End2End delays frequency distribution (50 Nodes) 41
- Figure 24: Throughput of receiving bits vs. average simulation processing time (50 Nodes) 41
- Figure 25: Simulation Information 43
- Figure 26: Position at Time t2=15.040637 ms(50 Nodes) 44

- Figure 27: Simulation End2End delays in seconds (50 Nodes) 44
- Figure 28: Jitter of all generated packets 45
- Figure 29: Throughput of receiving bits vs. average simulation processing time(50 nodes) 45
- Figure 30: Throughput of sending bits vs. average simulation processing time(50 nodes) 46
- Figure 31: Throughput of receiving bits vs. average simulation End2End delays (50 Nodes) 46
- Figure 32: Simulation end2end delay frequency distribution 47
- Figure 33: NAM file of DSDV (50 Nodes) 47
- Figure 34: Delay of routing protocols 48
- Figure 35: Overview of AODV daemon 55

List of Tables

- Table 1: Comparison between ad-hoc routing protocols 19
- Table 2: Simulation parameters during analysis of AODV 30
- Table 3: Simulation parameters during analysis of DSR 36
- Table 4: Simulation parameters during analysis of DSDV 42

1. Introduction

1.1Background

Mobile Ad-Hoc Network is a set of wireless equipment or devices called wireless nodes that enthusiastically connect and transmission information. Wireless nodes can be particular computer with wireless LAN card, laptop, PDA.

In MANET, any remote hub can be the wellspring of information transmission, goal of moderate hub. At the point when a remote hub assumes the job of middle of the road hub, it fills in as a switch that can get and forward information bundles to its neighbor nearer to the goal hub. Because of the idea of a specially appointed system, the system topology changes every once in a while. A hub is attending the work of switch might be leakage the course among foundation and goalmouth then the course is disengaged and course disclosure process must be start again. Therefore, the primary objective of steering convention in MANET is to locate a right course proficiently.

MANET has different potential applications. Some commonplace models incorporate crisis look protects tasks, meeting occasions, war zone correspondence between moving vehicles.

With the capacity to take care of the demand of portable calculation, armed force application. MANET has a splendid future.

Routing protocols in ad hoc mobile wireless network can usually separated into groups ([5] M.Scott Corson, 1998)

Table ambitious each node in the network preserves complete routing evidence about the network by occasionally broadcasting the updates. Thus, when a node needs to send packet, there is no delay for penetrating the route during the course of the network. This kind of routing protocols unevenly works the same method as that of routing protocols for supported networks.

Source ongoing node just saves up courses to dynamic goals that it needs to send information. The courses to dynamic goals will terminate after at some point of not be utilized or hub has information to send.

1

1.2 Problem description

The aim for this thesis remained to calculate future routing protocols for wireless ad-hoc networks built on presentation Simulation End to End Delay, Throughput Vs delay, Throughput Vs Processing Time, Throughput Vs Jitter.

This assessment must be complete academically and over the simulation. It existed similarly necessary to evaluate the results for routing protocols in an old-fashioned wireless network. The aim of this thesis was to:

- Get a general appreciative of ad-hoc networks.
- Generate a simulation situation that could be used for further studies.
- Analyze the rules theoretically and through simulation.
- When all kind of network and all of the equipment will be destroyed. In this situation we can use mobile ad-hoc network (MANET).
- MANET is a self-designing network of mobile routers connected by wireless relations with no access point.
- We can find out which routing protocol is suitable for a situation.
- We can also able to know about the limitations and advantages of routing protocols.

1.3 Related work

A lot of routing protocols is already planned([2] Bommaiah, 1998)([4] Josh Broch, 1998)([6] Macker, 1998)([8] Pearlman, 1998)([10] Philippe Jacquet, 1998)([11] Mingliang Jiang, 1998)([12] A.Maltz)([16] Corson, 1998)([19] Perkins, 1998)([22] Bhagwat, 1998)([26] Raghupathy Sivakumar, 1998), but in them a little comparisons between the dissimilar protocols have been made.

([3] Josh Broch, 1998)That remained discharged in the start of October 1998. There are several added reenactment results ([13] Maltz, 1996)([17] Corson, 1998) that have been done on individual conventions. These reproductions have anyway not utilized alike measurements and are in this way not practically identical with one another.

1.4 Disposition

Our thesis paper covers of 8 chapters and 2 adjuncts. In Chapters 1 and 2 illuminate the idea of adhoc networks and routing in over-all. On the other side Chapter 3 defines the different routing protocols, examines and associates them. In Chapters 4 and 5 define the simulator and the simulations that remained complete. In the other hand Chapter 6 contains the application study of AODV that was complete in Gothenburg.

In number of the 7 concludes the whole report and the last number of this paper ch-8 are the mentions that we consume used. The appendices cover particular terminology, specifics about the operation of AODV that we prepared for the simulation result and various screenshots of the simulator.

1.5 Abbreviations

AODV	Ad-hoc On-demand Distance Vector
CBR	Constant Bit Rate
CBRP	Cluster Based Routing Protocol
DSDV	Destination Sequenced Distance Vector
DSR	Dynamic Source Routing
IEEE	Institute of Electrical and Electronics Engineers
IETF	Internet Engineering Task Force
LAN	Local Area Network
IP	Internet Protocol
MAC	Media Access Protocol
MANET	Mobile Ad-hoc NETworks
OLSR	Optimized Link State Routing Protocol
PDA	Personal Digital Assistant
QoS	Quality of Service
ТСР	Transmission Control Protocol
TORA	Temporally Ordered Routing Algorithm
UDP	User Datagram Protocol
WINET	Wireless InterNET
ZRP	Zone Routing Protocl

2. General Concepts

2.1 Wireless Ad-Hoc Networks

2.1.1 General

Ad-Hoc Network is an accumulation of versatile/semi-portable centers by not at all pre-built up framework, shaping a transitory system. Every one of the hubs has a isolated boundary and speak with one another over whichever wireless or ultraviolet. Smart phones separate electronic turncoats that discuss definitely through one and another remain a few instances of hubs in a specially appointed scheme. Hubs in the particularly selected organization are frequently moveable, however can similarly include of motionless hubs, for example, passageways to Internet. Semi transportable hubs can be exploited to convey transmission attentions in regions where hand-off focuses might be required parenthetically.

The outermost hubs are not inside transmitter possibility by one and another. Anyway, the center hub container is used to accelerative bundles amongst the furthest hubs. The center hub is successful about as a switch and the 3 hubs have shaped an impromptu system

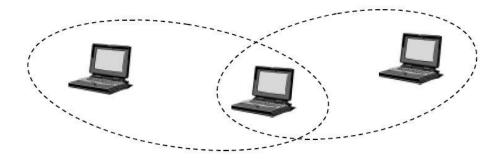


Figure 1: Demonstrations of a simple Ad-Hoc Network with 3 participating nodes.

An ad-hoc network usages no consolidated management. Here make indisputable that the organization won't wrinkle in light of the detail that one of the versatile hubs changes out of spreader choice of the others. Hubs should to have the ability to enter/leave the scheme as they request. As a result of the controlled spreader possibility of the hubs, various hurdles strength be

predictable to accomplish dissimilar hubs. Each hub wanting to partake in a specially selected organization must will advance parcels for different hubs. Along these lines each hub sit-downs together as a host and as a switch. A hub can be understood as a hypothetical component encompassing of a switch and a lot of amalgamated transportable hosts (Figure 2). A switch is a ingredient, which in calculation to other things runs a directing agreement. A moveable host is fundamentally an IP-addressable host/material in the habitual sense. Specially selected schemes are similarly prepared for dealing with topology fluctuations and malfunctions in hubs. It is settled finished structure reconfiguration. For example, if a hub verdures the structure and causes boundary breakings, a bounce appeal new courses and the issue determination be measured. This determination somewhat rise the rescheduling, yet the system determination even now be working.

Remote impromptu systems exploit the idea of the remote correspondence medium. As it were, in a wired system the physical cabling is completed from the earlier confining the association topology of the hubs. This limitation is absent in the remote space and, gave that two hubs are inside transmitter scope of one another, a quick connection among upon them surround.

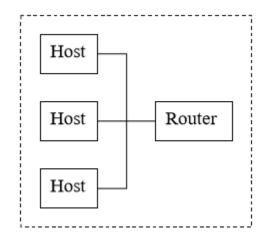


Figure 2: A mobile node substitute together as hosts and as router (block diagram).

2.1.2 Usage

Here no any unique image of what system will be used for. The proposals shift after record allocation at gatherings to framework advancements and military presentations.

In regions wherever no framework, for example, the Internet is manageable a particularly selected scheme might be utilized by a gathering of remote versatile hosts. This might be the situation in

regions wherever a system foundation might be bothersome because of explanations, for example, cost or accommodation. Instances of such conditions integrate debacle improvement work force or military crowds in situations where the characteristic framework is each unreachable or demolished.

In point of references fuse colleagues desiring to share archives in an air station, or a class of substitutes hoping to interface in the midst of a location. In case each adaptable host wishing to pass on is equipped with a remote neighborhood line, the social event of compact hosts might shape a uniquely selected framework.

2.1.3 Characteristic

Specially appointed systems are regularly portrayed through a dynamic topology because of the way that hubs modification their physical area by touching around. This favoritisms directing conventions that powerfully find courses ended customary steering calculations similar inaccessible vector and connection national ([23] Davie). On the other side is that an end user or host/hub has extremely restricted CPU limit, stockpiling limit, battery power and transfer speed, additionally alluded to as a "thin customer". This implies the power use must be restricted therefore the term of transmitter to go. The entrance media, the radio condition, additionally has uncommon attributes that must be viewed as when planning conventions for specially appointed systems. One case of this might be unidirectional connections. These connections emerge when for instance two hubs have distinctive quality on their transmitters, enabling just a single of the host to catch the additional, yet could likewise emerge after aggravations from the environment. Multichip in a radio situation might result in a general transfer limit achievement and power increase, because of the shaped connection among inclusion and necessary yield control. By utilizing multichip, hubs can transmit the parcels with a much lower yield control.

6

2.1.4 Routing

Due to way which is might be important to jump a few bounces (multi-bounce) before a parcel achieves the goal, a directing convention is required. The steering convention has two basic capacities, choice of courses for different source-goal sets and the conveyance of messages to their right goal. The second capacity is theoretically clear utilizing an assortment of conventions and information structures (steering tables). This report is centered on choosing and discovering courses

3. Ad-Hoc Routing Protocols

In this portion pronounces the dissimilar of the Ad-Hoc routing procedures that we consume selected to pretend & investigate.

3.1 Desirable properties

In these reason of the way that it might be important to jump a few bounces (multi-bounce) before a parcel achieves the goal, a directing convention is required, choice of courses for different source-goal sets and the conveyance of messages to their right goal. The second capacity is theoretically clear utilizing an assortment of conventions and information structures (steering tables). This report is centered around choosing and discovering courses ([5] M.Scott Corson, 1998)

Distributed operation

Here agreement should to perceptibly be discrete. It should not be dependent on an incorporated regulatory hub. This is the situation nevertheless for motionless organizations. The thing that matters is that hubs in an unrehearsed system can enter/leave the system successfully and in view of adaptability the system can be distributed.

Loop free

To propel normal introduction, we need the bearing discovering convention to guarantee that the courses proliferating are sans circle.

Request based activity

In the framework and along these lines not misusing framework resources more than would typically be suitable, the tradition should be receptive. This infers the tradition ought to perhaps react when required and that the tradition should not irregularly impart information.

Condition is especially powerless against emulate attacks, so to ensure the required direct from the guiding tradition, we require a kind of preventive wellbeing endeavors. Check and encryption are no doubt the best methodology and the issue here exists in circling solutions between the centers

in the unrehearsed framework. There remain moreover talks about using IP-sec ([14] Atkinson, 1998) that usages tunneling.

Power conservation

The centers is unusually designated framework can be workstations and thin customers, for instance, PDAs that remain greatly obliged in battery control and thus usages a kind of stay by mode to except control. It is as such imperative that the controlling tradition consumes maintenance for these rest modes.

Multiple routes

The centers or hub on a particularly selected system can be workplaces and thin clients, for example, PDAs that are really constrained in battery control and hence utilizes a type of stay by mode to spare power. In this manner vital that the direction-finding convention has bolster for these scenario.

Quality of service support

Several kind of QoS bolster is presumably important to consolidate into the directing convention. This has a great deal to do with what these systems will be utilized for. It could for example be continuous traffic bolster.

Not any traditions from MANET have all of these properties, yet recall that the traditions are as yet a work in advancement and are likely connected with more prominent handiness. The fundamental limit is quiet to find a sequence to the objective, not to find the best/perfect/might constrained way course. The rest of this part will depict the diverse directing conventions and break down them hypothetically.

3.2 MANET

IETF whose are processing and running social occasion which called MANET (Mobile Ad-hoc Networks) ([15] (MANET), 1998) that are functioning in the field of off the cuff frameworks. They are by and by making guiding conclusions for exceptionally delegated IP organizes that assistance scaling to a couple of hundred centers. They will probably be done toward the complete of year 1999 and after that familiarize these points of interest with the Internet standard tracks. Despite whether MANET right currently is wearing down directing traditions, it in like manner

fills in as a social event spot and discourse, so people can discuss issues concerning extraordinarily selected frameworks. Starting at now they have 7 guiding tradition drafts.

- AODV Ad-Hoc On-Demand Distance Vector ([19] Perkins, 1998)
- TORA / IMEP Temporally Ordered Routing Algorithm / Internet MANET Encapsulation Protocol ([6] Macker, 1998)([16] Corson, 1998)([17] Corson, 1998)
- DSR Dynamic Source Routing ([12] A.Maltz)([13] Maltz, 1996)
- DSDV -Destination-Sequenced Distance-Vector Routing

Of these proposed conventions we have investigated AODV, DSR, and TORA hypothetically. We have likewise broken down DSDV, which is a proactive methodology, instead of the other receptive conventions.

We have not analyzed AM Route in light of the way that it is a multicast coordinating tradition, neither CEDAR since it is fundamental a QoS guiding tradition, nor OLSR, because it was submitted as an Internet draft so late.

In that circumstance where a tradition reinforces both uncast and multicast coordinating we have quite recently looked uncast controlling part.

Of the speculatively research traditions we have done diversions on AODV and DSR.

3.3 DSDV-Destination-Sequenced Distance-Vector Routing

3.3.1 Description

DSDV ([22] Bhagwat, 1998) is a jump by-bounce removes vector steering convention that in every hub has a directing table that for every reachable goal stores the following jump and number of bounces for that goal. Like separation vector, DSDV necessitates that every hub occasionally communicates directing updates. The favorable position on DSDV routing protocols over customary separation vector conventions is what is actually DSDV ensures circle opportunity.

To ensure circle opportunity DSDV utilizes a succession amounts to label every course. The succession number demonstrates the cleanness of a course and courses with advanced arrangement numbers remain ideal. A course R is viewed as other ideal than R' if R consumes a more prominent succession number or, if the courses have a similar grouping number however R has brought down jump tally. The arrangement number is expanded when a hub A recognizes that a course to a goal D has damaged. So, whenever hub A promotes its courses, it will publicize the course to with a limitless bounce tally and an arrangement number that is bigger than previously.

DSDV essentially is remove vector with little acclimations to improve it suited for specially appointed systems. These modifications comprise of activated updates that will deal with topology changes in the time between communicates. To lessen the measure of data in these parcels there are two kinds of refresh messages characterized: full and steady dump. The full dump conveys all accessible directing data and the steady dump that just conveys the data that has changed since the last dump.

3.3.2 Properties

Since DSDV is reliant on intermittent communicates it needs some an opportunity to meet before a course can be utilized. This meet time can presumably be viewed as insignificant in a static wired system, where the topology isn't changing so much of the time. In a specially appointed system then again, where as the topology is relied upon to be extremely powerful, this meet time determination likely callous a great deal of dropped parcels earlier a legitimate course is distinguished. The intermittent communicates likewise include a lot of loop into the system.

3.4Ad-hoc On-Demand Distance vector – AODV

3.4.1 Description

Ad-Hoc On-Demand Distance Vector (AODV) ([19] Perkins, 1998) steering reunion empowers multi-jump directing between partaking multipurpose hubs wishing to set up and keep up a specially appointed scheme. AODV depends on the departure vector scheming. The thing that matters is that AODV is accessible, instead of active conventions like DV, i.e. AODV possibly asks for a course when requisite and does not expect hubs to keep up courses to goals that are not

efficiently utilized in correspondences. For whatever length of time that the endpoints of a correspondence association have on the different side AODV does not assume any kind of job.

Highlights that interface breakings reason rapid notices to be referred to the inclined set of hubs, yet just that set. Furthermore, AODV has bolster for multicast direct and stays away from the Bellman Ford "checking to limitlessness" issue ([27] Steenstrup). The utilization of goal arrangement numbers confirms that a course is "new".

The RREQ engenders over the system until the point that it succeeds the goal or a hub with a crisp enough courses to the goal. At that point the course is completing available through uncasing a RREP back to the basis.

The estimation uses hey messages (a phenomenal RREP) that are conveyed sporadically to the brisk neighbors. These appreciated messages are close-by notification for the continued with closeness of the center point and neighbors using courses through the telecom center will continue meaning the courses as authentic. In case welcome messages keep starting from an explicit center point, the neighbor can acknowledge that the center point consumes stimulated away and stamp that interface with the center as damaged and tell the impacted arrangement with centers through sending an association dissatisfaction see (a one of a kind RREP) to that game plan of center points. AODV likewise has a multicast course nullification message, but since we don't cover multicast in this report, we won't talk about this several additional.

Route table management

AODV wants to save track of the following information for every route table entry:

- Endpoint IP Address: IP address for the goal hub.
- Terminus Sequence Number: Sequence number for this goal.
- Hop Count: Number of jumps to the goal.
- Next Hop: The neighbor, which consumes remained assigned to forward parcels to the goal for this course section.
- Era: the ideal opportunity for which the course is viewed as substantial.
- Active neighbor list: Neighbor hubs that are effectively utilizing this course passage.
- Request cushion: Creates beyond any doubt that a demand is just handled once.

Route discovery

The Ad Hoc On-Demand Distance Vector (AODV) ([19] Perkins, 1998) steering convention empowers multi-jump directing between partaking versatile hubs wishing to set up and keep up a specially appointed system. AODV depends on the separation vector calculation. The thing that matters is APDV, i.e. AODV possibly asks for a course when necessary and does not expect hubs to keep up courses to goals that are not efficiently utilized in correspondences.

Highlights of this convention add in circle opportunity and that interface breakings cause rapid notices to be sent to the influenced set of hubs, yet just that set. Furthermore, AODV has bolster for multicast directing and stays away from the Bellman Ford "checking to limitlessness" issue ([27] Steenstrup). The utilization of goal arrangement numbers confirms with the aim of a course is "new".

The scheming utilizes diverse mails to find and look once connections. At whatever idea a hub wants to attempt and discover a course to additional hub, it communicates a

Route Request (RREQ) to each one of its nationals. The RREQ produces complete the scheme up until the point that it realizes the goal or a hub with a crisp sufficient sequence to the goal. At that opinion the course is made obtainable by uncasing a RREP back to the foundation.

The opinion uses hey communications (a phenomenal RREP) that are transported sporadically to the brisk nationals. These appreciated communications are close-by notification for the continued with closeness of the center point and neighbors using sequences finished the telecom center will persist meaning the sequences as authentic.

In case comfortable communications keep starting from an explicit center point, the neighbor can acknowledge that the center point consumes stimulated away and stamp that interface with the center as damaged and tell the impacted bargain of centers by referring a connection dissatisfaction see (a one of a kind RREP) to that game plan of center points. AODV similarly has a multicast sequence nullification communication, but meanwhile we don't shelter multicast in this account, we won't talk about this some additional.

Route preservation

The hubs that become this communication will repeat this scheme. The communication will in the finish be become by the prejudiced bases that can obvious to either quit distribution evidence or asking for another course by transmission additional RREQ.

3.4.2Properties

The preferred standpoint with AODV analogized with recognized directing agreements like departure course and joining municipal is the AODV has extremely reduced the amount of direction-finding communications in the organization. AODV completes this by applying a amenable methodology. This is most likely important in a specially selected organization to get levelheadedly implementation and the scenario is evolving regularly.

AODV routing protocol is similarly steering in the more traditional intelligence contrasted with for example foundation directing founded references like DSR (see 3.5). The preferred standpoint a progressively conventional guiding agreement in a specially appointed system is that a relation from the impromptu scheme to a strengthened scheme like the Internet is in all likelihood simpler.

The gathering statistics that AODV usages address the cleanness of a course and are extended when somewhat occurs in the enveloping zone. The progression shields hovers from existence shaped, yet container at any rate likewise be the purpose behind original issues. What occurs for example when the development statistics never again are coordinated in the framework? This can occur when the outline pushes near getting to be distributed, or the gathering numbers crease over.

AODV simply help one course for each objective. It should at any rate be really easy to change AODV, with the objective that it supports a couple of courses for every objective. As opposed to requesting another course when an old course ends up invalid, the accompanying set away course to that objective could be endeavored. The possibility for that course to regardless be genuine should be genuinely high.

AODV directs one Activated RREP for each unique neighbor in the dynamic neighbor list for all segments that consume been precious of an association dissatisfaction. This can infer that every unique neighbor can get a couple of enacted RREPs instructing about a comparable association dissatisfaction, however for various goals, if a vast division of the system traffic is directed through a similar hub and this hub goes down. A collected preparation might be increasingly correct here. AODV exploits hi communications at the IP-level. This suggests AODV does not require bolster from the joining layer to work appropriately. It is anyway flawed if this sort of agreement can effort with countless implementation no help from the joining layer. The comfortable mails add a dangerous upstairs to the agreement.

802.11 would for example not work with unidirectional connections

3.5 Dynamic Source Routing - DSR

3.5.1 Description

Dynamic Source Routing (DSR) ([3] Josh Broch, 1998)([12] A.Maltz)([13] Maltz, 1996) additionally consumes a residence by the class of receptive conventions and enables hubs to progressively discover a course completed many system bounds to several goal. Basis steering suggests that every parcel in its header takes the total arranged rundown of hubs through which the bundle necessities pass. DSR utilizes no intermittent navigation mails (e.g. no switch notices), in this way lessening system transfer speed overhead, moderating battery control and maintaining a strategic distance from extensive directing updates all through the specially appointed system. The numbers of 2 necessary methods of activity in DSR are course revelation and course upkeep.

Course revelation:

Course revelation is an instrument where a hub X wishing to refer a parcel to Y, acquires the source course to Y. Hub X asks for a course by communicating a Route Request bundle. Each center point getting this RREQ glances over its course store for a course to the demanded objective. DSR stores each and every identified course in its course hold. In case no course is found, it progresses the RREQ further and adds its own one of a kind convey to the recorded bounce gathering. This request spreads through the framework until either the objective or a center with a course to the objective is come to. Exactly when this happen a Route Reply (RREP) is uncased back to the originator. This RREP package covers the gathering of framework skips through which it may accomplish the goal. In Route Discovery, a hub initially sends a RREQ with the greatest spread limit (bounce limit) set to zero, disallowing its neighbors from rebroadcasting it. At the expense of a solitary communicate parcel, this instrument enables a hub to inquiry the course reserves of every one of its neighbors.

Hubs can likewise work their system interface in indiscriminate mode, incapacitating the interface address separating and making the system agreement get totally bundles that the line catches. These packages are inspected for valued source courses or course mistake communications and after that disposed of.

In the different of in all kind of case this acknowledges symmetrical associations. To deal with this, DSR checks the course store of the noting center point. If a course is found, it is used. Another way is to piggyback the appropriate response on a RREQ centered at the originator. This infers DSR can process right courses inside seeing amiss (unidirectional) joins. At the point once a course is found, it is secured in the collection with a passé stamp and the course upkeep arrange begins. **Course bolsters:**

Course bolster is the part by which a bundle sender S perceives whether the framework topology consumes reformed with the objective that it can never again usage its course to the objective D. This may occur in light of the fact that a host recorded in a source course, move out of remote transmission expand or is slaughtered making the course unusable. A failed association is recognized by either successfully checking assertions or idly by running in unbridled mode, getting that a package is sent by a neighboring center idea.

3.5.2 Properties

DSR utilizes the main preferred standpoint of source directing. Transitional hubs don't have to keep up exceptional steering data so as to course the bundles they forward. There is likewise no requirement for intermittent steering promotion messages, which will prompt diminish organize data transmission overhead, especially amid periods when practically zero noteworthy host development is occurring. Battery control is additionally preserved on the versatile hosts, together by not distribution the commercials and by not expecting to get them, a host could go down to rest.

This convention consumes the benefit of knowledge courses by filtering for data in parcels that are gotten. A course from A to C through B implies that A takes in the course to C, yet in addition that it will take in the course to B. The source course will likewise imply that B takes in the course to an and C and that C takes in the course to An and B. This type of dynamic knowledge is great and decreases above in the system.

Nonetheless, every parcel conveys a slight above covering the source course of the bundle. This upstairs develops when the parcel needs to experience further jumps to achieve the goal. So the bundles sent will be rather greater, due to the above.

Running the interfaces in unbridled mode is a genuine security issue. Since the location sifting of the interface is killed and all parcels are checked for data. A potential gatecrasher could tune in to

all bundles and output them for helpful data, for example, passwords and Visa numbers. Presentations need to give the safety by scrambling their information bundles previously spread. The directing conventions remain ideal objectives for pantomime assaults and should along these lines additionally be scrambled. One approach to accomplish this is to utilize IP-sec ([14] Atkinson, 1998). DSR likewise has bolster for unidirectional connections by the utilization of sponging the source highway another demand. This can expand the execution in situations where we have a great deal of unidirectional connections. We should anyway have a MAC convention that additionally underpins this.

3.6 Temporally-Ordered Routing Algorithm – TORA

3.6.1 Description

Transiently (TORA) ([16] Corson, 1998)([17] Corson, 1998) is a disseminated steering agreement. The essential hidden scheming is one out of a family mentioned to as construction reversal calculations. TORA is intended to limit reply to topological modifications. An important idea in its plan is that control communications remain ordinarily restricted to a little arrangement of hubs. It ensures that all courses are sans circle (brief circles may shape), and regularly gives different courses to any source/goal combine. It gives just the directing component and relies upon Internet MANET Encapsulation Protocol (IMEP ([6] Macker, 1998)) for other basic capabilities. TORA can be insulated into three essential capabilities: creation courses, looking after courses, and deleting courses. The formation of courses essentially doles out bearings to joins in a purposeless system or segment of the system, constructing a synchronized non-cyclic diagram (DAG) recognized at the goal

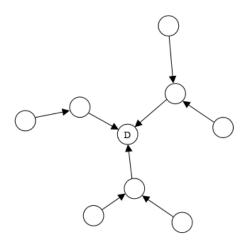


Figure 3: Directed acyclic graph rooted at destination.

TORA partners tallness with every hub in the system. The system stream down base. Courses are found utilizing Query (QRY) and Update (UPD) bundles. At the point when a hub with no downstream networks needs a course to a goal, it will communicate a QRY package. This QRY bundle wills extent by the system until the point that it completes a hub that has a course or the goal itself. Such a hub will at that point communicate an UPD bundle that covers the hub stature. Each hub accepting this UPD bundle will set its very own tallness to a bigger stature than indicated in the UPD message. The hub will at that point communicate its very own UPD parcel. This will result in several synchronized connections from the inventor of the QRY parcel to the goal. This process can result in changed courses.

Observance up courses alludes to responding to topological changes in the system in a way to such an extent that courses to the goal are restored inside a limited time, implying that its guided bits come back to a goal situated diagram inside a limited time. Endless supply of a system segment, all connections in the segment of the system that has progressed toward becoming divided from the goal are set apart as undirected to delete illegal courses. The eradicating of courses is finished utilizing clear (CLR) communications.

3.6.2 Properties

TORA partners tallness with every hub in the system. All messages in the system stream downstream, from a hub with advanced importance to a hub with lower stature. Courses are found utilizing Query (QRY) and Update (UPD) packages.

At the point when a hub with no downstream connections wants course to a goal, it remain communicate a QRY parcel. This QRY bundle will spread by the system until the point that it realizes a hub that has a course or the goal itself. Such a hub will at that point communicate an UPD bundle that covers the hub stature. Each hub accepting this UPD bundle will set its very own height to a bigger stature than indicated in the UPD message.

The hub will at that point communicate its very own UPD parcel. This will result in various coordinated connections from the originator of the QRY parcel to the goal. This procedure can result in changed courses.

3.7 Comparison

Up until this point conventions is been investigated hypothetically. Table 2 abridges and thinks about the outcome from these hypothetical/subjective considerations and shows what possessions the conventions consume and don't have.

As it very well may be seen from Table 2, none of the conventions bolster control preservation or Quality of Service. This is anyway work in advancement and will most likely be added to the conventions. All conventions are conveyed, along these lines none of the conventions is subject to a transported together hub and can in this way effectively reconfigure in case of topology modifications.

	DSDV	AODV	DSR	TORA/IMEP
Loop-free	YES	YES	YES	NO
Multiple routes	NO	NO	YES	YES

Table 1: Comparison between ad-hoc routing protocols

Distributed	YES	YES	YES	YES
Reactive	NO	YES	YES	YES
Unidirectional link support	NO	NO	YES	NO
Quos Support	NO	NO	NO	NO
Multicast	NO	YES	NO	NO
Security	NO	NO	NO	NO
Power maintenance	NO	NO	NO	NO
Periodic transmissions	YES	YES	NO	YES
Requires consistent or sequenced data	NO	NO	NO	NO

DSDV which is likewise the convention that shares most for all intents and purpose with customary directing convention in supported systems. The grouping numbers remained added to guarantee circle free courses. DSDV will presumably be sufficient in systems, which enables the convention to combine in sensible time. This anyway implies the portability can't be excessively high. The creators of DSDV reached similar resolutions and planned AODV, which is a responsive adaptation of DSDV. AODV has numerous similitudes with the receptive methodology of DSR. They both have a course disclosure mode that utilizes ask for messages to discover new courses. The thing that matters is that DSR depends on source directing and will take in more courses than AODV. DSR likewise has the preferred standpoint that it underpins unidirectional connections.

DSR has anyway one noteworthy downside and it is the source course that must be conveyed in every bundle. This can be very expensive, particularly when QoS will be utilized.

Not any of them the introduced conventions are versatile, implying that the conventions don't take any shrewd steering choices when the traffic stack in the system is thought about. As a course choice criterion, the proposed conventions use measurements.

In this prompt the situation where all packages are directed through a similar hub regardless of whether there exist better courses where the traffic stack isn't as extensive.

4 Simulation Environments

In this simulator we consume charity to simulate Ad-Hoc routing protocols in the Network Simulator two (ns2) ([7] Varadhan, 1998) from Berkeley. To simulate the mobile wireless radio situation, we consume used a mobility allowance to ns that is established by the CMU Monarch scheme at Carnegie Mellon University.

4.1 Network Simulator

System test system 2 which consequence of successful exertion of innovative work that is managed by specialists at Berkeley. It is a discrete occasion test system focused at systems administration inquires about. Considerable that sends help to reenactment of TCP, directing, and multicast conventions.

The test system is written in C++ and a content dialect called OTcl2. Ns utilize an octal translator towards the client. This implies the client composes an Octal content that characterizes the system (number of hubs, connects), the traffic in the system (sources, goals, sort of traffic) and which conventions it will utilize. This content is then utilized by ns amid the reproductions. The aftereffect of the reproductions is a yield follow record that can be utilized to do information handling (ascertain delay, throughput and so on) and to imagine the recreation with a program called Network Animator (NAM). See Appendix C for a screen capture of NAM. NAM is a decent representation apparatus that pictures the bundles as they engender through the system.

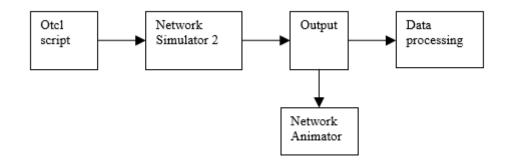


Figure 4:Network simulator 2.

The present version3 of the Network properties that ensures not bolster useful remote conditions. The Network test system alone is planned for stationary systems with wired connections. This triggered us a few issues in the start of this ace proposition. We required portability and accordingly began to structure and execute a versatility display that would broaden the test system. We likewise began to execute the AODV convention. This usage of AODV is perfect with NAM and hence provides a decent image of how AODV carries on. It is whatever but challenging to pursue for example the course disclosure strategy. Around two months after the fact, in August 1998, two separate portability expansions were discharged. These augmentations had everything that we needed from an expansion, so we chose to utilize one of them. This anyway implied the usage of AODV which we create before never again was good and must be ported.

4.2 Mobility extension

There currently exist two mobility extensions to ns. These are:

- Wireless mobility extension developed by the CMU Monarch projects [30].
- Mobility support, mobile IP and wireless channel support developed by C. Perkins at Sun Microsystems [18].

The ns group at Berkeley has as intention to integrate both these extensions to ns. This work is however not complete yet. We have chosen to use the CMU Monarch extension, because this extension is targeted at ad-hoc networks. The version of the extension that we have worked with4 adds the following features5 to the Network simulator.

Node mobility

Each mobile node is an independent entity that is responsible for computing its own position and velocity as a function of time. Nodes move around according to a movement pattern specified at the beginning of the simulation.

Realistic physical layers

Propagation models are used to decide how far packets can travel in air. These models also consider propagation delays, capture effects and carrier sense [25].

MAC 802.11

An implementation of the IEEE 802.11 Media Access Protocol (MAC) [9] protocol was included in the extension. The MAC layer handles collision detection, fragmentation and acknowledgements. This protocol may also be used to detect transmission errors. 802.11 is a CSMA/CA (Carrier Sense Multiple Access with Collision Avoidance) protocol. It avoids collisions by checking the channel before using it. If the channel is free, it can start sending, if not, it must wait a random amount of time before checking again. For each retry an exponential back off algorithm will be used. In a wireless environment it cannot be assumed that all stations hear each other. If a station senses the medium, as free, it does not necessarily mean that the medium is free around the receiver area. This problem is known as the hidden terminal problem and to overcome these problems the Collision Avoidance mechanism together with a positive acknowledgement scheme is used. The positive acknowledgement scheme means that the receiver sends an acknowledgement when it receives a packet. The sender will try to retransmit this packet until it receives the acknowledgement or the number of retransmits exceeds the maximum number of retransmits.

802.11 also support power saving and security. Power saving allows packets to be buffered even if the system is asleep. Security is provided by an algorithm called Wired Equivalent Privacy (WEP). It supports authentication and encryption. WEP is a Pseudo Random Number Generator (PRNG) and is based on RSAs RC4.

One of the most important features of 802.11 is the ad-hoc mode, which allows users to build up Wireless LANs without an infrastructure (without an access point).

Address Resolution Protocol

ARP protocol ([24] Plummer, 1982) is applied. ARP that is interprets IP-addresses to hardware MAC addresses. On This receipts residence formerly the packets remain referred down on the MAC layer

NAM

NAM is a submission which creates it likely to imagine the mobile nodes as they move everywhere and send/receive signals. NAM can similarly be used as a situation generator tool to produce the

input files necessary for the simulations. This is done, by locating nodes in a identified area. Each node is then certain a movement pattern containing of movement instructions at different waypoints, speed, break times and communication patterns. Screenshots of ad-hockey can be creating. This different type covers certain infection fixes and applications of the AODV and TORA protocols.

Transmission power

The range of the spreader with an Omni-directional antenna is near 500 meters in this allowance. Antenna improvement and headset compassion Changed feelers are obtainable for imitations.

Ad-hoc routing protocols

DSR and DSDV have remained applied and additional to this allowance.

4.2.1 Shared media

The recompense depends on an open media demonstrate (Ethernet noticeable all around). These assets that every single portable hub has at least one system lines that are associated with a channel (see Figure 8). A channel indicates an explicit radio recurrence with an explicit regulation and coding plan. Channels are symmetrical, sense that parcels sent on one channel don't deter with the transmission and gathering of bundles on additional channel. The basic activity is as screens, each parcel that is sent/put on the channel is gotten/replicated to every single portable hub related with the comparative channel. At the point when a adaptable hub gets a parcel, it first controls in the event that it feasible for it to get the bundle. This is undaunted by the radio engendering model, in light of the transmitter arrangement, the separation that the bundle has moved and the measure of bit mistakes.

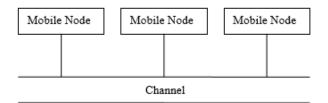


Figure 5: Shared media model.

4.2.2 Mobile node

Each versatile hub (Figure 9) makes utilization of a steering arbiter to scheme courses to different hubs in the specially appointed system. Parcels are sent from the introduction and are gotten by the directing middle person. The middle person chooses a way that the parcel must transportable so as to achieve its motivation and stamps it with this data. It at that point eludes the parcel depressed to the connection layer. The connection layer level utilizations an Address Resolution Protocol (ARP) to determine equipment locations of adjoining hubs and guide IP delivers to their precise lines. At the point when this material is identified, the bundle is eluded down to the line and expects a flag from the Multiple Access Control (MAC) convention. At the point when the MAC layer settle it is alright to refer it onto the channel, it makes the parcel from the line and hands it over to the system line which thus alludes the bundle onto the radio channel. This bundle is subsidiary and is conveyed to all system lines at the time at which the primary piece of the parcel would enact got at the interface in a physical plan. Each system interface throws the parcel of the getting lines things and after that interests the engendering perfect.

The engendering perfect usages the transfer and get throws to control the power with while the line assurance gets the bundle. The getting system lines at that point utilize their assets to decide whether they entirely got the parcel, and send it to the MAC layer if reasonable. On the off chance that the MAC layer gets the bundle mix-up and affect free, it passes the parcel to the mobiles passage. From that point it extends a de multiplexer, which chooses if the parcel ought to be sent once more, or on the off chance that it has achieved its goal hub. On the off chance that the goal hub is achieved, the bundle is eluded to a port de multiplexer, which chooses to what introduction the parcel ought to be conveyed. On the off chance that the parcel ought to be sent again the steering specialist will be called and the procedure will be consistent.

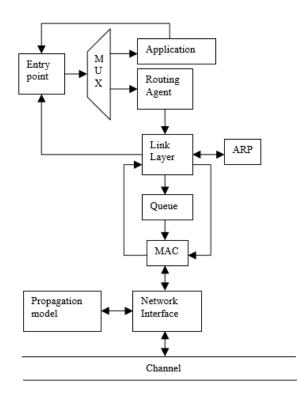


Figure 6: A mobile node.

4.3 Simulation overview

A typical simulation with ns and the mobility extension is shown in Figure 10. Basically it consists of generating the following input files to ns:

- A situation file that labels the association decoration of the nodes.
- An announcement file that designates the circulation in the system.

These records can be shaped by drawing them by pointer consuming the imagining tool NAM or by making totally randomized undertaking and message decorations with a writing.

These records remain then rummage-sale for the imitation and as a consequence from this, a trace file is produced as production. Previous to the imitation, the strictures that remain fruitful to be

drew throughout the simulation must be chosen. The trace file can then be speed-read and studied for the numerous limits that we want to amount. This can be used as data for plots with for example Gnu plot. The trace file can also be used to envisage the simulation ride with Network animator.

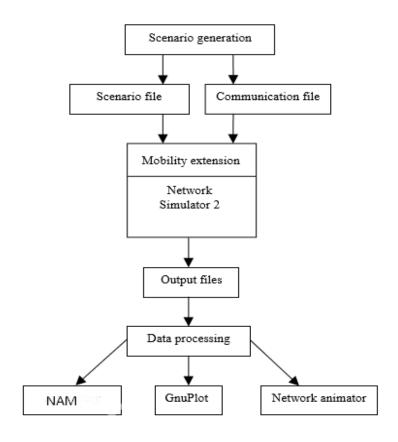


Figure 7: Simulation overview

4.4 Modifications

To be capable to usage ns for the reproductions, we consumed to compare all the routing protocols. And find out the best routing protocol for a common scenario.

4.4.1 AODV

AODV protocol (for more details, see appendix B). The application is complete allowing to the AODV draft ([19] Perkins, 1998) unconfined in August 1998. It must however be noted that a new type of the draft ([20] Perkins, 1998) remained free in the finish of

November 1998. The new draft covers some changes that would improve the presentation. These changes that interrupt the uncast routing part are primarily:

The application of the changed types consumes certain main changes that determination distresses the presentation. Principal of all AODV by single MAC-layer sustenance determination not become the ways toward the neighbors connected fashionable the routing table, neither determination it appraises the ways to the neighbor who advanced a missive to you. Together AODV types that consume hello messages will consume this neighbor finding procedure that saves path of the neighbors. These resources that the protocols through this article will consume additional info in the routing tables. Deprived of this provision, shielding of the packages might be essential though a appeal is referred available in examination for a node that might be a neighbor. It necessity though be noted that the exclusion of hello messages rather deviations the conduct of the AODV protocol. The hello messages enhance above to the protocol, but similarly give us certain previous information of link breakings. Eliminating the hello messages creates the protocol entirely on-demand, destroyed relations can individual remain noticed when essentially distribution somewhat on the destroyed relation.

The DSR application that remained involved in the flexibility addition castoff a send buffer that buffered completely packages that the presentation referred though the routing protocol investigated for a route. Toward become a reasonable contrast of the protocols we applied the similar article for AODV. This shield container grip 64 packets and packages remain permitted toward break in the buffer for 8 seconds.

The considerations that can remain familiar for AODV and the standards we consume used shown in Table 3. Particular of these parameters are identical significant and moves the presentation of the protocol in radical routes. The hello intermission is perhaps the most significant parameter while trade by AODV that usages hello messages. If the intermission is also extended, connection breakings would not be noticed wild sufficient, but if the intermission is too small, a inordinate quantity with additional control above can be additional. Greatest of the parameters in Table 3 are evident. The supreme amount for distribution responses avoids a node to do a activated direction response storm. This resources that AODV in every node is only permitted to send one activated RREP per second for every destroyed route. This might for illustration occur if a advancing node accepts a lot of data packages while the node no lengthier consumes a route for. In circumstance the node must individual refer a activated RREP, by way of a reaction to the first data package and if the node retains getting data packets once that, a activated RREP is individual permissible to be conducted when per second.

Simulation Software	NS-2.35	
Channel	Wireless	
Mobility Model	Random Waypoint	
Frequency	2.472e9	
Transmitted Signal	2.62861e-09	
power		
Power Feasting for	1.6W	
Transmission		
Power Feeding for	1.2W	
Reception		
Threshold	10db	
System Loss Factor	1.0	
Data Rate	11Mb	
Protocols	AODV	
Packet Size	32byte	
Transmission Range	500 meter	
Traffic Agent	UDP	
Queue Agent	150	
Number of Nodes	50	

Simulation	1920	
Time(seconds)		
Area	500X500	
Fixed	5	
Speed(meter/seconds)		
Pause Time(seconds)	0.1 to 50	

Snapshots of Simulation Environment:

A general simulation model consuming situation of 50 mobiles nodes is used to learning interlayer connections and there performers implications

	-t	0.100000000	-3	0 -d -1 -p tcp -e 40 -c 2 -a 0 -i 0 -k AGT
h	-t	0.100000000	-3	0 -d -1 -p tcp -e 40 -c 2 -a 0 -i 0 -k AGT
				0 -d -1 -p AODV -e 48 -c 2 -a 0 -i 0 -k RTR
	-t	0.100000000	-3	0 -d -1 -p AODV -e 48 -c 2 -a 0 -i 0 -k RTR
h	-t	0.100000000	-3	0 -d -1 -p AODV -e 48 -c 2 -a 0 -i 0 -k RTR
r	-t	0.100660117	-3	1 -d -1 -p AODV -e 48 -c 2 -a 0 -i 0 -k RTR
r	-t	0.100660157	-3	6 -d -1 -p AODV -e 48 -c 2 -a 0 -i 0 -k RTR
r	-t	0.100660157	-3	18 -d -1 -p AODV -e 48 -c 2 -a 0 -i 0 -k RTR
r	-t	0.100660164	-3	14 -d -1 -p AODV -e 48 -c 2 -a 0 -i 0 -k RTR
r	-t	0.100660174	-3	15 -d -1 -p AODV -e 48 -c 2 -a 0 -i 0 -k RTR
r	-t	0.100660213	-3	12 -d -1 -p AODV -e 48 -c 2 -a 0 -i 0 -k RTR
r	-t	0.100660227	-3	9 -d -1 -p AODV -e 48 -c 2 -a 0 -i 0 -k RTR
r	-t	0.100660284	-3	13 -d -1 -p AODV -e 48 -c 2 -a 0 -i 0 -k RTR
r	-t	0.100660298	-s	8 -d -1 -p AODV -e 48 -c 2 -a 0 -i 0 -k RTR
r	-t	0.100660300	-3	17 -d -1 -p AODV -e 48 -c 2 -a 0 -i 0 -k RTR
r	-t	0.100660318	-s	16 -d -1 -p AODV -e 48 -c 2 -a 0 -i 0 -k RTR
r	-t	0.100660329	-s	7 -d -1 -p AODV -e 48 -c 2 -a 0 -i 0 -k RTR
+	-t	0.101088264	-3	16 -d -1 -p AODV -e 48 -c 2 -a 0 -i 0 -k RTR
57	-t	0.101088264	-3	16 -d -1 -p AODV -e 48 -c 2 -a 0 -i 0 -k RTR
h	-t	0.101088264	-3	16 -d -1 -p AODV -e 48 -c 2 -a 0 -i 0 -k RTR
+	-t	0.101541343	-3	1 -d -1 -p AODV -e 48 -c 2 -a 0 -i 0 -k RTR
-	-t	0.101541343	-3	1 -d -1 -p AODV -e 48 -c 2 -a 0 -i 0 -k RTR
h	-t	0.101541343	-s	1 -d -1 -p AODV -e 48 -c 2 -a 0 -i 0 -k RTR
r	-t	0.102068324	-3	20 -d -1 -p AODV -e 48 -c 2 -a 0 -i 0 -k RTR
r	-t	0.102068324	-3	11 -d -1 -p AODV -e 48 -c 2 -a 0 -i 0 -k RTR
r	-t	0.102068376	-3	8 -d -1 -p AODV -e 48 -c 2 -a 0 -i 0 -k RTR
r	-t	0.102068407	-3	3 -d -1 -p AODV -e 48 -c 2 -a 0 -i 0 -k RTR
r	-t	0.102068535	-3	4 -d -1 -p AODV -e 48 -c 2 -a 0 -i 0 -k RTR
r	-t	0.102068547	-3	22 -d -1 -p AODV -e 48 -c 2 -a 0 -i 0 -k RTR
r	-t	0.102068547	-s	25 -d -1 -p AODV -e 48 -c 2 -a 0 -i 0 -k RTR
*	-+	0 102068578		5 -d -1 10 48 -0 2 -= 0 -i 0 0

Figure8: NAM file of AODV (50 Nodes)

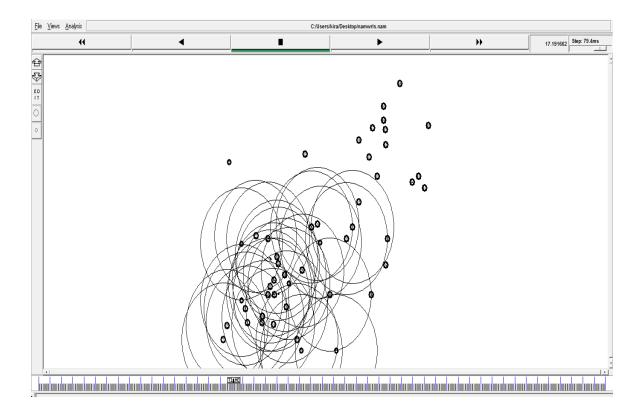


Figure 9: Position at Time t2=17.191662 ms(50 Nodes)

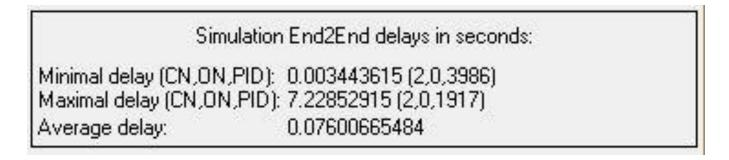


Figure 10: Simulation End2End delays in seconds (50 Nodes)

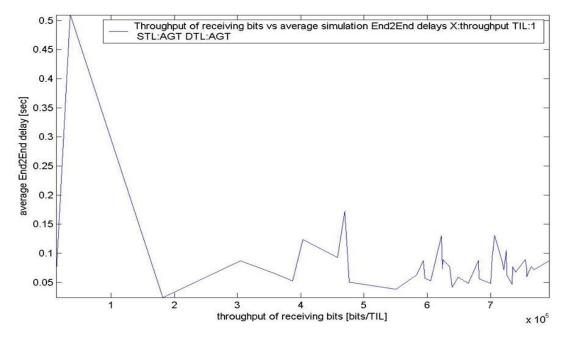


Figure 11: Throughput of receiving bits vs. average simulation delay (50 Nodes)

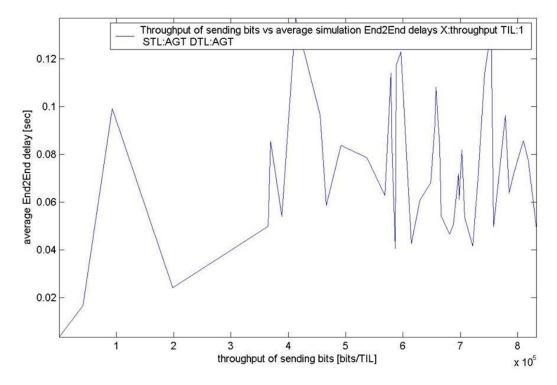


Figure 12: Throughput of sending bits vs. average simulation delay (50 Nodes)

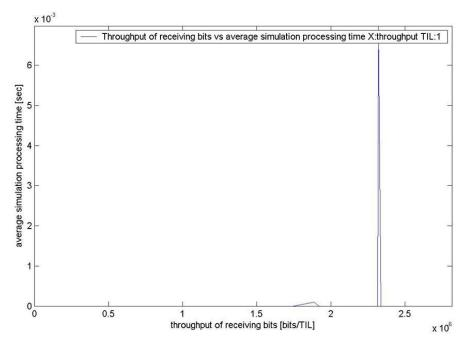


Figure 13: Throughput of receiving bits vs. average simulation processing time (50 Nodes)

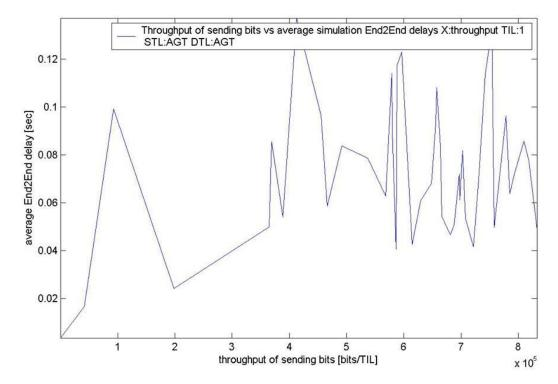


Figure 14: Throughput of sending bits vs. average simulation processing time (50 Nodes)

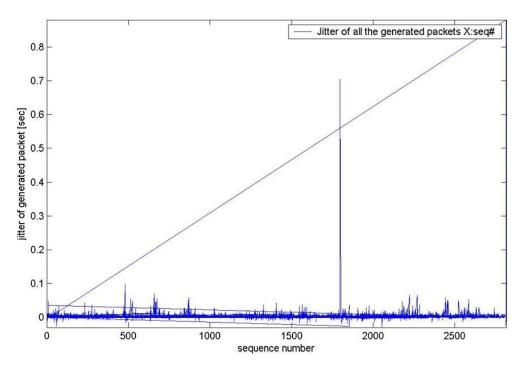


Figure 15: Jilter of all the generated packets

4.4.2 DSR

DSR usage the accompanied the expansion utilizes wanton mode (i.e. Listening in), while indicates this resolution takes in data since bundles that it clips. The investigation is the manner by which reasonable that remains in a genuine condition. In a genuine case scenario, we determination presumably consume a type of encryption, most likely IP-Sec that utilizes IP-Sec searching to conveyance messages. We consume revolved out certain tiny enhancement to DSR that creates it imaginable to opportunity the spying highlight on and off. The constraints that remains configurable for DSR remain seemed in Table 4. These qualities remain the qualities indicated in the DSR flow and consume not been transformed. The no propagating break is the time a hub sits tight aimed at an answer for a no propagating look. A no propagating seek is a demand that initially energies to the neighbors. On the off chance that the neighbors don't reply in this predetermined measure of a period, another appeal that will be sent by the neighbors will be referred. The refer barrier in the DSR can hold 64 bundles and the parcels remain permitted to remain in the cradle for 30 second

Table 3: Simulation parameters during analysis of DSR

Simulation Software	NS-2.35	
Channel	Wireless	
Mobility Model	Random Waypoint	
Frequency	2.472e9	
Transmitted Signal	2.62861e-09	
power		
Power Feasting for	1.6W	
Transmission		
Power Feasting for	1.2W	
Reception		
Threshold	10db	
System Loss Factor	1.0	
Data Rate	11Mb	
Protocols	DSR	
Packet Size	32byte	
Transmission Range	500 meters	
Traffic Agent	UDP	
Queue Agent	150	
Number of Nodes	50	
Simulation	1920	
Time(seconds)		
Area	500X500	
Fixed	5	
Speed(meter/seconds)		
Pause Time(seconds)	0.2 to 50	

Snapshots of Simulation Environment:

A wide simulation model consuming scenario of 50 mobiles nodes is used to study interlayer connections and their performer's implications

Simulation information:		Simulation End2End delays in seconds:
Simulation length in seconds: Number of nodes: Number of sending nodes: Number of receiving nodes: Number of generated packets: Number of sent packets: Number of forwarded packets: Number of dropped packets: Minimal packet size: Maximal packet size: Average packet size: Number of sent bytes: Number of forwarded bytes: Packets dropping nodes:	1.535178607 40 2 263 262 526 1 18 32 1084 517.0565 152816 282272 60 2	Minimal delay (CN,ON,PID): 0.003727845 (2,0,197) Maximal delay (CN,ON,PID): 0.263473614 (0,2,164) Average delay: 0.1027458869

Figure 16: Simulation End2End delays in seconds(50 Nodes)

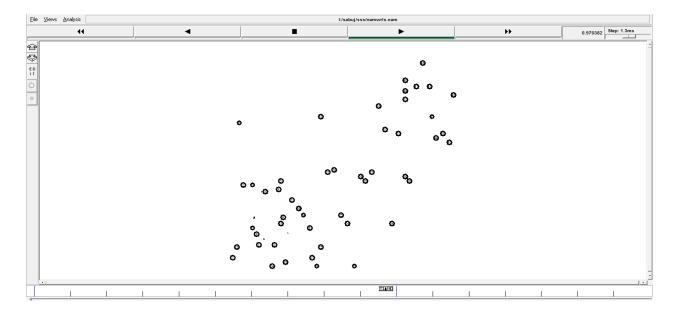


Figure 17: Position at Time t2=1.3 ms(50 Nodes)

_	-t	0.175266896	-s	2 -d 10 -p DSR -e 60 -c 2 -a 0 -i 5 -k RTR
h	-t	0.175266896	-s	2 -d 10 -p DSR -e 60 -c 2 -a 0 -i 5 -k RTR
+	-t	0.176583440	-s	27 -d -1 -p DSR -e 120 -c 2 -a 0 -i 3 -k RTR
-	-t	0.176583440	-s	27 -d -1 -p DSR -e 120 -c 2 -a 0 -i 3 -k RTR
h	-t	0.176583440	-s	27 -d -1 -p DSR -e 120 -c 2 -a 0 -i 3 -k RTR
+	-t	0.177695045	-s	26 -d -1 -p DSR -e 120 -c 2 -a 0 -i 3 -k RTR
-	-t	0.177695045	-s	26 -d -1 -p DSR -e 120 -c 2 -a 0 -i 3 -k RTR
h	-t	0.177695045	-s	26 -d -1 -p DSR -e 120 -c 2 -a 0 -i 3 -k RTR
+	-t	0.178328568	-s	10 -d 12 -p DSR -e 60 -c 2 -a 0 -i 5 -k RTR
-	-t	0.178328568	-s	10 -d 12 -p DSR -e 60 -c 2 -a 0 -i 5 -k RTR
h	-t	0.178328568	-s	10 -d 12 -p DSR -e 60 -c 2 -a 0 -i 5 -k RTR
+	-t	0.178778609	-s	2 -d 21 -p DSR -e 68 -c 2 -a 0 -i 6 -k RTR
-	-t	0.178778609	-s	2 -d 21 -p DSR -e 68 -c 2 -a 0 -i 6 -k RTR
h	-t	0.178778609	-s	2 -d 21 -p DSR -e 68 -c 2 -a 0 -i 6 -k RTR
				37 -d -1 -p DSR -e 120 -c 2 -a 0 -i 3 -k RTR
-	-t	0.179570726	-s	37 -d -1 -p DSR -e 120 -c 2 -a 0 -i 3 -k RTR
h	-t	0.179570726	-s	37 -d -1 -p DSR -e 120 -c 2 -a 0 -i 3 -k RTR
				2 -d 4 -p DSR -e 60 -c 2 -a 0 -i 7 -k RTR
				2 -d 4 -p DSR -e 60 -c 2 -a 0 -i 7 -k RTR
				2 -d 4 -p DSR -e 60 -c 2 -a 0 -i 7 -k RTR
				12 -d 0 -p DSR -e 60 -c 2 -a 0 -i 5 -k RTR
				12 -d 0 -p DSR -e 60 -c 2 -a 0 -i 5 -k RTR
				12 -d 0 -p DSR -e 60 -c 2 -a 0 -i 5 -k RTR
				38 -d -1 -p DSR -e 152 -c 2 -a 0 -i 3 -k RTR
				38 -d -1 -p DSR -e 152 -c 2 -a 0 -i 3 -k RTR
				38 -d -1 -p DSR -e 152 -c 2 -a 0 -i 3 -k RTR
				21 -d 5 -p DSR -e 68 -c 2 -a 0 -i 6 -k RTR
				21 -d 5 -p DSR -e 68 -c 2 -a 0 -i 6 -k RTR
				21 -d 5 -p DSR -e 68 -c 2 -a 0 -i 6 -k RTR
+	-t.	0.188588608	-8	4 -d 16 -p DSR -e 60 -c 2 -a 0 -i 7 -k RTR

Figure18: NAM file of DSR(50 Nodes)

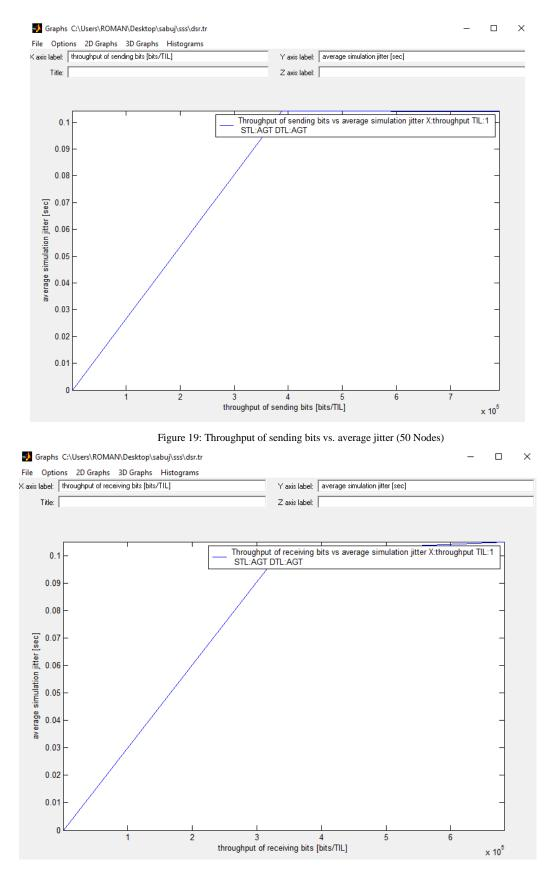


Figure 20: Throughput of receiving bits vs. average jitter (50 Nodes)

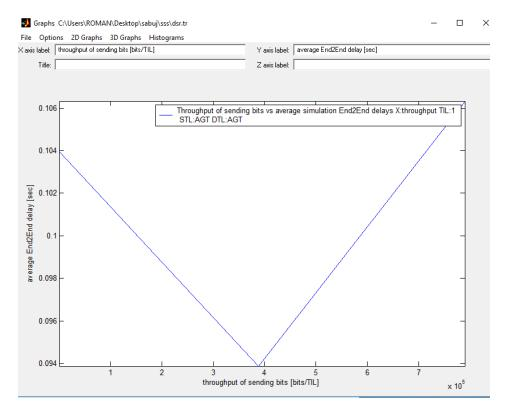


Figure 21: Throughput of sending bits vs. average simulation End2End delays (50 Nodes)

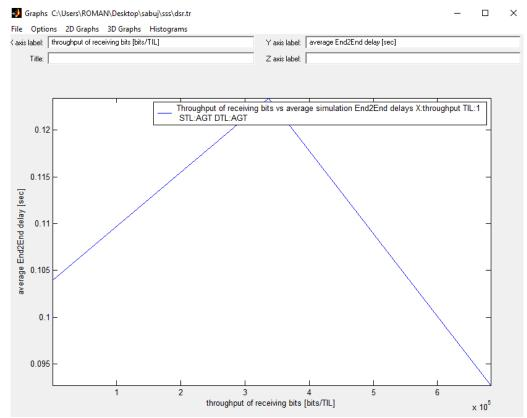


Figure 22: Throughput of receiving bits vs. average simulation End2End delays (50 Nodes)

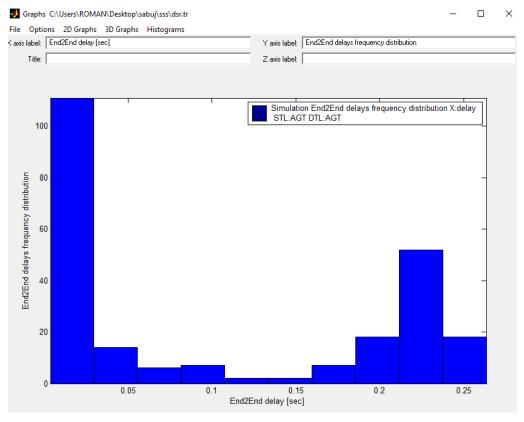


Figure 23: simulation End2End delays frequency distribution (50 Nodes)

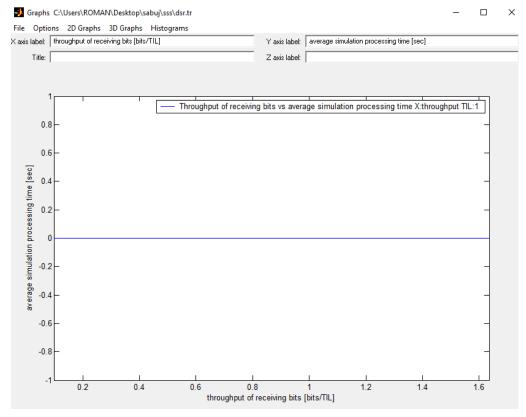


Figure 24: Throughput of receiving bits vs. average simulation processing time (50 Nodes)

4.4.3 DSDV

The augmentation likewise incorporated a usage of the DSDV convention. This execution is really two usage that handle the activated refresh somewhat extraordinary. In the main form just, another measurement for a goal makes an activated refresh be sent. In the second form, another arrangement number for a goal makes an activated refresh be referred. We consume changed DSDV so it generally utilizes the adaptation that activates on innovative grouping numbers. That is the form that, we feel carries on as indicated by the detail of DSDV. The constraints for DSDV remain appeared and are as indicated in the DSDV paper ([22] Bhagwat, 1998).

Table 4: Simulation parameters during analysis of DSDV				
Simulation Software	NS-2.35			
Channel	Wireless			
Mobility Model	Random Waypoint			
Frequency	2.472e9			
Transmitted Signal	2.62861e-09			
power				
Power Feasting for	1.6W			
Transmission				
Power Feasting for	1.2W			
Reception				
Threshold	10db			
System Loss Factor	1.0			
Data Rate	11Mb			
Protocols	DSDV			
Packet Size	32byte			
Transmission Range	500 meters			
Traffic Agent	UDP			
Queue Agent	150			
Number of Nodes	50			
Simulation	1920			
Time(seconds)				
	1720			

Table 4: Simulation parameters during analysis of DSDV

Area	500X500
Fixed	5
Speed(meter/seconds)	
Pause Time(seconds)	0.3 to 50

	Simulation information:	
Simulation length in seconds:	49.9729351	
Number of nodes:	50	
Number of sending nodes:	50	
Number of receiving nodes:	2	
Number of generated packets: Number of sent packets:	24373 24355	
Number of forwarded packets: Number of dropped packets:	0 18	
Number of lost packets: Minimal packet size: Maximal packet size:	2 32 1060	
Average packet size:	529.2869	
Number of sent bytes:	13351096	
Number of forwarded bytes: Number of dropped bytes: Packets dropping nodes:	0 17080 0 1	

Figure 25: Simulation Information

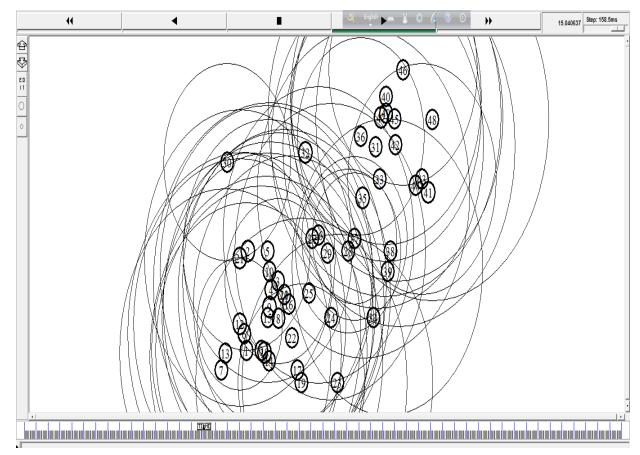


Figure 26: Position at Time t2=15.040637 ms(50 Nodes)

Sim	ulation End2End delays in seconds:	
Minimal delay (CN,ON,PID): Maximal delay (CN,ON,PID): Average delay:	0.001108714 (1,0,16447) 0.080974729 (1,0,23851) 0.03364114514	

Figure27: Simulation End2End delays in seconds (50 Nodes)

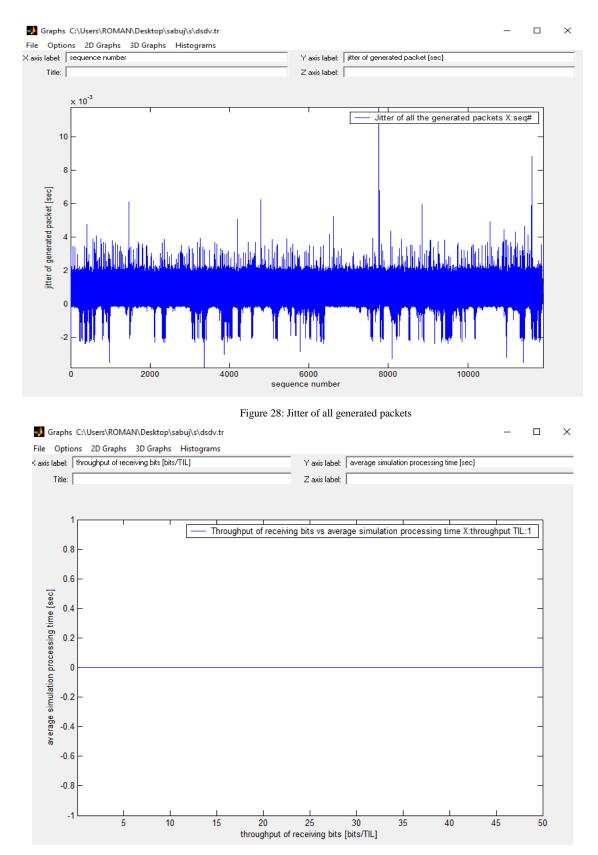
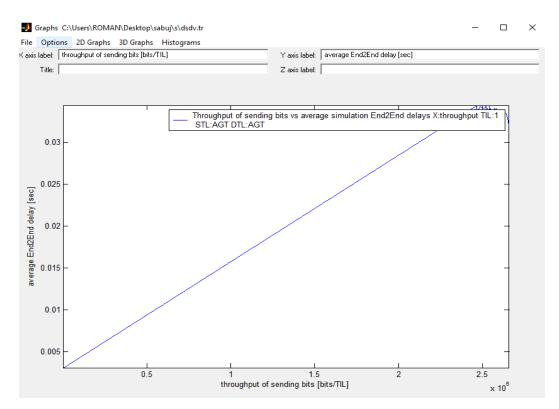
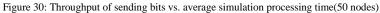


Figure 29: Throughput of receiving bits vs. average simulation processing time(50 nodes)





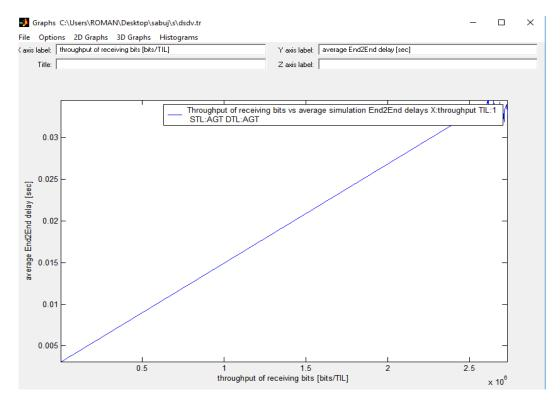


Figure 31: Throughput of receiving bits vs. average simulation End2End delays (50 Nodes)

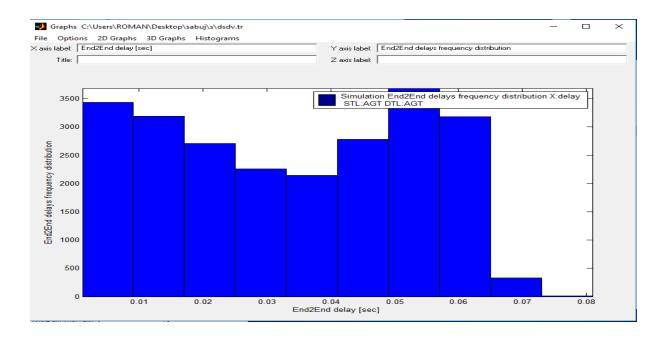


Figure32: Simulation end2end delay frequency distribution

RTR r -t 0.706920785 -s 25 -d -1 -p message -e 32 -c 2 -a 0 -i 21 -k RTR + -t 0.813327923 -s 34 -d -1 -p message -e 32 -c 2 -a 0 -i 23 -k RTR - -t 0.813327923 -s 34 -d -1 -p message -e 32 -c 2 -a 0 -i 23 -k RTR h -t 0.813327923 -s 34 -d -1 -p message -e 32 -c 2 -a 0 -i 23 -k RTR + -t 0.814785851 -s 36 -d -1 -p message -e 32 -c 2 -a 0 -i 22 -k RTR - -t 0.814785851 -s 36 -d -1 -p message -e 32 -c 2 -a 0 -i 22 -k RTR h -t 0.814785851 -s 36 -d -1 -p message -e 32 -c 2 -a 0 -i 22 -k RTR r -t 0.815342041 -s 35 -d -1 -p message -e 32 -c 2 -a 0 -i 22 -k RTR r -t 0.815342057 -s 31 -d -1 -p message -e 32 -c 2 -a 0 -i 22 -k RTR r -t 0.815342082 -s 49 -d -1 -p message -e 32 -c 2 -a 0 -i 22 -k RTR r -t 0.815342114 -s 33 -d -1 -p message -e 32 -c 2 -a 0 -i 22 -k RTR r -t 0.815342133 -s 40 -d -1 -p message -e 32 -c 2 -a 0 -i 22 -k RTR r -t 0.815342171 -s 47 -d -1 -p message -e 32 -c 2 -a 0 -i 22 -k RTR + -t 0.826428423 -s 22 -d -1 -p message -e 32 -c 2 -a 0 -i 24 -k RTR - -t 0.826428423 -s 22 -d -1 -p message -e 32 -c 2 -a 0 -i 24 -k סיידים

Figure33: NAM file of DSDV (50 Nodes)

4.4.4 Delay over all routing protocol

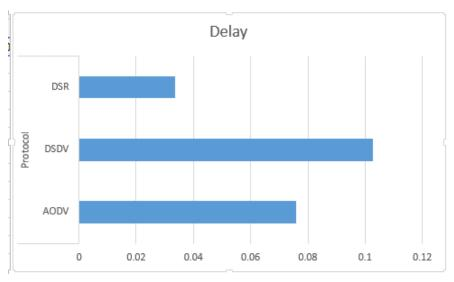


Figure 34: Delay of routing protocols

5. Simulation Study

The routing protocols which we consume imitation remain DSDV, AODV and DSR, DSDV are individual use for create relationship of how a large amount better/worse the MANET protocol remain while an ordinary practical protocol.

5.1 Measurements

Earlier than we are going to the authentic simulation, we will argue while parameter ([5] M.Scott Corson, 1998)that remain motivating to calculate when study routing protocols in an Ad-Hoc system. There remain 2 major routine events that remain largely exaggerated by the routing procedure, the regular end-to-end throughput (quantity of service) and the standard edge-to-edge holdup (quality of service).

5.1.1 Quantitative metrics

The capacity that we consume conduct can be understood from two angels: on the outside and inside. The outside interpretation is what the claim/consumer understands and the interior view is how the steering etiquette performs. The outer size is essentially the edge-to-edge throughput and holdup. The inner actions can extra be alienated into steering accurateness and steering competence.

• Steering competence: How much of the sent data is in reality deliver to the target? How much navigation overhead is requisite to find route?

5.2 Simulation setup

In this ingredient we will represent how the reenactments are complete. We have completed 4 distinct kinds of reenactments:

Flexibility recreation: We rise and fall the portability to perceive how it influence the diverse measurements that we are estimating.

Offered stack recreations: We change the heap that we offer the network, to perceive how the convention carries on when for instance the heap is high.

Network measure reenactments: We differ the number of hubs in the organization.

Realistic recreations: A couple of reasonable situations were structured. These reproductions don't give a general perspective of the convention, however rather tests certain qualities of the conventions.

Since we had characteristic adaptation of both AODV and DSR we chose to at first analyze the diverse forms of a like convention. After that we completed a progressively broad examination where we utilized one form of every convention and looked at them against DSDV. The correlations made are in this way:

The explanation behind picking DSR without listening stealthily in the last examination is as referenced prior this is increasingly reasonable. Security highlights like encryption will preclude spying later on. The decision of AODV with equally connection layer hold up and Hello messages that made on the grounds that above all else, interface layer bolster is likely a need to accomplish an execution that is sufficient and also in light of the fact that the expulsion of hi messages to some degree changes the general usefulness of AODV. Evacuation of hi messages would obviously spare us from the overhead of the welcome messages, yet in addition makes the convention totally on-request. A broken connection must be identified when a bundle should be sent on the connection.

In all reproductions, with the exception of the reasonable situation reenactments, we have utilized a similar situation. The similar situations have distinctive parameter that influences the development designs. The parameters that are able to be altered are:

• Most speed: Each time a speed will be randomized it is randomized in the interim [most extreme speed].

• Number of hubs: This was steady amid the reproductions. We utilized 50 hubs for all imitation aside from the size reform where we differed the quantity of hubs.

• Environment estimate: determine the measure of the earth. We have utilized a size of 1000 x 1000 meter for all recreations with the exception of the reasonable reenactments where we have utilized 1500 x 900.

• Simulation time: the ideal opening for which the recreations will be kept running at. We have utilized a reenactment time of 250 seconds for all recreations with the exception of the practical reproductions where we utilized 900 seconds.

• Pause time: awkward moment time is the ideal opportunity for which a hub stops before randomizing another goal and the speed that will be utilized to achieve this goal. We possess utilized a delay energy for 1 second in all recreation.

A factor which we are not thought about with the situations is the way that a genuine individual isn't probably going to remain on a similar place if the association goes losing. A genuine individual is bound to discover a place

We are customary directional connections amid every one of our reproductions, i.e. the relations work likewise well in the two bearings. It is flawed though unidirectional relations are alluring when utilizing the IEEE 802.11 MAC gathering, since directional connections are vital if 802.11 affirmations should be utilized.

5.3 Classification

For what reason is there any requirement for grouping of steering conventions? On the off chance that one directing convention is prevalent than the other steering conventions for example in high portable conditions, why not generally utilize that steering convention? In the event that it handles high portable conditions, it ought to likewise be great at low versatile situations. All things considered, numerous parameters influence the conduct of the steering convention. It is additionally critical to perceive the require that is mandatory in a specific situation. The first situation, here perhaps more requirements for high throughput than there are for low deferral. The second situation there is possibly more requirement for little deferral and so forth.

This is ending up increasingly more imperative now, specifically when dynamic systems ([29] *Wetherall, 1996*) is turning into a fascinating issue in systems administration. Dynamic systems administration implies that you add client controllable abilities to the system. The system is never again seen an aloof mover of bits, yet rather as a progressively broad calculation motor. This makes it feasible for example to modify the steering convention relying upon the situation. You could essentially send the directing convention and let it introduce itself into the hubs.

Mobile network

As recreation results appear, the versatility of the system incredibly influences the execution of the conventions. It is urgent that the convention capacity to identify broken courses is quick.

DSDV

While DSDV is that needy on its occasional updates, its capacity to manage a dynamic topology is exceptionally poor. It has a deprived capacity to quick identify conked out connections and sets aside opportunity to join. This convention should be evaded for use in specially appointed systems where it is necessary to manage visit evolving topology. This convention could anyway be a possibility for systems that are static amid extensive stretches of period.

AODV

The first AODV convention utilizing just HELLO mail as connection rupture location demonstrates poor outcomes as portability increments. This convention needs better connection breakage location. Utilizing lower layers, for example, MAC to recognize transmission mistakes can accomplish this. On the off chance that this is utilized, the convention really demonstrates a decent execution. This convention is an unmistakable decision for exceedingly portable systems.

DSR

This convention is very advanced and furthermore demonstrates great outcomes in the reenactments. The convention could be utilized in exceptionally portable systems and also static systems.

5.4 Size of networks

When discussing the span of a system, it isn't just the quantity of hubs in the system that is of intrigue. The territory that the hubs are spread out over is likewise intriguing. This essentially chooses the availability of the system. An extensive zone with numerous hubs may cruel longer courses then for a littler region with a similar number of hubs. In the meantime, numerous hubs near one another mean a higher crash likelihood.

DSDV Routing Protocol

This convention is not scale well. Its utilization of intermittent communicates confines the convention to little systems. On the off chance that the convention would be utilized in substantial systems, the meet time to an enduring state would increment when courses go all over. The goal is that refreshes must engender from one end of the system to the next.

AODV Routing Protocol

Its convention balance well, and could be utilized in both little and medium measured systems. The blend of on-request and separation scale makes this convention reasonable for substantial systems also. The data that every hub must store for each needed goal is somewhat little contrasted with for example DSR that needs to store entire source courses. In expansive systems in any case, the engendering of solicitations to all hubs is a misuse of assets. A superior arrangement is most likely to separate the system into groups or zone, as for example ZRP and CBRP.

DSR Routing Protocol

This convention has a few impediments with regards to the measure of the system. A bigger system regularly implies longer courses and longer courses imply that the source overhead in every bundle develops. The present execution restricts every parcel to convey a source course of maximal 16 bounces. This can obviously be balanced; however, one should remember the substantial transparency this situation. One could envision a system with 20 hubs associated in a straight line. At that point this execution would not figure out how to course to all hubs. We thusly suggest this convention for little and average estimated systems.

5.5 Improvement

The reenactments have demonstrated that DSR with and with no listening silently and AODV routing protocol forms that consumption interface layer bolster has the general best outcome in all reproduction. DSR has as referenced before the preferred point of view that it adjusts more information for each request it passes on. If a require goes from S to D and the appropriate response from D to S, S will take in the course to each and every intermediary course among S and D. This implies it isn't vital to express the equal number of solicitations as AODV. The source steering approach is as a result great in the course revelation and course upkeep cases. Be that as it may, source directing isn't alluring to use for information parcels. As a matter of first importance, it includes a great deal of overhead. Above and beyond it isn't as customary with respect to case remove vector or connection communicates that are broadly utilized in wired systems.

Our plan is along these appearances to carry out a gathering that is a blend of source directing and get rid of vector. Source steering ought to be utilizing in course disclosure and path maintenance stages. This stage would likewise incorporate that the direct tables where set up as needs be amid the spread of the solicitations and answer. At the point when the in-succession parcels are sent a partition vector calculation ought to be utilized. The letters are just sent to the following jump as per the steering table. This in mix with that the convention stores a few courses for every goal would most likely mean a convention with an carrying out that is astoundingly better than the gathering that have been recreated in this ace scheme.

6 Implementation study

The usage examines that be led at Ericsson Mobile information Design in Gothenburg ([28] Köpman) has executed the AODV convention. The objective was to convey a operational directing convention as indicated in the first AODV breeze ([19] Perkins, 1998)

6.1 Design

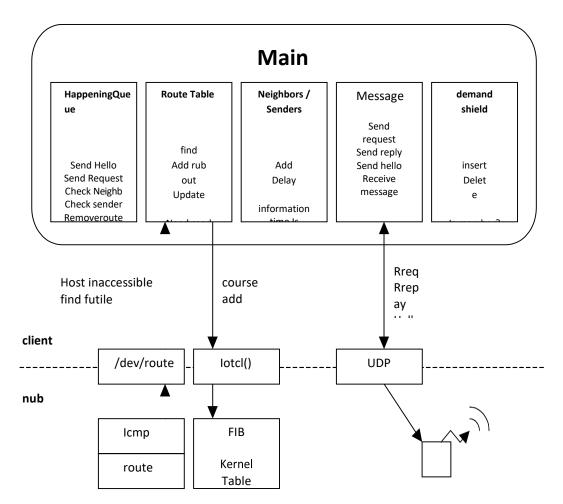


Figure35: Overview of AODV daemon

The practice which is done just be painstaking as a model to affirm the dexterity of AODV. It is actualized as a daemon in client space. The positive position with this is troubleshooting and difficult is a lot simpler to do. A last execution ought to be made in piece space with more efficient plan. Consequently, relinquish the measured plan and advance the code to go really quick.

Figure 27 shows the devise of the user room daemon and how it interacts with the kernel code. The different module will be explained in the following chapters.

6.1.1 Main

Fundamental ties together all different modules of the client space daemon. It is additionally in fundamental that the AODV explicit code lies.

6.1.2 Event queue

- Line for occasion that should be performs at specific occasions. These occasions include:
- intervallic Hello messages
- Send / retransmit direction requirements
- Hello rest

6.1.3 Route table

This element is an against the sub modules Daemon Table and Kernel Table. It deals with these two, so at the time we need to query or change a course from the Main; you just need to complete one call to this module rather than two to the both sub modules. The passages in Daemon Table module have every one of the fields that is required for AODV, arrangement number, rundown of dynamic neighbors, etc. The activities bolstered are Lookup, Add and Delete. The Kernel Table is certainly not a table in the sense Daemon Table is, rather this sub module just speaks with the part, sending messages about including and erasing sections and gets netlike need-course messages.

6.1.4 Neighbors /senders

Monitors the neighbors of a hub. A neighbor is a host that sends/gets hi messages that is expressly gotten/sent by another center. At first it was felt that the Wave LAN cards would deal with this, yet it was not the situation. The flag quality and the range were diverse between the hosts. To have the capacity to ensure bi-directional connection, the idea Sender was included

6.1.5 Request buffer

This plentiful stops is the system of being flooded by many requests for the same address and the buffer supplies previously process requests

6.1.6 Message

To manage distinctive kinds of messages that the daemon can send and get. These messages are given below:

- Hello message
- Route Request
- Route Reply

6.2 Testing

The principle of taxing the execution is to verify that the accomplishment works suitably and to see if the show is suitable for real life applications.

6.2.1 Performance

No real completing tests were finished. The outcomes for so combine of hubs would delude. Rather tests with authentic application like Netscape and Telnet were finished. The issues that happened with these tests were identified with the on-request nature of AODV. Telnet for example income have inaccessible when attempting to telnet to a PC on the primary endeavor. The second endeavor anyway is effective. The reason is that when Telnet makes its first endeavor, no course to the goal exists. This will result in a mistake meaning from the part to Telnet, in the interim as another demand is sent to the neighbors. This ask for will in the long run determine a course to the goal and it is introducing in the steering table. At the point when Telnet influence a second endeavor to interface with a similar host, a course will as of now exist in the directing table and telnet will effectively achieve the goal have.

The answer for this issue is really to deal with the mistake messages that the part sends to the application. The blunder message ought to be supported and if a course isn't found in a precise measure of time, the mistake message ought to be sent to the use; however, on the off chance that a path is really discovered the blunder message can be likely of.

6.3 Problems / Limitations

Troubles that occur during the accomplishment include:

Address: The present model necessitates that every hub taking an interest in the system have a predefined one of a kind IP-address. There is an incredible constraint for a dynamic doled out IP-address business, which doles out hubs IP-addresses as they enter the system. IPv6 holds usefulness. This replica is anyway improved the condition IPv4 so no thought has been done to perform such usefulness

Three-way handclasp: To ensure bi-directional relatives, a three-way handshake was important for the salutation messages previously two hubs can be sure of interchange hubs presence. The handshake utilizes piggyback. It connects a rundown of all hubs it gets hi messages from to the welcome post it sends. At the point when a hub gets a welcome message and discovers its own location in the connected show it will add the transfer hub to its own rundown of neighbors which it has bi-directional connects to. These Hello message rather than one squander data transfer capacity.

Temporary routes: At the point when a demand is communicated from a hub, it will spread through the system and in the meantime introduce an impermanent course back to the source. The issue with this impermanent course is as a matter of first importance that the demand is uninformed of if the course ever will be utilized and besides who resolve utilize it. This implies it doesn't know the self-motivated neighbors that are utilizing this section and can accordingly not illuminate these neighbors if a connection ought to go down on this course. The arrangement that was actualized varies to some degree what was done in the reproduction examine. The arrangement is to store the brief courses independently and just introduce them in the steering table when the course answer is engendering back through the system.

6.4 Improvements

The major improvements are given below

- Link cover hello: The expansion of connection layer input from 802.11 would altogether build the execution as the reenactment contemplate has appeared.
- In all courses to a goal, not just the one we are right now utilizing. On the off chance that a course goes down because of a connection disappointment, the following put away course would be attempted before another demand is to be sent. This spares a ton of overhead and makes the deferral to some degree littler.

6.5 Implementation conclusions

The practice of the AODV caucus has demonstrated that it is conceivable to motivate these conventions to work, in actuality. It should anyway be noticed that authentic for this situation just comprised of five PCs. The AODV model has likewise given some knowledge into the issues that emerge when attempted to run genuine application on an impromptu scheme. Applications like Netscape and Telnet get have unapproachable in the primary endeavor. The next attempt finds the course effectively. This has to do with the on-request emphasize of AODV routing protocol.

7 Conclusions

7.1 Results

In this simulation we have exposed and here three routing protocols are used and which routing protocol is suitable and best for this scenario and we take the same parameters for all the routing protocols. It is anyhow important to have a type of criticism from the relationship coat meeting like as IEEE MAC 802.11 when joins go here and there or for neighbor disclosure. To just be reliant on intermittent messages at the IP-level will result in a high level of bundle misfortunes aside when versatility builds a bit. The reenactments have additionally appeared progressively regular kinds of convention like DSDV have an extraordinary decline in finishing when versatility increments and are subsequently not appropriate for portable specially appointed systems.

AODV & DSR routing protocols whose have in universal shown a decent execution additionally when portability is high. DSR is anyway founded on source steering, which implies that the byte overhead in every bundle can authority the aggregate byte overhead in the system radically when the offered load to the system and the span of the system increments. In these circumstances, a jump by-bounce based steering convention like AODV is progressively beautiful. One favorable position with the source directing methodology is anyway that in its course disclosure activity it adapts more courses. Source steering is anyway not attractive in conventional sending of information parcels as a result of the extensive byte overhead. A mix of AODV and DSR could in this way be an answer with far and away superior execution than AODV and DSR.

Another key outlook while assessing these conventions is to test them in sensible situations. We have tried them in one situation. AODV had the best execution. the source course in every packet makes AODV a decent exchange hopeful. It has nearly as great execution.

In portion when a course was required by the application & the course which did not exist in the directing table, the portion educated the utilizations of an association mistake before giving the navigation meeting enough time to discover a course.

So, we find out that the AODV is perfect for this type of setting.

7.2 Further Studies

Offhand frameworks organization is a fairly hot thought in PC correspondences. This suggests there is much study going on and various issues that outstanding part to be lit up. As a result of confined time, we have quite recently fixated on the guiding traditions. At any rate there are various issues that could be obligated to also ponder. As a matter of first importance, the test system condition could be moved forward. These are only a portion of the enhancements that could be made:

- More steering conventions, for example TORA, ZRP and CBRP.
- Measurement of figuring intricacy.
- Secondly, there are numerous issues identified with impromptu systems that could be liable to additionally examines:
- Simulations which mull over unidirectional connections.
- Some kind of investigation of whether numerous little control messages are all the more exorbitant to send as far as assets than less huge control message
- Security: A critical issue that must be considered is the security in an impromptu system. Directing conventions are ideal objectives for pantomime assaults. Since impromptu systems are framed without brought together control, security must be taken care of in a dispersed manner. This will most likely imply that IP-Sec [14] validation headers will be conveyed, and the important key administration to appropriate keys to the individuals from the impromptu system.
- Quality of Service (QoS): What needs are there for Quality of Service in a specially appointed system? This is identified with what the systems really will be utilized for.
- Hand-over of ongoing traffic between hubs. By what method should constant traffic easily be given over to another hub when a course goes down? Should flood be utilized before a course is found?
- Multicast: We have just taken a gander at uncast directing. Multicast steering is likewise a interesting issue that must be considered.

- Associating off the cuff frameworks to the Internet through entries: How might you interface a uniquely selected framework to the Internet? It is absurd to just incorporate the path as default in the coordinating tables. This would infer that centers without a course to an unequivocal objective would be matched to the Internet.
- Mobile IP: Integration of portable IP into specially appointed systems.
- Addressing of hosts: How should the hosts in a specially appointed system be tended to? What occurs in the event that one specially appointed system is apportioned in to two separate systems or two unarranged systems are changed into one new bigger impromptu system?

8. References

- [1] Routing protocols in wireless ad-hoc networks An implementation studyUppsala: Uppsala University
- [2] A performance Comparison of Multi-hop Wireless Ad Hoc Network Routing Protocols1998Dallas TexasYih-Chun Hu and Jorjeta Jetcheva
- [3] A performance comparison of the Temporally-Ordered Routing Algorithm and Ideal Link-state routing 1998In Proceedings of IEEE Symposium on Computers and Communication
- [4] Ad Hoc On Demand Distance Vector (AODV) Routing1998Internet draft, draft-ietf- manet-aodv-01.txt
- [5] Ad Hoc On Demand Distance Vector (AODV) Routing1998Internet draft, draft-ietf- manet-aodv-02.txt
- [6] *AMRoute, "Adhoc Multicast Routing Protocol"*1998Internet draft, draft- talpade-manet-amroute-00.txt
- [7] An Ethernet Address Resolution Protocol or Converting Network Protocol Addresses to 48.bit Ethernet Address for Transmission on Ethernet Hardware 1982RFC-826, MIT
- [8] An Internet MANET Encapsulation Protocol (IMEP) Specification1998Internet draft, draft-ietfmanet-imep- spec01.txt
- [9] Cluster Based Routing Protocol (CBRP) Functional specification1998Internet draft, draft-ietfmanet-cbrp-spec-00.txt
- [10] Computer Networks A Systems ApproachSan FranciscoMorgan Kaufmann Publishers Inc
- [11] Core Extraction Distributed Ad hoc Routing (CEDAR) Specification1998Internet draft, draft-ietf-manet-cedar-spec-00.txt
- [12] Data Networks 2nd ed1992New JerseyPearson
- [13] Dynamic source routing in ad hoc wireless networks, In Mobile Computing, edited by Tomasz Imielinski and Hank Korth, chapter 5, pages 153-181Kluwer Academic Publishers
- [14] Highly dynamic Destination-Sequenced Distance-Vector routing (DSDV) for mobile computer
- [15] Mobile Ad Hoc Networking (MANET): Routing Protocol Performance Issues and Evaluation Considerations1998Internet-Draft, draft-ietf-manet-issues-01.txt
- [16] *Mobile Ad Hoc Networking Terminology*1997Internet draft, draft-ietf-manet-term- 00.txt
- [17] Mobility support, Mobile IP and Wireless Channel Support for ns-2
- [18] *ns notes and documentation*1998UC Berkeley, LBL, USC/ISI, and Xerox PARC
- [19] *Optimized Link State Routing Protocol*1998Internet draft, draft-ietf-manet-olsr-00.txt
- [20] Protocols for adaptive wireless and mobile computing1996In IEEE Personal Communications

- [21] *Routing in communication networks*New Jersey, Prentice Hall
- [22] Security Architecture for the Internet Protocol1998Internet draft, draft-ietf-ipsec-arch-sec-07.txt
- [23] *Temporally-Ordered Routing Algorithm (TORA) Version 1: Functional specification*1998Internet draft, draft-ietf-manet-tora-spec-01.txt
- [24] The CMU Monarch Projects Wireless and Mobility Extensions to ns
- [25] *The Dynamic Source Routing Protocol for Mobile Ad Hoc Networks*1998Internet Draft, draft-ietf-manet-dsr-00.txt
- [26] *The Zone Routing Protocol (ZRP) for Ad Hoc Networks*1998Internet draft, draft-ietfmanet-zone-zrp-01.txt
- [27] *Towards an active network architecture*1996San JoseIn Multimedia Computing and Networking 96
- [28] URL: http://www.ietf.org/html.charters/manet-charter.html1998Work in progress
- [29] Wireless Communications: Principles and PracticeNew JerseyPrentice Hall
- [30] Wireless LAN Medium Access Control (MAC) and Physical Layer (PHY) Specifications1997New YorkThe Institute of Electrical and Electronics Engineers