HELPING HAND BD: A WEB BASED APPLICATION

 \mathbf{BY}

NAHID HASAN ID: 152-15-5853

MD NASIM HOSSAIN ID: 152-15-5665

MORIOM AKHTER ID: 152-15-6073

This Report Presented in Partial Fulfilment of the Requirements for the Degree of Bachelor of Science in Computer Science and Engineering.

Supervised By

Anup Majumder

Lecturer

Department of CSE Daffodil International University

Co-Supervised By

Ahmed AL Marouf

Lecturer

Department of CSE

Daffodil International University



DAFFODIL INTERNATIONAL UNIVERSITY

DHAKA, BANGLADESH

May 2019

APPROVAL

This Project titled "HELPING HAND BD", submitted by NAHID HASAN, ID No: 152-15-5853, MD NASIM HOSSAIN, ID No: 152-15-5665, MORIOM AKHTER ID No: 152-15-6073 to the Department of Computer Science and Engineering, Daffodil International University has been accepted as satisfactory for the partial fulfillment of the requirements for the degree of B.Sc. in Computer Science and Engineering and approved as to its style and contents. The presentation has been held on 02 May, 2019.

BOARD OF EXAMINERS

Dr. Syed Akhter Hossain Professor and Head

Department of Computer Science and Engineering Faculty of Science & Information Technology Daffodil International University

Nazmun Nessa Moon Assistant Professor

Department of Computer Science and Engineering Faculty of Science & Information Technology Daffodil International University

Abdus Sattar Assistant Professor

Department of Computer Science and Engineering Faculty of Science & Information Technology Daffodil International University

Dr. Mohammad Shorif Uddin Professor

Department of Computer Science and Engineering Jahangirnagar University

Chairman

Internal Examiner

Internal Examiner

External Examiner

DECLARATION

We hereby declare that, this project has been done by us under the supervision of Anup Majumder, Lecturer, Department of CSE Daffodil International University. We also declare that neither this project nor any part of this project has been submitted elsewhere for award of any degree or diploma.

Supervised by:

Anup Majumder

Lecturer

Department of CSE

Daffodil International University

Co-Supervised by

Ahmed Al Marouf

Lecturer

Department of CSE

Daffodil International University

Submitted by:

Nahid Hasan

Nahid Hasan

ID: 152-15-5853 Department of CSE

Md. Norim Hossain

Md Nasim Hossain

ID: 152-15-5665

Department of CSE

lorelom Akhter

Moriom Akhter ID: 152-15-6073 Department of CSE

ACKNOWLEDGEMENT

First we express our heartiest thanks and gratefulness to almighty God for His divine blessing makes us possible to complete the final year project/internship successfully.

We really grateful and wish our profound our indebtedness to **Anup Majumder**, **Lecturer**, Department of CSE Daffodil International University, Dhaka. Deep Knowledge & keen interest of our supervisor in the field of "*Internet of Things*" to carry out this project. Her endless patience, scholarly guidance, continual encouragement, constant and energetic supervision, constructive criticism, valuable advice reading many inferior draft and correcting them at all stage have made it possible to complete this project.

We would like to express our heartiest gratitude to **Dr. Syed Akhter Hossain**, Professor and Head, Department of CSE, for his kind help to finish our project and also to other faculty member and the staff of CSE department of Daffodil International University.

We would like to thank our entire course mate in Daffodil International University, who took part in this discuss while completing the course work.

Finally, we must acknowledge with due respect the constant support and patients of our parents.

ABSTRACT

Presently the season of web innovation. This time web is the most exoteric correspondence media on the planet. We lead this innovation to digitalize an urgent piece of genuine that is gathering pledges crusade. There are individuals who are holding magnanimously outlook to help humankind by methods for making gift support for the weak and impecunious individuals. In this unique situation, we conceptualized venture on "Assistance Helping System: (Give so others can live)" to encourage these assets from various classification giver to the last recipient, the general population. In this framework contributor searcher or client can join as a part. When he/she turn into a part after then he/she make a crusade for gift. The battle was pending and no one but administrator can affirm the crusade with satisfy terms and condition. At the point when a part post any crusade, the part should present his/her profile subtleties and battle subtleties by contact mail or contact specifically "Assistance Helping System's" office/administrator board/supervisory group. In this undertaking, we distinguish prerequisite dependent on functional associations with various partners. The necessity is changed into a web based application for fitting precise cooperation. The framework is actualized on PHP and MySQL stage. The framework is tried and surveyed for agreeable execution. Later on, the framework will be additionally expanded dependent on changes in prerequisites.

TABLE OF CONTENTS

CONTENTS	PAGE
Approval	ii
Declaration	iii
Acknowledgements	iv
Abstract	V
CHAPTER 01: INTRODUCTION	1-3
1.1 Introduction	1
1.2 Motivation of work	1
1.3 Objectives	2
1.4 Expected Outcome	2
1.5 Report Layout	3
CHAPTER 2: BACKGROUND	4-6
2.1 Introduction	4
2.2 Related work	4
2.3 Comparative Studies	5
2.4 Scope of the Problem	5
2.5 Challenges	6

CHAPTER 3: PREREQUISITE SPECIFICATION	7-15
3.1 Business Process Modelling	7
3.2 Requirement Collection and Analysis	8
3.3 Use Case Modelling and Description	9
3.4 Logical data model	14
3.5 Design Requirements	15
CHAPTER 4: DESIGN SPECIFICATION	16-30
4.1 Front-end Design	16-25
4.2 Back-end Design	26-28
4.3 Interaction Design and UX	28
4.4 Implementation Requirements	29-30
CHAPTER 5: IMPLEMENTATION AND TESTING	31-40
5.1 Implementation of Database	31
5.2 Implementation of front-end design	34
5.3 Implementation of Interaction	34
5.4 Testing Implementation	35-39
5.5 Test Results and Reports	39-40
CHAPTER 6: CONCLUSION AND FUTURE SCOPE	41-42
6.1 Discussion and Conclusion	41
6.2 Scope for Further Developments	42
REFERENCES	43-44

APPENDICES	
Appendix A: Project Reflection	45
Appendix B: Related Websites	46
Appendix C: MySQL	46-47
PLAGIARISM REPORT	48

LIST OF FIGURES

FIGURES	PAGE NO
Figure 3.1: Business Process Model	8
Figure 3.2: Waterfall Model	9
Figure 3.3: Member Use case diagram	11
Figure 3.4: Donor use case diagram	13
Figure 3.5: Admin use case diagram	14
Figure 3.6: Logical data model	16
Figure 3.7: E-R Diagram model	15
Figure 4.1: Home page menu bar and slide	17
Figure 4.2: Successful campaign	18
Figure 4.3: Latest campaign	19
Figure 4.4: Home page counter	20
Figure 4.5: Join a volunteer	20
Figure 4.6: Footer part	21
Figure 4.7: How it works	21
Figure 4.8: Member sign up from	22
Figure 4.9: Member log in	23
Figure 4.10: Member dashboard	23
Figure 4.11: Add new campaign	24
Figure 4.12: Admin dashboard	24
Figure 4.13: Campaign details	25
Figure 4.14: Volunteer registration forms	25
Figure 4.15: Search category	26
Figure 4.16: Helping form	26
Figure 4.17: Helping hand Helping system database	27
Figure 4.18: Member table	28

Figure 4.19: Campaign table	28
Figure 4.20: Volunteer table	29
Figure 5.1: Registration Process	33
Figure 5.2: Authentication Rule	34
Figure 5.3: Member_id	34
Figure: Plagiarism Report	48

LIST OF TABLES

TABLES	PAGE NO
Table 2.1 Comparative Studies	5
Table 3.1 Use case description of Members	10
Table 3.2 Use case description of Login	11
Table 3.3 Use case description of donor	12
Table 3.4 Use case description of admin login	13
Table 3.5: Use case description of Admin panel	13
Table 5.1: Testing Implementation	35-39
Table Appendix B: Related applications	46

CHAPTER 1

INTRODUCTION

1.1 Introduction

The principle motivation behind this venture is proliferate a decent correspondence between a giver, who needs to give and give searchers who needs. They are impart each other in this site or they can meet physically in the event that they need. Client can make a crusade that is distributed in most recent battle. Anybody can see that and in the event that they wish, at that point they can give any crusade. Administrator can control this framework.

1.2 Motivation of work

Bangladesh is one of the world's most thickly populated nations with 150 million individuals, 31% of whom live underneath the national neediness line of US\$2 every day. Notwithstanding, Bangladesh's extraordinary destitution rate dropped to 12.9 percent in 2016, referenced by the World Bank. Just about 33% of the populace are denied their essential needs. We can guarantee their fundamental needs by making give. Web based 'assistance gift framework' is a smart thought for making reserves [1].

Bangladesh is additionally a place that is known for cataclysmic events. The seaside morphology of Bangladesh impacts the effect of common dangers on the region. Bangladesh experiences floods, tornados, storm flood, riverbank disintegration, seismic tremor, dry spell, saltiness interruption, flame and torrent. Violent winds and floods especially caused huge harms.

In any case, each year a lot of give are required for the powerless individuals. To address this tenacious issue the internet 'assistance gift framework' backings to build up their monetary condition. With activities around the Bangladesh, the online assistance gift framework can distinguish nearby needs and offer best employments of the gifts that engage the destitute individuals and help move them from neediness to monetary independence [2].

1.3 Objectives

Objectives are conferred below.

- Creating an online base Helping system for fundraising in Bangladesh. It is an online based, system
 the transaction from donor to the donor seeker is diaphanous.
- Make an easy way to give Helping, where donor can donate from home if they have interested to donate.
- This site is created to help financially insolvent people, autistic people, students who need financial help to continue their study, and calamity affected people, medical help and many other kinds of helpless people through an automated system, where the donor has the privilege to check his funds proper utilization.
- To help different kinds of local fund-raisings organization to rising their fund easily.
- To inspire the donor to make a Helping for raising funds for helpless people.
- Make awareness in the poverty relief in Bangladesh.
- Help to insure the basic needs food, clothing, residence all lower-case, education and medical support for the people.
- To create awareness about make Helping through online.
- Make an opportunity for the people who want to contribute of social development by donating in Bangladesh.

1.4 Expected Outcome

This motivation behind this venture is to build up a web base webpage that will be utilized in making gift crusade and gather gift from the contributor. We need to ensure that giver searcher can get gather anticipated gift objective. In addition, all administrations contact and help when need. We are biased to improve for our nation. To achieve our goal, we have spoken to our objectives and destinations in this part. We need to a decent mankind practice for our nation.

1.5 Report Layout

Chapter 1: Introduction

In this section, we have examined about the presentation, inspiration, destinations and anticipated result of the venture. Later pursued by the report format.

Chapter 2: Background

We discuss about the background circumstances of our project. We also talk about the related works, comparison to other candidate systems, the scope of the problem and challenges of the project.

Chapter 3: Requirement Specification

This chapter is all about the requirements like business process modelling, the requirement collection and analysis, the use case model of the project and their description, the logical data model and the design requirements.

Chapter 4: Design Specification

In this chapter all the designs of the project. Front-end design, back-end design, interaction design and UX, and the implementation requirements.

Chapter 5: Implementation and Testing

This chapter contains the implementation of database, front-end designs, interactions, test implementation and the test results of the project.

Chapter 6: Conclusion and Future Scope

We discussed about the conclusion and the scope for further developments, which pretty much derive about the project.

CHAPTER 2

BACKGROUND

2.1 Introduction

In this part, we endeavour to portray about existing web base gift website or comparative arrangements and talks about which will vary our site from those current applications. The restriction and issue of the current site will depict in this section. At long last presents with the extent of the issue and the difficulties of our undertaking.

2.2 Related Work

In this part, we will in the blink of an eye depict some current or related site; every one of them are presently in web. We can condense arrangement strategies and useful prerequisites from them. As per their highlights of functionalities executed, we can separate them into various gatherings [1].

By and large, there are two sorts of raising money.

- A. Profitable raising money and
- B. Non-productive raising support

2.2.1 Profitable Gathering Pledges:

Gainful raising money allude to the distinguishing proof and requesting of givers or different wellsprings of capital for productive associations. The principle focus of beneficial raising support is making benefit by gathering reserves. In gainful raising support framework, reserves are gathered as cash-flow to contribute for makes benefit. Diverse kind of NGO, Community club, social improvement bank and so forth is the case of productive raising money association [1].

2.2.2 Non Gainful Gathering Pledges:

Then again, non-gainful gathering pledges allude to recognizable proof of contributors who give valuable personality. In non-beneficial raising money giver, give cash for interest free. Contributor has no enthusiasm to make benefit here. Philanthropy establishment, religious establishment, government offices and so forth are the case of non-gainful raising money association.

2.3 Comparative Studies

Comparative studies between existing web base site and our project.

Table 2.1 Comparative Studies

Parameter	https://jaago	http://www.b	http://www.bd	Project.co[23]	Our project
	.com.bd[20]	looddonorsbd.co	rcs.org/donate		
		m [21]	[22]		
Focus group	Education	Blood donor	Community to disaster relief	Youth people to build- up their start-up and fundraising with their creativity	Open platform to all category
Features	* See their running campaign.	* See blood group with district and contact address.	*User see recent disaster relief campaign and if they wish, they can donate	* User can sign up. * Log in and post their project to get fundraising	User can sign up User log in and post any type of
	*Don or can donate their running campaign.	*User can registration as a blood donor .	*They can registration as a member and volunteer.		 campaign. Register as a volunteer for a particular campaign.
Availability	Web/ Internet	Web/Internet	Web/Internet	Web/Internet	Web/Internet

2.4 Scope of the Problem

Bangladesh is a creating nation. We are not completely monetarily self-subordinate. An extensive number of individuals are live in underneath the destitution line. Needy individuals are not ready to satisfy their fundamental needs. Bangladesh is additionally a place that is known for cataclysmic event. Consistently different catastrophes like flood, tornado, and violent wind are happened in Bangladesh.

In this circumstance, we need crisis assets to help individuals. Nonetheless, consistently a lot of assets are required for the powerless individuals. To expand the financial state of destitute individuals we have to help them by give them and making reserves. Many created nation are raising their assets through on the web. Online raising money is especially prevalent here. Be that as it may, Bangladesh isn't commonplace about web based raising money framework. In Bangladesh, numerous associations are work to raising support. Be that as it may, they are gather cash physically. It kills our time and need a ton of work to raising assets. That is the reason online raising support is such a great amount of fundamental in Bangladesh.

2.5 Challenges

When you need to accomplish something then unquestionably you need to confront a few difficulties and hindrance. Consequently, our venture has a few difficulties as well.

Right off the bat, we face some issue while advancement as we are new in this stage. We endeavoured to actualize it as most ideal as blunder free still we need additionally testing to guarantee it. Furthermore, our venture is tied in with raising support. In this manner, if the general population don't give the battle so it will be difficult to get anticipated gift. Then again we all dependent with Facebook, twitter, snap-talk and numerous other internet based life so it will hard to occur a few times for it. Every one of those things may test for us.

CHAPTER 3

PREREQUISITE SPECIFICATION

3.1 Business Process Modelling

Business process displaying is the explanatory portrayal or delineation of an association's business forms. As a matter of fact, business process demonstrating is a strategy, which is use for speaking to the procedure of a framework. Likewise, the present procedure might be improved, broke down and computerized. In here, we have characterized our plan of action utilizing the Data Flow Diagram. Information Flow Diagram portrays how the information is process in our framework. In the accompanying figure, we draw a dimension 1 Data Flow Diagram for our framework.

Figure 3.1 demonstrates the Data stream outline of the framework.

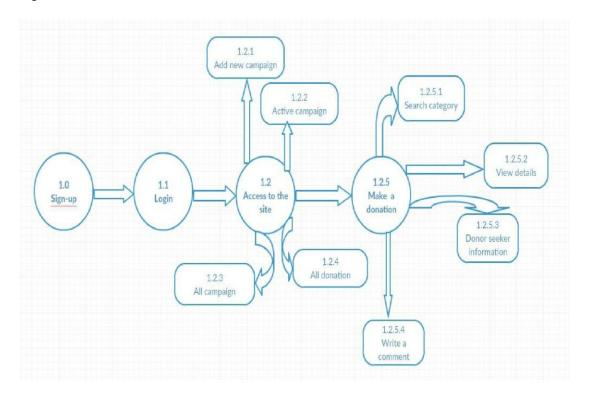


Figure 3.1: Business Process Model

3.1.1 Waterfall Model

The cascade display is an established model utilized in framework improvement life cycle to make a framework with a straight and consecutive methodology. It is named as cascade on the grounds that the model grows methodically starting with one stage then onto the next in a descending manner. This model is isolated into various stages and the yield of one stage is utilized as the contribution of the following stage. Each stage must be finished before the following stage begins and there is no covering of the stages. In this task, we are fundamentally pursue cascade show. [6].

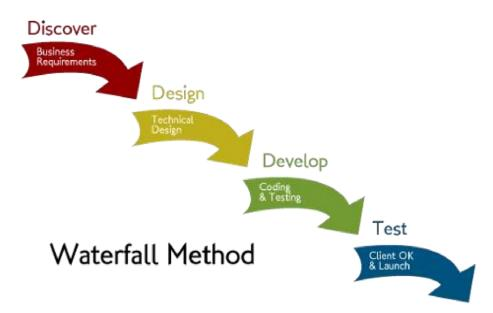


Figure 3.2 demonstrates the cascade show chart of this framework.

Figure 3.2: Waterfall Model [6].

3.2 Requirement Collection and Analysis

When the visioning stage is finished, the time has come to accumulate and investigate prerequisites for our undertaking, framework or whatever else we are arranging. Now, usually helpful to distinguish a littler subset of the partner amass who can work seriously with us on this. This is additionally a decent time to unite partners and key individuals from the improvement and usage group. In application organization, there are two sorts of prerequisites required, one is the useful necessity and the other is non-functional prerequisite [7].

Keep in mind this is just the first and most serious phase of prerequisites gathering. In a perfect world, necessities ought to be ceaselessly gathered, archived, dissected and refined all through the advancement procedure.

3.2.1 Functional Requirement

As indicated by our framework, there ought to have such a large number of utilitarian necessities like, part enrolment area, part login segment, make crusade, alter battle and erase battle segment, Donor enlistment segment, give section etc. in where just confirmed individual can get to [7].

3.2.2 Non-utilitarian Requirement

Non-utilitarian necessities in our venture are help to upgrade execution, memory expending, being increasingly effective; smoother task, and burden on rapidly as conceivable to our undertaking. Undertaking UI ought to be easy to understand and ravishing for superb client experience. It is anything but difficult to utilize and all the more well-disposed, progressively dependable and greater usefulness settled.

3.3 Use Case Modelling and Description

The utilization case display gives definite data about the practices for the framework or application that we are creating. It contains use case charts and action graphs that portray how clients collaborate with the framework. The utilization case display recognizes the prerequisites of the framework as far as the usefulness that must exist to accomplish the objectives set out by the client or to take care of an issue distinguished by the client. Use cases depict the significant practices that we recognize in the necessities and portray the esteem that the outcomes give the clients; they don't portray how the framework works inside. On-screen characters are the clients of the framework and speak to the distinctive jobs that individuals and different frameworks play when they connect with the framework. Use case outlines delineate the connection between the utilization cases and on-screen characters and movement graphs to depict the stream diagram of articles and control in each distinguished conduct.

3.3.1 Our framework's Utilization Case Diagram

Figure 3.3: it demonstrates the part Use case chart [10]

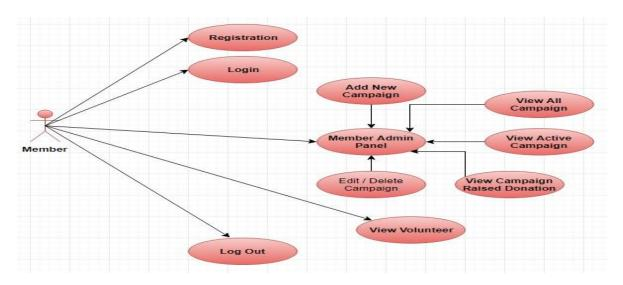


Figure 3.3: Member Use case diagram [7].

Table 3.1 Use case description of Members

Use case	Registration	
Primary Actor	Member	
Secondary Actor	Null	
Pre-condition	Null	
Scenario	☐ Enter valid full name	
	☐ Enter valid email address	
	☐ Enter password	
	☐ Enter Phone number	
	☐ Enter address	
	☐ Insert Image	
Post-condition	☐ Registration successfully or failed	

Table 3.2 Use case description of Login

Use case	Login
Primary Actor	Member
Secondary Actor	Null
Pre-condition	Registration
Scenario	Enter valid email addressEnter passwordSubmit
Post-condition	☐ Login successfully or failed

Figure: 3.4 it shows the donor use case diagram

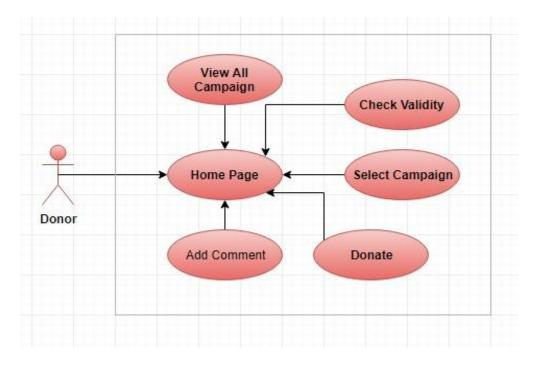


Figure 3.4: Donor use case diagram.

Table 3.3 Use case description of donor

Use case	Donor
Primary Actor	Donor
Secondary Actor	Null
Pre-condition	Null
Scenario	☐ View all campaign
	☐ Check validity of campaign
	☐ Donate a campaign
	☐ Add a payment method
	☐ Check out Helping
	Add a comment
Post-condition	☐ Be a volunteer

Figure 3.5: it shows the Admin use case diagram.

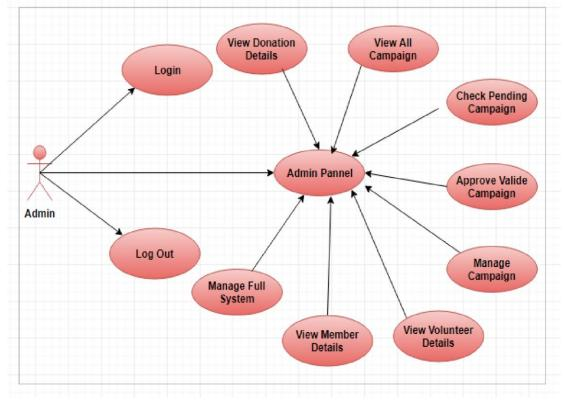


Figure 3.5: Admin use case diagram.

Table 3.4 Use case description of admin login

Use case	Login
Primary Actor	Admin
Secondary Actor	Null
Pre-condition	Null
Scenario	Enter valid email address
	• Enter password
	• Submit
Post-condition	☐ Login successfully or failed

Table 3.5: Use case description of Admin panel

Use case	Admin Panel
Primary Actor	Member
Secondary Actor	Null
Pre-condition	Login
Scenario	 Access profile Add new campaign Edit or delete campaign View active campaign
	View volunteersView total Helpings
Post-condition	☐ Log out successfully or failed

3.4 Logical information demonstrate

A coherent information demonstrates or consistent pattern is an information model of a particular issue space communicated autonomously of a specific database the executives item or capacity innovation (physical information show) yet as far as information structures, for example, social tables and segments, object-arranged classes, or XML labels. In here, we have characterized our consistent information demonstrate utilizing the database plan.

Figure 3.6 it shows the logical data model diagram.

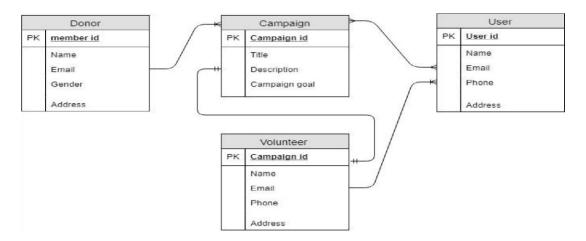


Figure 3.6: Logical data model.

3.4.1 ER Diagram of our framework

An Entity Relationship (ER) display in an information demonstrate that is outlines the connections between elements in a database. Our framework has three substances Admin, Donor and Client. The connection between the substances is appear in the accompanying figure [15].

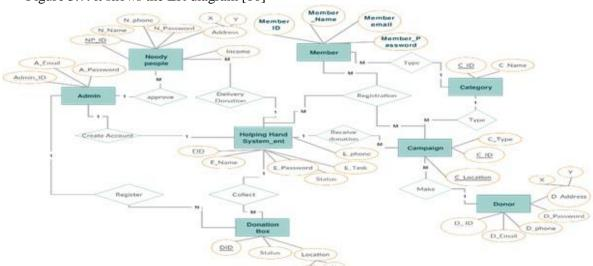


Figure 3.7: it shows the ER diagram [10]

Figure 3.7: ER diagram

.

3.5 Design Requirements

The plan necessity is the standout amongst the most imperative piece of a site, which makes a site novel from some other existing site. In our site, we for the most part cantered around better client experience and easy to understand. We dealing with our very own particular issue proclamation, framework or client experience which we are planning. We additionally give some new highlights by which the client can without much of a stretch work our framework.

In our site, we plan an enrolment area so any client can be enlistment to our site with their data.

- Implied or express demands for gifts of anticipated gift objective;
 Information about how to make a gift, including arranged giving;
 Information about existing or arranged projects, administrations, or offices to energize gifts;
 Categories, for example, restorative and wellbeing, Disaster help, school and training, religious, and so on.
 To advance battle that include gathering pledges;
 The board and organization of gift framework, for example, include battle, see crusade, absolute gift objective, alter crusade, and erase crusade;
- □ To register as volunteer for supporting explicit battle;□ Make a gift with straightforward advances [17].

CHAPTER 4

DESIGN SPECIFICATION

4.1 Front-end Design

In any site, the front-end configuration is the visual piece of a site. By which the client cooperates with in the viewpoint of structuring, Front-end configuration is a standout amongst the most basic portions for the site. It speaks to the presentation layer and client can specifically speak with this.

It is essential to develop an honest and considerable front-end plan or GUI for the client of a site. Along these lines, while building up the site we endeavoured to keep our plan as straightforward as could reasonably be expected so the client can undoubtedly get to the site. We append our site front-end configuration as pursues.

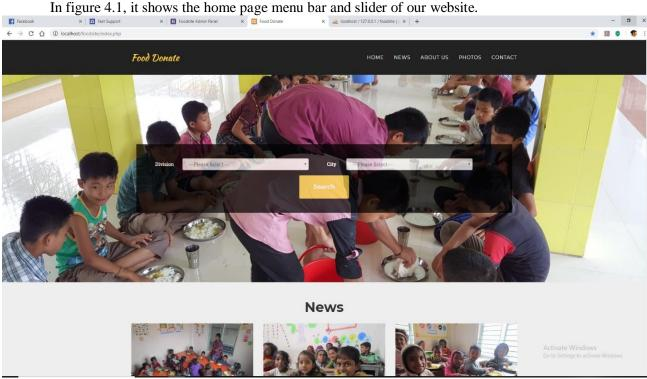


Figure 4.1: Home page menu bar and slider.

In figure 4.2, it shows the home page successful campaign story of our website.

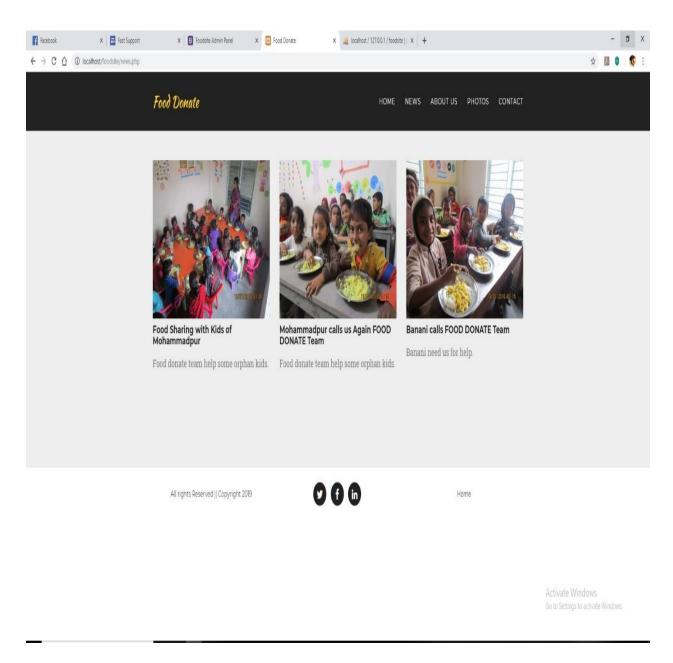


Figure 4.2: Successful campaign.

In figure 4.3, it shows the home page latest orphanage of our website.

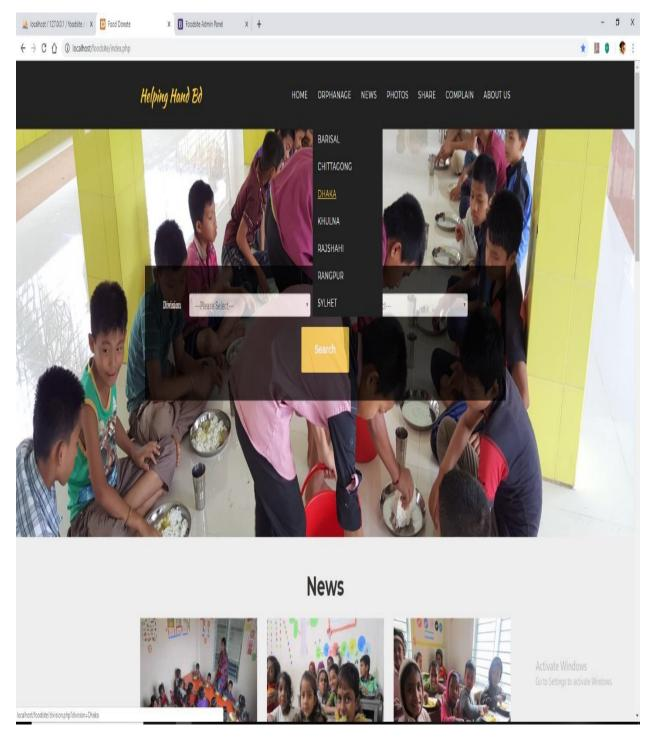
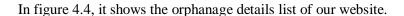


Figure 4.3: Latest orphanage by Divisional area.



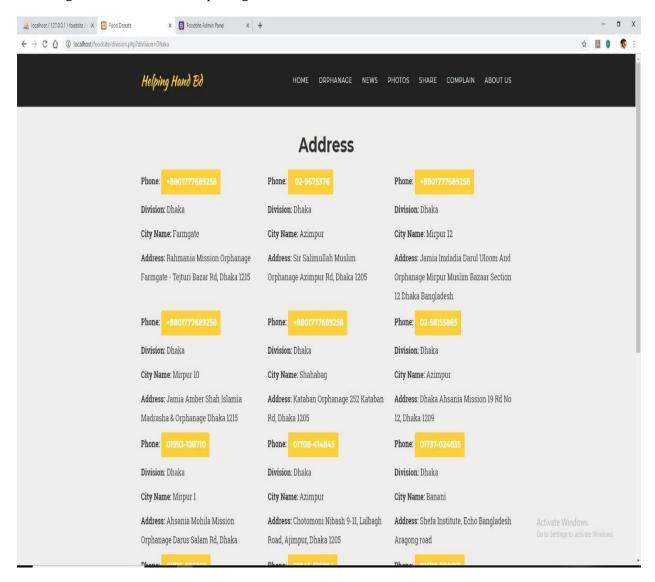


Figure 4.4: Orphanage List

In figure 4.5, it shows the share bar with option.

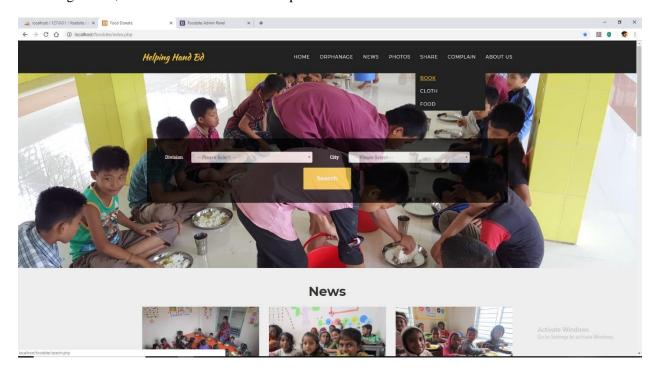


Figure 4.5: Share bar with option.

In figure 4.6, it shows the footer part of our website.

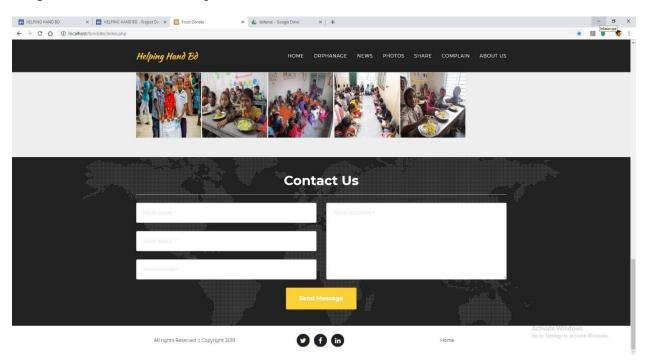


Figure 4.6: Footer part

In figure 4.7, it shows the how it works in our web site.

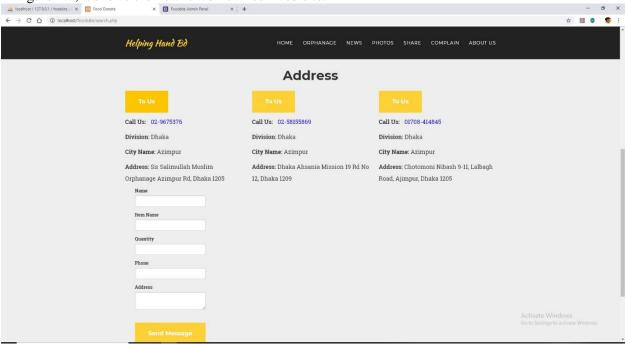


Figure 4.7: How it works.

In figure 4.8, it shows the member sign up form.

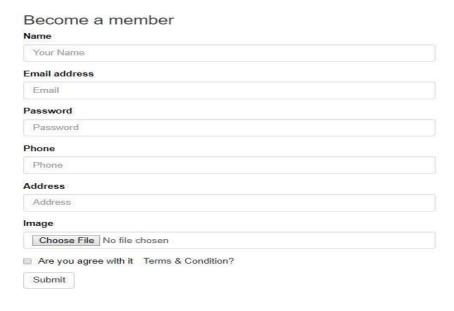


Figure 4.8: Member sign up form.

In figure 4.9, it shows the member log in.

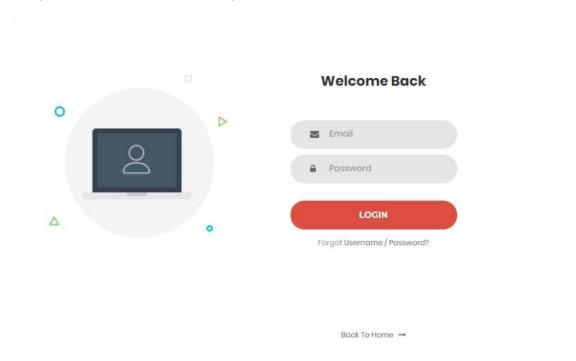


Figure 4.9: Member log in.

In figure 4.10, it shows the news details.

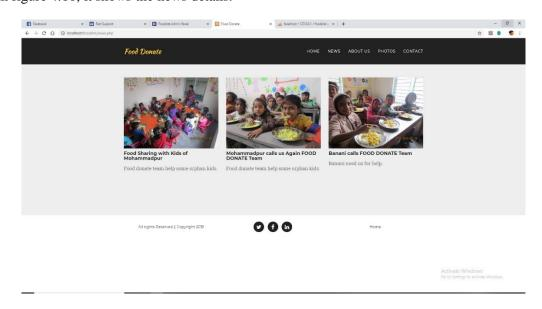


Figure 4.10: News.

In figure 4.11, it shows dashboard login.

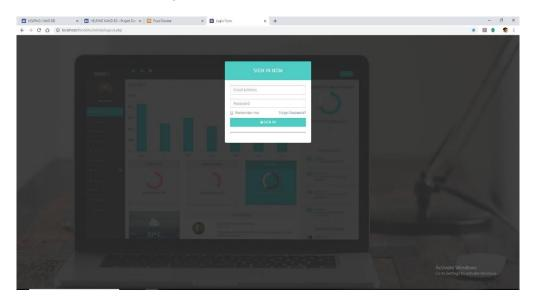
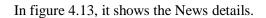


Figure 4.11: Dashboard Login.

In figure 4.12, it shows the admin dashboard.



Figure 4.12: Admin dashboard.



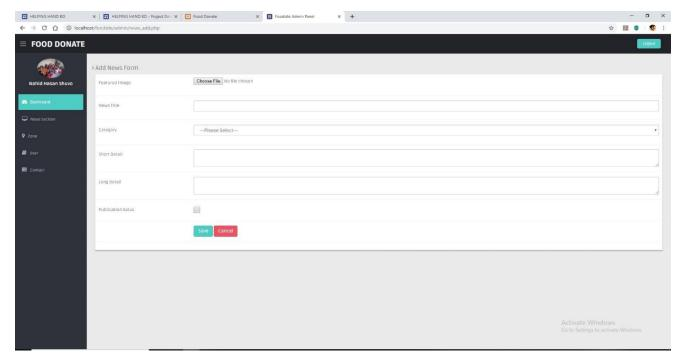


Figure 4.13: News details.

In figure 4.14, it shows the news dashboard.

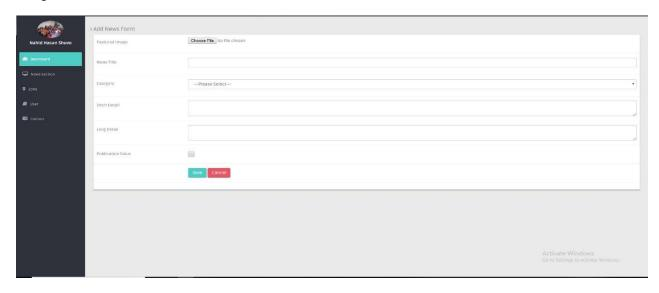


Figure 4.14: News Dashboard

In figure 4.15, it shows the zone dashboard.

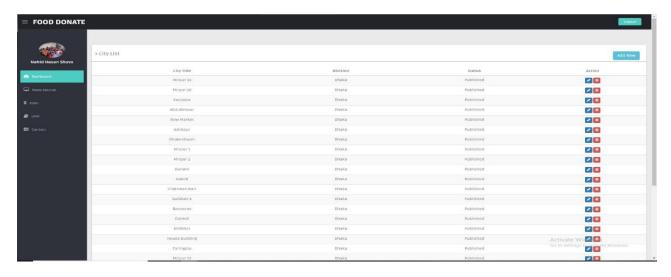


Figure 4.15: Zone Dashboard

In figure 4.16, it shows the Helping form.



Figure 4.16: Helping form.

4.2 Back end Design

The Back-end configuration is the part that working behind of the venture. The client can't see or informing or the back end part. There is just a single way client can associate with the site by front-in structure. What's more, the client can't see the back end structure and how this part is functioning. In each site, back end does nearly everything that occurs on the server of the site. We endeavoured to keep our back end as basic as could reasonably be expected.

To creating and keeping up the back-end segment, we use MySQL Database on our site. Our site back-end configuration as pursues:

Figure 4.19 shows the Helping hand system in MySQL database. It contains all table data into our website.

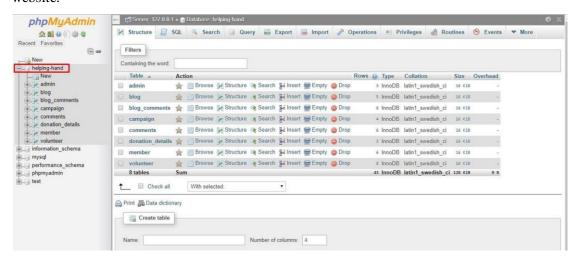


Figure 4.19: helping hand Helping system database.

Figure 4.20 shows the member table in MySQL database. It contains the member data who are sign up or register into our website.



Figure 4.20: Member table.

Figure 4.21 shows the campaign table in MySQL database. It contains the campaign data, which is post into our website.

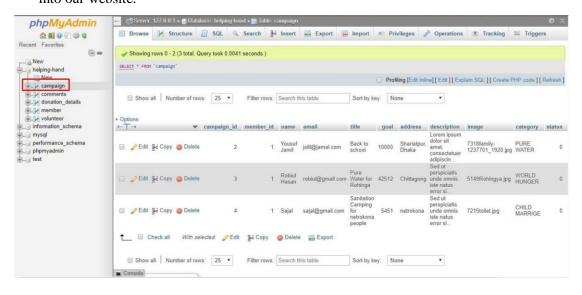


Figure 4.21: Campaign table.

Figure 4.22 shows the volunteer table in MySQL database. It contains the volunteer data who are sign up or register into our website.

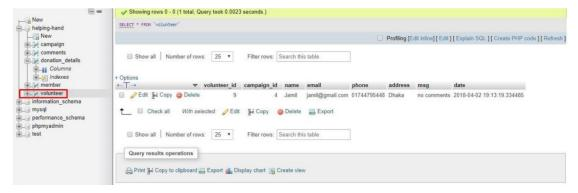


Figure 4.22: Volunteer table.

4.3 Interaction Design and UX

Communication configuration speaks to collaboration between the client and the site. Cooperation configuration considered the methodology with the end goal that the client issue space, preparing the issues and finding the results. It likewise performs exercises by the with respect to results about and deal with the issue in the site.

All things considered, in any site client experience mostly centres around the general encounters between the clients and the site. In our sites, above all else the highlights can cooperate with the client. We are for the most part cantering simple to utilization of the site and there is a choice where the client needs to enrol and signing in the application by utilizing his/her checked data such like email and secret word. In our application for UX, we have endeavoured to give our client some extraordinary encounters by including some new highlights. For better execution and experience for the client, we endeavoured to keep our site straightforward and simpler to utilize [18].

4.4 Implementation Requirements

To actualize a venture, we have to utilize diverse sort of apparatuses, segments those assistance us to build up a task effectively. So in our application improvement we likewise utilized a few instruments and parts. In the Implementation Requirement area, we fundamentally talked about pretty much every one of the apparatuses and segments that we have used to build up our undertaking.

4.4.1 Hardware Necessities

The PC server is utilized to site's documents, just as the database, which will contain the site's information. This PC framework will be utilized to have the framework. It was chosen that the site would be facilitated from the creator's personal computer, which has a 2.3 Gigahertz CPU, 2 Gigabytes of DDR2 memory and 250 Gigabytes of Hard Drive stockpiling. We trust this is adequate for advancement and testing reason.

4.4.2 Software prerequisites

4.4.2.1 Database Server and Administration Tools

The database server enables the framework to store and recover information that will be utilized by the framework. The organization devices enable the database organization to make reinforcements or any essential changes to the site's database. One of our destinations is to decrease the expense of the framework. For this reason we pick MySQL server for our database needs. It is picked in light of the fact that it is a trusted and exceptionally well known open source database framework that is accessible free for accuse and happens to a huge number of valuable organization apparatuses [15].

4.4.2.2 Web Server:

The web server permits any PC with a web or neighbourhood association with host a site. It does this by partner a specific envelope on the neighbourhood machine with the PCs IP address. When somebody from an alternate PC endeavours to get to the IP address of the facilitating PC utilizing HTTP, they are diverted to picked root envelope determined in the web server's design document. With the end goal of this framework, we chose to utilize the well-known open source web server called Xampp, which is accessible at http://www.apachefriends.org [24].

4.4.2.3 PHP Server:

The PHP server enables the host PC's program to execute PHP code and view PHP website pages. PHP variant 7.2.3 was utilized for the arrangement the board framework. This PHP is completely good with the adaptation of the Xampp web server that was utilized. The PHP server is accessible at http://php.net [25]

CHAPTER 5

USAGE AND TESTING

5.1 Implementation of Database

This part is centred around how we actualize our database. As we notice prior for our venture we use MySQL base database. MySQL is a general sort database. It has additionally some different highlights like dependably encoded, dependably on accessibility Groups, BACPAC record (import), BACKUP direction, etc. Since MySQL is a general kind database, so there is no need of other database [15].

5.1.1 Database Design

MySQL is a general kind database Security Rules reveals to us how we should structure our information and from where our information can be perused or written to. By the Authentication include we can control we approaches information, and how they get to it. Since it is a general sort. For this the structure and streamlining is not quite the same as social database. General time database can serve a few a great many clients with trading off the nature of responding rapidly and decidedly [15].

Our principle database name is helpindhand.

Under this database there are a few sections for various reason and activity in our Database which are:

- Admin Login and control data.
- Admin control board and site controlling framework.
- Member enlistment and login data.
- Member administrator board and controlling.
- Donor's gift data.
- News data. Each Part has its very own format

5.1.2 Storing Process of Data

Part needs to first Registration for utilizing our site. MySQL database procedure can give us some required field and after top off this information field, part's enrolment was finished.

Figure 5.1 it shows the registration process.

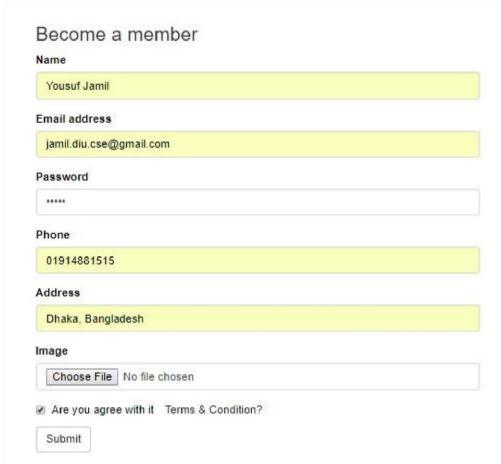


Figure 5.1: Registration Process.

All enrolled client's distinguishing proof is put away in our database. On the off chance that any client gives any email or secret key, which isn't store in our database, they can't sign in to our framework. MySQL utilizes confirmation rules, to discover if a client gives right login account or not.

Figure 5.2: it shows the authentication rule.

```
if(isset($user)) {
    session_start();
    $_SESSION['user']=$user;
    $_SESSION['member_id']=$member_id;
    header('location:../pages/index.php');
}
else{
    $error="Invalid Username or Password";
}
```

Figure 5.2: Authentication Rule.

All register members' has their own admin panel, with a unique member_id. All the input is given by a certain member will be stored under their own member_id.

Figure 5.3 it shows the member_id.



Figure 5.3: Member id from Database.

At the point when a part join on to our application, a one of a kind member id is given to them. All data against a member_id will be put away in our database on a table.

5.2 Implementation of front-end plan

What number of client will utilize a framework, is totally rely upon the simple structure and convenience of the framework. At the point when a client opens our site, they will right off the bat see the frontend plan. PC gadget or PDA screen estimate is changing starting with one gadget then onto the next gadget. Some gadget is outfitted with overwhelming huge screen, a few has little screen, and some are excessively little. For this we need to make our structure gadget free and it is exceptionally testing. Along these lines, we attempt our best to keep our plan flawless additionally easy to use. We utilize exceptionally straightforward UI plan, for this if any client open any page of our site, by basically looking on the page, they will comprehend what this site do.

5.3 Implementation of Interaction

The achievement of a framework is totally relying upon the communication with the client. Presently days, association is found all over the place. Connection is which makes a site mainstream and appealing to a client. Along these lines, it is essential to make a site intuitive. We build up some one of a kind element to communicate our site with client (like – crusade framework)

We actualize our site with responsive UI for better client experience. For this, we utilize simple symbol, content connection and catch. The framework is absolutely easy to use and client can without much of a stretch communicate with our site. Our site is effectively actualized and has noteworthy association with the clients.

5.4 Testing Implementation

Testing execution is procedure of testing the usage of a framework, where analyser or framework designer will see different cases and determination, is it implementable or it has impediments.

Table 5.1: Testing Implementation

Test case	Test input	Expected	Actual	Result	Tested On
		Output	Output		
1.Browse website	Test on various web browser and smart phone: Web browsers: Google Chrome Mozilla Firefox Opera Web Browser Internet Explorer UC Browser etc Smart Phones: HUAWEI Samsung Micromax XiaomiMi HTC etc.	Successfully Loading website and working all those web browser and smart phones.	Website load and browse successfully .	Passed	05/02/2019

2. Registration	Without Registration.	Only browse website and view campaigns and can donate.	Browsing and Helping successfully	Passed	05/02/2019
3. Email or	Blank or incorrect email	Showing a Warning	Showed the Warning.	Passed	05/02/2019
Password	or password.	that correct email or password must be entered.			
4. Password	Blank or incorrect password.	Showing a warning that correct password must be entered.	Showed the warning.	Passed	05/02/2019
5. Member dashboard.	After Login member enter into his/her dashboard.	Showing dashboard after login successful.	shown.	Passed	05/02/2019

6.Add Campaign	Member can add new campaign using name, email, title, goal, address, image, and category and submit the campaign.	New campaign post successful	Submit completed.	Passed	05/02/2019
7.All campaign	After posting a new campaign, member can browse or see her posted all campaigns.	Showing all campaign page successfully	Show all campaign page.	Passed	05/02/2019
8.Active campaign	Member just opens the active campaign tab and watch her active all campaigns.	Active campaign page showing successfully	Show active campaign page	Passed	05/02/2019
9. Watch Volunteer	Member sees her volunteer in specific campaign and also show volunteers details.	Volunteer page show successfully .	Show volunteer page.	Passed	05/02/2019
10. Log Out	Click on the log out button	To logout from that account	00	Passed	05/02/2019
11. Homepage	Just open any web browser and enter website address and then browse the website.	To show the website.	Show the website	Passed	05/02/2019

12. Recent/active campaign	Click on the causes button or see active campaign page and browse all active campaign.	active	All campaign has been shown.	Passed	05/02/2019
13.Make a Helping	Clicking donate now button, user fetch a Helping form which bKash payment method, after complete Helping form submit Helping.		Helping form showing successfully	Passed	05/02/2019
14. Be a volunteer	Any user can be a volunteer to a specific campaign. to make a volunteer he/she must fill-up	Show volunteer form and related page.	Volunteer form showing. Successfully.	Passed.	05/02/2019
	a volunteer form and read carefully our tearms & Condition then submit it.				
15. Admin Login	Enter valid email and password.	Showing message that login successfully	Login successfully	Passed	05/02/2019

16. Admin Panel	Successfully login, admin access her admin/control panel.	Enter admin panel successfully and it is working.	Admin panel showing successfully	Passed	05/02/2019
17. View campaign	Admin can see all campaign in her website.	Showing all campaign			05/02/2019
18. Approve campaign	After justify the validity of a campaign, admin can also approve pending campaigns	Showing pending campaign with details	Approve campaign page showing successfully .	Passed	05/02/2019
19.Member details	Admin can view all registered member details.	To show the member details successfully	Member page showing successfully	Passed	05/02/2019
20. Log Out	Click on the log out button	To logout from that account	00	Passed	05/02/2019

5.5 Test Results and Reports

Test Report speak to the aftereffect of the test formally. Report contains the information, which we assessed in an expert and composed way. Report portray the working condition and demonstrates the test result with test objective.

In part 5.4, we demonstrated the experiment, test input, anticipated yield, genuine yield lastly we discover our outcomes and the test consequence of this site was fruitful. We perform ease of use test to check the client fulfilment. Convenience testing check the accompanying component of the site.

- How simple it is to utilize the site?
- How it is anything but difficult to upkeep client administrator board?
- How it is anything but difficult to post a battle and deal with a crusade?
- How it is anything but difficult to be a volunteer?
- How simple it is to make a gift?

So toward the end we can do the outcomes as the advantages of convenience testing as far as possible of the client, part or contributor.

- Website quality is great.
- Website is anything but difficult to utilize/peruse.
- Website is emphatically acknowledged by clients.
- All sort of highlight and classification for the clients.
- Easy and reasonable UI for cooperation.
- Some inventive thought for the crusade.

CHAPTER 6

CONCLUSION

6.1 Discussion and Conclusion

At long last, we complete our venture the Helping hand gift framework. It was the interest of time to make an online-based raising money framework in our nation. I figure we can do it effectively. It would be open plat-type of online gathering pledges framework in Bangladesh. The testing some portion of this undertaking was to make an easy to use framework that limits the work for the client however benefits the client in the manner in which that venture focused on. This undertaking can be coordinated with any raising support association to improve the framework to end up increasingly valuable. It keeps up straightforwardness to the majority of the clients. Needy individuals will be profited and benefactor will get the fulfilment of their sum being utilized in incredible helping reason to the dismissing individuals of our general public.

6.1.1 Limitations

Like every one of the things in our reality nothing is 100% immaculate. Our site additionally has some restriction. Make the site dispatch the beginning of the undertaking, not the end. We will attempt our best to lessen the impediment of our site in future refresh.

Some portion of the confinements are:

- Because of utilizing our site clients always, need to interface with web.
- International cash exchange not yet incorporated into our framework.

6.2 Scope for Further Developments

This framework has a great deal of future degree to make it more clients inviting. Some future extensions are talked about in the beneath.

- The online instalment strategy like Payment with Master card, Visa card, Pay buddy can be included
- Implementation of prominent neighbourhood instalment framework like Sure Cash, Mobicash,
 Ucash, and so forth can be included

- Android and iPhone application can be grown with the goal that it very well may be gotten to internationally
- In future forms we can go for Oracle database if the information volume is excessively high.
- Online visiting framework can be included with the goal that giver and customer can convey specifically

REFERENCES

- [1] "Main and practice for nonprofessional fit association" Internet:
- http://www.minnesotanonprofits.org/philanthropicassets/fundraisingcommunications/people/kindsof-subsidizing and-battles [last accessed: damage 02, 2019, at 8pm]
- [2] "Poverty_in_Bangladesh" Internet: http://www.worldbank.org/en/news/highlight/2017/10/24/banglades h-keeps on decreasing neediness however at-slower-pace [last accessed: deface 02, 2019, at 9pm]
- [3] "The language for structure site pages" Internet: https://www.w3schools.com/[last accessed: damage 01, 2019, at 8am]
- [4] "Software testing help" Internet:http://www.softwaretestinghelp.com/what-is-sdlc-waterfallmodel/[last accessed: damage 01, 2019, at 2pm]
- [5] "For Information" Internet: https://en.wikipedia.org/wiki/Main_Page[last accessed: 2, 2019, at 10:15 pm]
- [6] "WaterfallModel" Internet: https://www.techopedia.com/definition/14025/cascade show/[last accessed: deface 8, 2018, at 8am]
- [7] "Requirements Gathering and Analysis" Internet:
- "https://wiki.ihris.org/wiki/Requirements_Gathering_and_Analysis:_The_Second_Step_in_Software_Advancement [last accessed: damage 09, 2018, at 9am]
- [8] "what-is-use-case-specification"Internet:https://www.visual-paradigm.com/direct/use-case/what-isuse-case-particular/[last accessed damage 11, 2018, at 8pm]
- [9] "draw.io" Internet: https://www.draw.io/[last accessed: deface 11, 2018, at 9pm]
- [10] "Diagram producer" Internet: https://creately.com/[last accessed: deface 12, 2018, at 7am] [11] "Logical information demonstrate" Internet: https://www.1keydata.com/datawarehousing/intelligent datamodel.html/[last accessed: damage 12, 2018, at 9pm]
- [12] "slimjet" Internet: https://www.slimjet.com/en/lp/top-10-browsers.php
- [13] "Bangladesh webpage for consideration" Internet:https://www.concern.net/where-wework/asia/bangladesh[last accessed to deface 10, 2018, at 7am]
- [14] "Jaago.com.bd Traffic Statistics
- "Internet: https://www.alexa.com/siteinfo/jaago.com.bd
- [15] https://www.mysql.com/[last accessed damage 11, 2018, at 9pm]
- [16] "waterfall-display" Internet: https://economictimes.indiatimes.com/definition/cascade model[last accessed to damage 15, 2018, at 9pm]

- [17] "waterfall-demonstrate" Internet: https://www.modernrequirements.com/cascade show/[last accessed to deface 16, 2018, at 8am]
- [18] "learn, offer, and assemble" Internet: https://stackoverflow.com/[last accessed: damage 16, 2018, at 10pm]
- [19] "quora" Internet: https://www.quora.com[last accessed: damage 19, 2018, at 8pm]
- [20] "Jaago" Internet: https://jaago.com.bd[last accessed to 4, 2018, at 8am]
- [21] "Blood benefactors club" Internet: http://www.blooddonorsbd.com[last accessed April 4 2018, at 8am]
- [22] "Bangladesh red sickle society" Internet: http://www.bdrcs.org[last accessed 11, 2018, at 9am]
- [23] "Project for individuals" Internet: Project.co [last accessed March 4, 2018, at 9am]
- [24] "Xammp Download and Installation" Internet: http://www.apachefriends.org[last accessed April 6, 2018, at 8pm]
- [25] "PHP official webpage" Internet: http://php.net/[last accessed 11, 2018, at 8pm]

APPENDICES

Appendix A: Project Reflection

The reason for this informative supplement is about undertaking reflection. From fall 2017 semester, we began our voyage to make this site. The primary component of our site is gift framework. Likewise utilizing our site individuals can without much of a stretch give any crusade and make a volunteer. Right off the bat, we fabricate a model for our site then we actualize our undertaking methodically. After much diligent work and investing a great deal of energy at long last, we had the capacity to achieve our objective.

The task "Assistance Helping System" will be useful for not just client. Client can make a crusade and gather found for destitute individuals or any class.

So we trust that our "" Helping Hand Helping System" site will be a positive and powerful for clients.

Informative supplement B: Related Websites

Appendix B: Related Websites

Table Appendix B: Related websites [14]

SL	Name	Members	Traffic	Feedback
NO			Rank in	
			BD	
1	https://jaago.com.bd [20]	1,200	12,190	Thanks to all
				donors
2	http://www.blooddonorsbd.com	3,042	17,306	Very wonderful
	[21]			work
3	http://www.bdrcs.org [22]	12,700	15,990	Thank all of the team for making the helpful website
4	Project.co [23]	250	Not available	Good for young people who wants build a startup.

Appendix C: MySQL

MySQL is an open-source social database the board framework. Its name is a blend of "My", the name of fellow benefactor Michael Widenius' little girl, and "SQL", the condensing for Structured Query Language. A database is an organized gathering of information. It might be anything from

A basic shopping rundown to an image exhibition or the immense measures of data in a corporate system.

To include, access, and procedure information put away in a PC database, you need a database the board

framework, for example, MySQL Server. Since PCs are truly adept at dealing

with a lot of information, database the executive's frameworks assume a focal job in registering, as independent utilities, or as parts of different applications.

MySQL Resources:

https://dev.mysql.com/downloads/installer/

https://dev.mysql.com/

https://dev.mysql.com/doc/

https://dev.mysql.com/downloads/

https://dev.mysql.com/downloads/mysql/

https://www.mysql.com/downloads/

https://www.mysql.com/

https://groups.google.com/gathering/#!forum/comp.databases.mysql

PLAGIARISM REPORT

Checked By: projectreport@diu.edu.bd

3/90/2019	Tuntin					
	Document Viewer					
	Turnitin Originality Report					
27	Processed on: 30-Mar-2019 17:45 +06 ID: 1102591103 World Count: 6256 Submitted: 1					
	152-15-5853 By Nahid Hasan					
	Similarity by Source					
	Similarity Index 10% briannet Sources: 0% Publications: 1% Student Papers: 10%					
14	Include quoted include hithicorectiv excluding matches < 10 words = download national action mode: quickview (classic) report =					
	496 match (student papers from 02-Apr-2018) Class: Article 2018 Assignment: Journal Article Paper ID: 939620869					
	1% match (student papers from 10-Aug-2017) Submitted to University of Wales Institute, Cardiff on 2017-08-10					
	1% match (student papers from 09-Jan-2019) Submitted to Gulf College Oman on 2019-01-09					
	1% match (student papers from 04-Feb-2019) Submitted to Central Queensland University on 2019-02-04					
	1% match (student papers from 22-Apr-2018) Submitted to International School of Management and Technology on 2018-04-22					
	1% match (student papers from 09-Nov-2017) Submitted to Mentone Grammar on 2017-11-09					
	1% metch (student papers from 07-Apr-2018) Class: Article 2018 Assignment: Journal Article Paper ID: 942529897					
	<1% match (student papers from 03-Apr-2016) Submitted to Baze University on 2016-04-03					
	<1% match (publications) Anii K. Maini, Varsha Agrawai, "Satellite Technology", Wiley, 2006					
	<1% match (student papers from 05-Apr-2018) Class: Article 2018 Assignment: Journal Article Paper ID: 941506547					
	<1% match () into //www.onthooc.com					