CHECKING CLASS ATTENDANCE SYSTEM USING WIFI

BY

MD. MAHADI HASAN ID: 152-15-5650

DIPTO SAHA ID: 152-15-5867

JANNATUL FERDOSH ID: 152-15-5554

This Report Presented in Partial Fulfillment of the Requirements for the Degree of Bachelor of Science in Computer Science and Engineering

Supervised By

DR. FERNAZ NARIN NUR

Assistant Professor
Department of CSE
Daffodil International University

Co-Supervised By

MS. NAZMUN NESSA MOON

Assistant Professor
Department of CSE
Daffodil International University



DAFFODIL INTERNATIONAL UNIVERSITY DHAKA, BANGLADESH

2nd MAY 2019

APPROVAL

This Project titled "Checking class attendance system using WiFi", submitted by Md. Mahadi Hasan, ID No: 152-15-5650, Jannatul Ferdosh ID: 152-15-5554, Dipto Saha ID: 152-15-5867 to the Department of Computer Science and Engineering, Daffodil International University has been accepted as satisfactory for the partial fulfillment of the requirements for the degree of B.Sc. in Computer Science and Engineering and approved as to its style and contents. The presentation has been held on 2nd May, 2019.

BOARD OF EXAMINERS

Dr.	Syed	Akht	terHoss	ain
Pro	fessor	· and	Head	

Department of Computer Science and Engineering Faculty of Science & Information Technology Daffodil International University

Dr. Md. Ismail Jabiullah

Professor

Department of Computer Science and Engineering Faculty of Science & Information Technology Daffodil International University

Dr. SheakRashedHaiderNoori

Associate Professor & Associate Head

Department of Computer Science and Engineering Faculty of Science & Information Technology Daffodil International University

Internal Examiner

Internal Examiner

Chairman

Ballon

Dr. Md. Saddam Hossian Mukta Assistant Professor

Department of Computer Science and Engineering United International University

External Examiner

DECLARATION

We hereby declare that, this project has been done by us under the supervision of **DR**. **FERNAZ NARIN NUR**, **Assistant Professor**, **Department of CSE** Daffodil International University. We also declare that neither this project nor any part of this project has been submitted elsewhere for award of any degree or diploma.

Supervised by:

DR. FERNAZ NARIN NUR

Assistant Professor Department of CSE

Daffodil International University

Co-Supervised by:

MS. NAZMUN NESSA MOON

Assistant Professor Department of CSE

Daffodil International University

Submitted by:

Mahadi

MD. MAHADI HASAN

ID: 152-15-5650 Department of CSE

Dipto Saha

DIPTO SAHA

ID: 152-15-5867

Department of CSE

JANNATUL FERDOSH

ID: 152-15-5554

Department of CSE

ACKNOWLEDGEMENT

First we express our heartiest thanks and gratefulness to almighty God for His divine blessing makes us possible to complete the final year project/internship successfully.

We really grateful and wish our profound our indebtedness to **DR. FERNAZ NARIN NUR, Assistant Professor**, Department of CSE Daffodil International University, Dhaka. Deep Knowledge & keen interest of our supervisor in the field of "Internet of Things" to carry out this project. Her endless patience, scholarly guidance ,continual encouragement , constant and energetic supervision, constructive criticism , valuable advice ,reading many inferior draft and correcting them at all stage have made it possible to complete this project.

We would like to express our heartiest gratitude to **Dr. Syed Akhter Hossain**, Professor and Head, Department of CSE, for his kind help to finish our project and also to other faculty member and the staff of CSE department of Daffodil International University.

We would like to thank our entire course mate in Daffodil International University, who took part in this discuss while completing the course work.

Finally, we must acknowledge with due respect the constant support and patients of our parents.

ABSTRACT

Recent advancements in wireless technologies have evolved the growth of smart systems in day to day life. Nowadays, people are using WiFi connectivity for accessing the Internet or local hub inside home or office. Localization mechanism over a WiFi network can cover a specific area so that any user connected to this a WiFi terminal can be identified. Covering this particular area is called geofencing as the connected devices to this specific WiFi terminal are workable if they exist within this covered range. Keeping this geofencing mechanism in our mind, we have developed a design and implemented a smart phone based checking system for monitoring class attendance through WiFi signal. Our system consists of three types of dedicated participants i.e. admin, teacher, and students. This system can identify a registered student whenever the student enters into the covered area and matching the BSSID or geofence and send a notification to server, At that current time student get notification and submit this then the attendance is marked. The teacher is responsible for controlling the system while conducting a class.

TABLE OF CONTENTS

CONTENTS	PAGE NO
Board of examiners	ii
Declaration	iii
Acknowledgement	iv
Abstract	V
CHAPTER	
CHAPTER 1: INTRODUCTION	1-3
1.1 Introduction	1
1.2 Motivation	1
1.3 Rationale of the Study	2
1.4 Research Questions	2
1.5 Expected Outcome	3
1.6 Report layout	3
CHAPTER 2: BACKGROUND	4-7
2.1 Introduction	4
2.2 Related Works	4
2.3 Research Summary	5
2.4 Scope of the Problem	5
2.5 Challenges	6

CHAPTER 3: REQUIREMENTS ANALYSIS FOR THE	
PROPOSED SYSTEM	
3.1 Introduction	8
3.2 Block Diagram Proposed System	8
3.3 Program flow diagram for the proposed system	9
3.4 ER Diagram for the proposed system	10
3.5 Use Case Diagram	11
3.6 Use Case Description	11
3.7 Equipment of the Proposed System	18
CHAPTER 4: DESIGN, IMPLEMENTATION	19-28
AND TESTING	
4.1 Introduction	19
4.2 System Design	19
4.3 Implementation of the Proposed System	20
4.4 Testing	26
CHAPTER 5: CONCLUSION AND IMPLIATION	29-30
FOR FUTURE RESEARCH	
5.1 Conclusion	29
5.2 Limitations	29
5.3 Comparison with existing Systems	30
5.4 Implication for Future Study	30
REFERENCES	31

LIST OF FIGURES

FIGURES	PAGE NO
Figure 3.1: Proposed block diagram for checking attendance system	8
Figure 3.2: Flow chart are working in attendance system	9
Figure 3.3: ER diagram of our proposed system	10
Figure 3.4: Use Case diagram of our proposed system	11
Figure 4.1: Admin panel home page	20
Figure 4.2: Admin setup student detail in semester	20
Figure 4.3: admin view student list	21
Figure 4.4: Student class time	21
Figure 4.5: Admin view routine a specific section	22
Figure 4.6: Admin set security code	22
Figure 4.7: Student attendance	23
Figure 4.8: Class routine time	23
Figure 4.9: Security code and student details	24
Figure 4.10: Registration for student	24
Figure 4.11: Register for student and give attendance	25
Figure 4.12: Student attendance in a section	25
Figure 4.13: Teacher view routine	26

LIST OF TABLES

TABLE	PAGE NO
Table 3.1: Use Case Description for Registration	12
Table 3.2: Use Case Description for Login	12
Table 3.3: Use Case Description for View Routine	13
Table 3.4: Use Case Description for Set Routine	14
Table 3.5: Use Case Description for Set Student Details	14
Table 3.6: Use Case Description for View Student	15
Table 3.7: Use Case Description for Delete Student	16
Table 3.8: Use Case Description for Set Security Code	17
Table 3.9: Use Case Description for Submit Attendance	17
Table 4.1: Integration Test	27
Table 4.2: System Test	28
Table 5.1: Comparison between Existing	30
Systems and Our Proposed System.	

CHAPTER 1

INTRODUCTION

1.1 Introduction

In every educational institution checking student's attendance is very essential also compulsory part and rule to maintain that institution properly. Attendance checking is essential for knowing and ensuring every student's average attendance, study condition, other problems like illness or vacation etc. Basically it shows a graphical representation of how many students are active in a class or in whole institution. In the past teachers or authorities used to call the name of students for the purpose of attendance. This is a time consuming process because the teacher has call each person by name but when the number of student huge it is a great problem, just a waste of time and energy. It is a bad distraction from concentration. Several types of smart attendance system invented before. As example: Beacon based attendance system, Bluetooth based attendance, using QR for code scan for attendance etc. But this all system have some shortage for use. We are focusing on developing a system using mobile application. Both students and teachers students and teachers will use this application for consuming class time and their own purpose. When class time will be arrived students will give their attendance by using this app. Student's attendance will store in database. Thus student can get attendance mark automatically and teacher will monitor all this process and can easily know about total student's attendance and in how many class a student attended and how much mark he/she got.

1.2 Motivation

Our class time is fixed usually we got one hour or one and half hour. Our teachers take our attendance in manual system. In this process both teachers and students have too many troubles. It is time consuming, Students get distract concentration from their study. This is an energy wasting system for teachers also. This is an era of modern science and digital technology. With the advantage of this science and technology we have found a proper solution. In our project we are using mobile application on wifi based. Concept to make

attendance system automatic, more reliable and convincing. The Consequences we will get those are time saving, teachers can monitor students activity of class, saving energy etc.

1.3 Rationale of the Study

In this modern era every single stuffs are depending on science and technology. We cannot think human civilization without technology. Now-a-days everything is under control in our own hand by using our own hand. Bangladesh has crossed over from Least Developing Countries (LDCs) by achieving all the 3 conditions and about to be recognized as developing countries economically and socially [1]. The country is prospering through information and Communication .Technology, medical system, business purpose and mostly educational system. Government and personal organization are step by step developing with fashionable technology in educational system like smart classroom, online exam, smart ID card system, smart admit card and smart security system. We have a tendency to partaking fashionable technologies in each aspects of our life for a sensible and convenient life. In every sector we use technology then why shouldn't we use this technology in class attendance system. This is very necessary for time saving and follow discipline. This study in intended to make a smarter solution of this problem.

1.4 Research Questions

Current attendance system of our educational institution provides discipline management facility in old way where time and energy waste. For attendance purpose both student and teacher has to waste a lot amount of energy and time. It also makes teachers and students distracted from concentration. As a result it turns into a cause of trouble. Our system will provide the most time energy saving way to the attendance system. Though our system is smart phone base and this an era of modern science and technology this would be very useful to very one. Using a smartphone is more reliable and user-friendly to get the navigation. In addition, there are other reasons also, Very user friendly, Apps also provide better personalization, Apps are very small and faster.

1.5 Expected Output

Our goal is to develop automatic class attendance system that will save time energy and following discipline properly and make it more reliable for both students and teacher. We will provide proper authentication in the system by android application to ensure the students presence in the class. It will help both student and teachers to save their valuable time and energy.

1.6 Report Layout

This report comprises of five parts, and this area gives knowledge of every one of the five sections.

- 1. Chapter one provides introduction, motivation and expected outcome of the study.
- 2. Related research work is talked about on section two. It likewise gives issue extents of the examination.
- 3. In section three, necessities of the proposed framework, framework design and framework stream chart is given.
- 4. Chapter four of this document describe our proposed system design, implementation and testing.
- 5. Lastly, chapter five is on conclusion, limitations, comparison and future study.

CHAPTER 2

BACKGROUND

2.1 Introduction

The headway of innovation today has drenched itself towards instruction. Now thinking about how much easy to take attendance. The technology are increasing day by day. Now attendance is very important in every students, an absent is big problem for a student, because a single absent is big difference in performance in an institute. Now a days every institutes are checking attendance in manually. It is loss of many more time in a class, so think how much time can be reduced. When students are reach the classroom, automatically get a notification, with subject and date in a specific time. Now student are working on submit, we need to develop the checking attendance system without wasting time. And using "Geofencing" that means automatically checking the users which is inside or outside the classroom [1].

2.2 Related Works

The recent year there have been many more work in student attendance system, as like as web based attendance system, finger print based attendance system, face recognition based attendance system, iris based attendance system, Radio Frequency Identification based attendance system, and Near Field Communication based attendance system [2]. In this web based application they are using SMS and send SMS to parents and store all detail, so they are lost many more paper and offices [3]. In this Radio Frequency Identification based attendance system as like as web based attendance, the framework advances a semi-mechanized methodology in catching the understudy participation, so there have many more cost [4-7]. In this proposed system that find out how to easy way to build up an application. Where there have been three app ones for admin, one for teacher and other students. This app only can run when WiFi is connected all application. At first admin set a specific time for a subject and that time when students come in this classroom all students get a notification and they submit this, That's automatically add to database. Using this application here use "Geofencing with Bluetooth technology" here detect the users who is

inside or outside the classroom [1]. When student enter the classroom that time they get this notification. So we said that do not waste the class time. And Student attendance will depend on Student's hand.

2.3 Research Summary

In this investigation, we are trying to solve this problem for attendance checking because it wastes many more time. In our country we have seen every school, college, University or every institute have manual attendance system. So it wastes many more time. There have many away to check attendance. But some problem are here, every Site are very costly. So we take a decision that make an application which is user friendly, and easy to access. This system use android and Bluetooth, mobile device, WiFi are also connected both of device. All information are enter the admin, and users when arrived this place and get a notification in current time then users just submit and viewing a tools which said your attendance is successful. Now Teachers can also check how much student present and absent.

2.4 Scope of the Problem

This study focuses on finding a way to develop an automatic class attendance to reduce overall risks, problems to taking class attendance properly for teachers and students saving time, energy purpose.

Management

A major part of our system is depend on management. To managing this system properly management must be carefully and follow every rule and instruction of the system properly.

Cost

Though we have tried our best to make this project as cheap as possible so it would be easy to use every institution. But it may be expensive for someone.

Area select

Selecting classroom area is one of the tough problem because taking attendance of a class we must select an area that when student will enter into the area only then they can give attendance under that area's network.

Router

Students can give attendance under the selected area's network. It is very hard to covering all students under a router.

Proxy

For preventing proxy everyone must have to be honest. There is no other option. We have tried to prevent all possible option to give proxy. But if one carry multiple to give his or her friends attendance there is nothing we can do. One attendance can give only from one android phone. To Solving this problem authorities or management must be aware.

2.5 Challenges

When we considering this undertaking a lot more challenge is fetching, there have some problem here

Process of sending notification:

Sending notification to the smart phone is one of the hard challenge. Because notification send via firebase to the smart phone.

Area select

Selecting classroom area is one of the tough challenge because taking attendance of a class we must select an area that when student will enter into the area only then they can give attendance under that area's network.

Time set

Set time is a big challenge. Because it depends on when class will start, when it will end and duration of a whole class time. So it is a tough situation.

Make up class problem

Sometimes teachers got some problem or any unwanted circumstance happened that's why it is need to take make up class. So make class needed classroom, class time out of the schedule time. So cope up this situation will be a great challenge.

CHAPTER 3

REQUIREMENT SPECIFICATION FOR THE PROPOSED SYSTEM

3.1 Introduction

Requirement Specification is consist in this project, who is using this project they can be said this is user friendly. So requirement is android studio, Android mobile, Database. Which combination with hardware and software.

3.2 Block Diagram of Proposed System

Attendance checking system are working in this system teacher, student and admin. Admin are enter the student details and set class starting time and ending time and date. This time student are enter the classroom then get a notification with subject and date, Student just click the submit button, Then automatically attendance is complete are showing.

Figure 3.1 describes the block diagram in attendance system

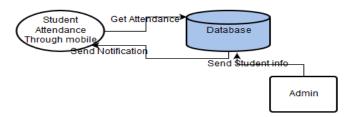


Figure 3.1: Proposed block diagram for checking attendance system

3.3 Flow Chart of Proposed System

Figure 3.2 in the flow chart of the proposed system. Firstly Admin student and teachers are login the system. Admin sets students with their Department, semester, name, id and section. Admin set a class in a room in a specific time, when student come to the class that specific time all student get a notification with subject and date from database just click the submit button then Successfully Attendance is complete then stop in this system.

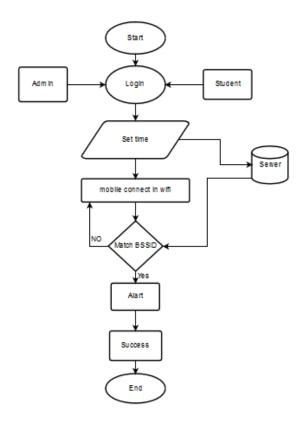


Figure 3.2: Flow chart are working in attendance system

3.4 ER Diagram

Figure 3.3 shows ER diagram of our designed system

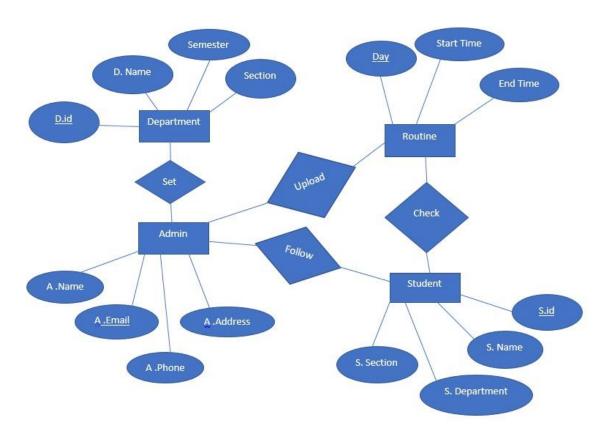


Figure 3.3: ER diagram of our proposed system

3.5 Use Case Diagram

Figure 3.4 shows Use Case diagram of our designed system

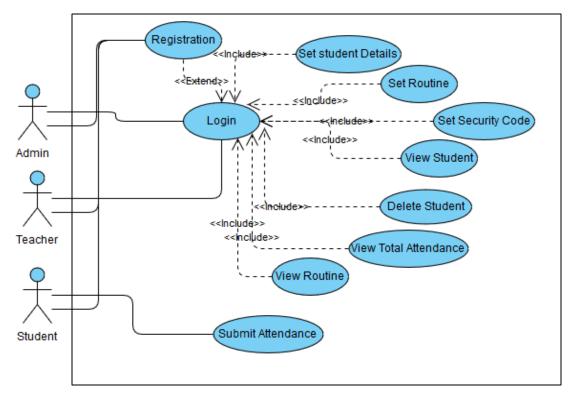


Figure 3.4: Use Case diagram of our proposed system

3.6 Use Case Description

For Registration

Table 3.1 shows use case description for data collection. If every person is register then all data are store in database. That data only use by admin.

Table 3.1: Use Case Description for Registration

UCID	01M
Use Case Name	Registration
Actor	Admin, Teacher, Student
Pre-Condition	Null
Normal Flow	 Admin and Teacher enter Name, Email, Phone Number. Students enter Name, Id, Department, Semester, Section
Post Condition	Successfully complete

For Login

Table 3.2 shows use case description every person need to be use the system, there have pre-condition must be register For security measure, If any user input invalid name or password that can't be use system. If all right then inter the system.

Table 3.2: Use Case Description for Login

UCID	02M
Use Case Name	Login
ose cuse i vanie	Zogin
Actor	Admin, Teacher
Pre-Condition	Complete Registration
Normal Flow	Enter their email and password and logs the Actors into the system
Alternative Flow	The actors enter an invalid name and password, The system
	display the error message
Post Condition	Successfully enter the system and working in this system

For View routine

Table 3.3 shows use case description all the user view the routine. That is important for everyone. Teacher can follow the routine and attend the class and continue this, same as student.

Table 3.3: Use Case Description for View Routine

UCID	03M
Use Case Name	View Routine
Actor	Admin, Teacher, Student
Pre-Condition	Login
Normal Flow	 Admin and Teacher, Student select Department name, Semester, Section and date. Click view button Display detail routine
Alternative Flow	The actors enter an invalid Date or section
Post Condition	Successfully show Routine

For Set Routine

Table 3.4 shows use case description Admin can set the total class routine which is followed by student and teacher. A they can be attend the class. All semester and section are only follow this schedule.

Table 3.4: Use Case Description for Set Routine

UCID	04M
Use Case Name	Set Routine
Actor	Admin
Pre-Condition	Login
Normal Flow	1) Select Department name, Semester, Section, Date and Start time and End time 2) Click view button
Alternative Flow	The actors enter an invalid Date or section or time
Post Condition	Carefully set the routine and successfully updated

For Student details

Table 3.5 shows use case description is store all the student details. That only can access the admin panel.

Table 3.5: Use Case Description for Set Student Details

UCID	05M
Use Case Name	Set Student Details
Actor	Admin
Pre-Condition	Login
Normal Flow	1) Select Department name, Semester, Section, Subject and date 2) Click the button
Alternative Flow	The actors enter an invalid Date or section
Post Condition	Successfully Update the Student detail

For Student details

Table 3.6 shows use case description for viewing student participation in class. Admin and Teachers can be seen how many student present and absent. And see the present student name and id.

Table 3.6: Use Case Description for View Student

UCID	06M
Use Case Name	View Students
Actor	Admin and Teacher
Pre-Condition	1)Login
	2) Student must be present the class
Normal Flow	1) Select Department name, Semester, Section, Subject and
	date
	2) Click the present button then see how many student are here
	3) Click the present student button then show the student name
	and id which are present the class.
Alternative Flow	The actors enter an invalid Department name, Semester,
	Subject, Date or Section. The system do not work
Post Condition	Successfully show Student present list, absent and total
	student

For Delete Student

Table 3.7 Shows use case description for delete student in a semester. When student complete a specific semester after delete this semester. That can be free from database and space are increase.

Table 3.7: Use Case Description for Delete Student

UCID	07M
Use Case Name	Delete Students
Actor	Admin
Pre-Condition	Login
Normal Flow	 if delete all the section then Select Department name, Semester, Section, Subject Click Delete button.
Alternative Flow	The actors enter an invalid Department name, Semester, Subject, Section
Post Condition	Successfully Delete Student list

For Security code

Table 3.8 shows use case description for security code. Security code need to use only for student, for security measure, that time a student downloads a student app and install this that time want a security that can provide authority. Every student have a specific security code. If anyone can uninstall this apps that time going to admin and get a security code and open this apps.

Table 3.8: Use Case Description for Set Security Code

UCID	08M
Use Case Name	Set Security Code
Actor	Admin
Pre-Condition	Login
Normal Flow	Select random number. Provide the student
Post Condition	Successfully update the security code

For Submit Attendance

Table 3.9 shows use case description for summit attendance for a class. Admin set the time in specific class in specific time. That time student inter the room and get a notification then only click the submit button. Then automatically attendance are successful. And student can see the total attendance in this particular subject.

Table 3.9: Use Case Description for Submit Attendance

UCID	09M
Use Case Name	Submit Attendance
Actor	Student
Pre-Condition	1) Security code 2) Registration
Normal Flow	 Student present the class and current time get a notification Click the submit button.
Post Condition	Successfully Attendance is complete

3.7 Equipment's for Proposed System

1. Smart Mobile Phone

2. Router

3. Bluetooth

Platform used for Android Application

Platform: Android

Language: Java, Xml

Tools: Android Studio, Java SDK, Emulator

Storage: Shared Preference, Firebase

Design: Adobe XD

Component: Activity, Fragment

Android Studio

Our project is android based project. We use android studio to develop our application. Android studio in authority IDE (Integrated Development Environment) given by Google to its working framework Android. It is a substitution of Eclipse Android Development Tool (ADT) as essential IDE for Android Development.

Router

In our project router is one of the important equipment. We use router for net connection. We have to find out the student are here in classroom. We use BSSID of the router which are connected all the student device when student enter the classroom.

CHAPTER 4

SYSTEM DESIGN IMPLEMENTATION AND TESTING

4.1 Introduction

In this portion, we will discuss what kind of approach we have been taken to solve this problem and situation. Here our proposed system gives result of expected output. We have been made three app to execute the system. One App is for Admin. Admin sets students with their Department, semester, name, id and section. Admin can view students who are in the same section. Admin second work is to set the class routine. To select routine, Admin have to set subject name, teacher's name, Department, Semester, Section, date, starting time and ending time. Lastly Admin have to set Security code for the students when they first time install their app and have to change the code for Security code for more secured. Second App is for the students. To open the app in first time they have to enter the valid Security provided by Admin. Student have to set their name, id, Department, Semester, and Section for one time. According their class routine if they stay in the classroom and mobile connected same Wifi provided in the classroom, when they open the app, they get notification of the subject name and teacher name. They have to press on the button named "GIVE ATTENDANCE". After giving their attendance, they get a toast. Student can view their routine. To view routine, they have to select Day. After selecting all Day when they, press the button they can see the subject name, teacher name and class time. Third App is for the class teacher. By the app they can see the today attendance and total attendance of each student. They have to select Department, Semester, Subject name, and current date. After selecting teacher can see the total student of the class, total present student and total absent student. To see the total attendance of a student they have to select Department, Semester, subject name and id of the student.

4.2 System Design

The main target of this project to reduce time waste during class time by giving class attendance. Android app is used to give attendance connected by Wifi.

4.3 Implementation of the Proposed System

Figure 4.1 shows admin panel front page

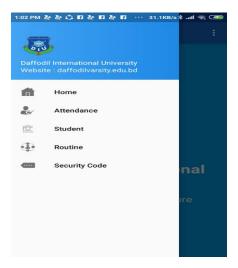


Figure 4.1: Admin panel home page

Figure 4.2 shows admin set students semester and section

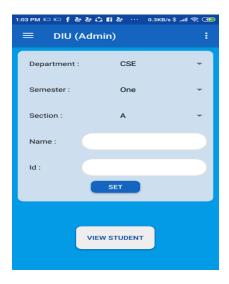


Figure 4.2: Admin setup student detail in semester

Figure 4.3 shows admin view student in a section



Figure 4.3: admin view student list

Figure 4.4 shows admin set student class time



Figure 4.4: Student class time

Figure 4.5 shows admin view the class routine



Figure 4.5: Admin view routine a specific section

Figure 4.6 shows admin set security code for student



Figure 4.6: shows admin set security code

Figure 4.7 shows database student attendance

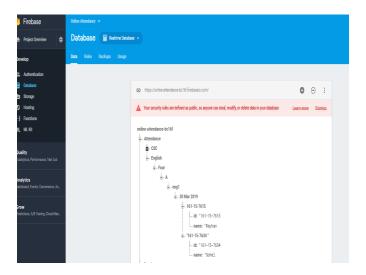


Figure 4.7: Student attendance

Figure 4.8 shows database student class routine



Figure 4.8: Class routine time

Figure 4.9 shows database security code and student details




Figure 4.9: Security code and student details

Figure 4.10 shows security code needed

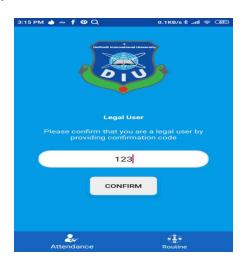


Figure 4.10: Registration for student

Figure 4.11 shows security code needed



Figure 4.11: Register for student and give attendance

Figure 4.12 shows teacher search total student in a section and present



Figure 4.12: Student attendance in a section

Figure 4.13 shows teacher search the routine a specific section



Figure 4.13: Teacher view routine

4.4 Testing

Integration testing

Integration testing known as a methodology where individual modules are combined and tested as group. Usually it Coordination testing is a product testing strategy used to test singular programming parts or units of code to check connection between different programming segments and distinguish interface absconds. Parts are tried as a solitary gathering or composed in an iterative way. After the incorporation testing has been performed on the parts, they are readily available for system testing and it occurs after unit testing phase.

Table 4.1 shows test cases, expected result and observed result for individual module of the system.

Table 4.1: Integration Test

Test Case	Expected Result	Observed Result	Test
			Result
Student should get	Student get notification in	Get notification in proper	Pass
notification from	proper time	time	
server in proper			
time	G, 1 , 2 , 4 , 1 , 1 , 1 , 1 , 1		D
Student's	Student's attendance added	attendance should added in	Pass
attendance should	in database properly	database properly	
added in database			
properly			
Outside of	Outside of BSSID no one can	Can't get attendance	Pass
BSSID no one	get attendance notification	notification	
Should get			
attendance			
notification			
Time and date	Time and date can be set	Time and date should be	Pass
should be set	properly by Admin	set properly	
properly by			
Admin			

System testing

System testing of programming or equipment implies the testing of a total and coordinated system to quantify system's consistence with its predefined prerequisite. The fundamental intension of system testing is to discover principle immateriality between the units that are incorporated together.

Table 4.2 shows test cases, expected result and observed result of system testing

Table 4.2: System Test

Test Case	Expected Outcome	Observed Outcome	Test Result
Student should open app with security code	Student can open the app	Can open	Pass
Student should give their attendance in their class time	Student can give their attendance	Can give attendance	Pass
Student should view their class routine	Student can view their class routine	Can view routine	Pass
Admin Should add student and set class routine	Admin can add student and set class routine	Can add student and set routine	Pass
Admin should set security code and able to update the code	Admin can set security code and update the code	Can set security code and can update the code	Pass
Teacher should cheek the present attendance of the class and total attendance of a student	Teacher can cheek the present attendance and total attendance of a student	Can cheek present attendance and total attendance of a student	Pass

CHAPTER 5

CONCLUSION, IMPLICATION FOR FUTURE RESEARCH

5.1 Conclusion

In this study, we proposed and implemented a smart and checking class attendance system using wifi for educational institution. This system will save time, energy and it will also help to obey discipline. It will also provide an easy way to give attendance system by providing notification. Students will get notifications through an app and they will give their attendance in fixed classroom and time under a fixed network's area. And their attendance will store in database. Teachers will get student's attendance from database via teacher's app. Our class attendance system is very reliable for both teachers and students. After all, we may hope for a better solution of class attendance system.

5.2 Limitations

There are some limitations. Without net connection our app doesn't work. Teacher can't give notice and upload file by the app. If admin input invalid id and name of the student in registration, there is no option to edit. Admin can't delete a section or department by their app. We use "BSSID" of router instead of "Geofencing". So Can't detect user inside or outside the class room clearly.

5.3 Comparison with Existing Systems

Table 5.1: comparison between existing systems and our proposed system.

Subject	Existing Systems	Our Proposed System
Using system	In existing system student have to select his department, id, date, subject for per attendance.	In our system, student have to select their department, id, One time. Then they have only press the button to give their attendance
Total attendance of each student	Can't calculate total attendance of each student	Can calculate total attendance of each student
Data storage	MySql	Firebase, Shared Preference
Control By	Bluetooth	WiFi
Time consuming	Existing systems are less time consume than our system	Our system is more time consume than others
Cost effectiveness	Some are costly some are not costly	Lower costly
User friendly	Not user friendly	Very user friendly

5.4 Future work

We want to be work admin teacher must be register. Mobile inside or outside in the classroom [1]. Teacher can upload file which is use student. And student can upload file that can be seen teacher. Make student accuracy panel that only use admin panel and inform the parents via mobile app. Parents get his/her children present accuracy in class.

REFERENCE

- [1] http://www.citationmachine.net/apa/cite-a-website, Last accessed on 15th March, 2019.
- [2] Patel UA, Swaminarayan Priya R. Development of a student attendance management system using RFID and face recognition: a review. Int J Adv Res Comput Sci Manag Stud. 2014; 2(8):109–19.
- [3] Gangagowri G, Muthuselvi J, Sujitha S. Attendance Management System. In IEEE; 2013
- [4] Arbain N, Nordin NF, Isa NM, Saaidin S. LAS: Web-based laboratory attendance system by integrating RFID-ARDUINO technology. In IEEE; 2014. p. 89–94.
- [5] Srinidhi M, Roy R. A web enabled secured system for attendance monitoring and real time location tracking using Biometric and Radio Frequency Identification (RFID) technology. In IEEE; 2015
- [6] Arulogun O, Olatunbosun A, Fakolujo O, Olaniyi O. RFID-based student's attendance management system. Int J Sci Eng Res. 2013;4(2):1–9.
- [7] Kassim M, Mazlan H, Zaini N, Salleh MK. Webbased student attendance system using RFID technology. In IEEE; 2012. p. 213–8
- [8] Munson, Jonathan P., and Vineet K. Gupta. "Location-based notification as a general-purpose service." Proceedings of the 2nd international workshop on Mobile commerce. ACM, 2002.

CHECKING CLASS ATTENDANCE SYSTEM USING WIFI

ORIGIN	ALITY REPORT	
2 SIMILA	2% T5% 7% 19% STUDENT STUDENT	
PRIMAR	RY SOURCES	
1	Submitted to Daffodil International University Student Paper	12%
2	Md. Junayed Siddique, Mohammad Aynul Islam, Fernaz Narin Nur, Nazmun Nessa Moon, Mohd. Saifuzzaman. "BREATHE SAFE: A Smart Garbage Collection System for Dhaka City", 2018 10th International Conference on Electrical and Computer Engineering (ICECE), 2018 Publication	2%
3	Submitted to Universiti Putra Malaysia Student Paper	1%
4	Submitted to International School of Management and Technology Student Paper	1%
5	WWW.asee.org Internet Source	1%
6	dspace.library.daffodilvarsity.edu.bd:8080	1 %

Internet Source